


MEN'S HOCKEY EAST

2014-15 | MEDIA GUIDE

UMASS LOWELL RIVER HAWKS BACK-TO-BACK TOURNAMENT CHAMPIONS



HOST OF THE 2015 MEN'S FROZEN FOUR






TABLE OF CONTENTS

IADLE OF CONTE	113
LEAGUE This is Hockey East League Directory D-I NCAA Hockey Conference Directory Media and Information Services TV Schedules / Concannon Media Award Commissioner Joe Bertagna Staff and Officials League History in Headlines The History of the Lamoriello Trophy	2 3 4 5 6 7 8 10 12
Teams Boston College Boston University University of Connecticut University of Maine University of Massachusetts UMass Lowell Merrimack College University of New Hampshire Northeastern University University of Notre Dame Providence College University of Vermont	13 14 16 18 20 22 24 26 28 30 32 34 36
SEASONS Regular Season Quick Reference Tournament Quick Reference All-Time Tournament Results Season Snapshots 2013-14 Season	40 41 42 44-72 73-76
Awards Warrior Player of the Year Pro Ambitions Rookie of the Year Sportsmanship Awards Other Individual Awards Scoring / Goaltending Champions Hockey East All-Stars Caoching Awards All-Academic Teams Hobey Baker Award Humanitarian Award AHCA / CCM All-Americans	77 78 79 80 81 82 83 84 86 88 89 90
NCAA TOURNAMENT	91-104
ALUMNI	105-114

RECORD BOOK

2014-15 COMPOSITE SCHEDULE

GAME DAY DIRECTORY

SID Office Phone N	<u>lumbers</u>
Boston College	(617) 552-2094
Boston University	(617) 353-2872
Connecticut	(860) 486-9109
Maine	(207) 581-3646
Massachusetts	(413) 577-0053
UMass Lowell	(978) 934-3771
Merrimack	(978) 837-3472
New Hampshire	(603) 862-3835
Northeastern	(617) 373-5715
Notre Dame	(574) 631-7519
Providence	(401) 865-2201
Vermont	(802) 656-1109

THE HOCKEY EAST ASSOCIATION

591 North Ave #2, Wakefield, MA 01880 Phone: (781) 245-2122

Fax: (781) 245-2492

HockeyEastOnline.com

Commissioner	Joe Bertagna
Associate Commissioner	Kathy Wynters
Director of Communications	Brian Smith
Supervisor of Officials	Dan Schachte
Chief Observer	Dick DeCaprio
Observer	Chuck Napoli
Web Site Coordinator	Dan Parkhurst
Graduate Interns	Keagan Gallagher
	Andrew Veneziano

THE 2014-15 HOCKEY EAST MEDIA GUIDE

produced by the Hockey East Association

Writing, design and layout:

Brian Smith, Noah Smith and Pete Souris

Contributors:

Chris Aliano, Steve Babineau, Joe Bertagna, Mike Brown, Dan Colleran, Alex Comeau, Tim Connor, Josh Gibney, Matt Houde, Alastair Ingram, Jillian Jakuba, Tom Kendall, Brian Kelley, Mark Majewski, Dan Parkhurst, Bill Peterson, Laura Reed, Bobby Smith Mike Silverwood, Jana Spaulding, Gil Talbot, Melissa Wade, the National Hockey League and member institutions

115-125

126

THIS IS HOCKEY EAST

Consistently labelled the strongest Division-I college hockey conference from top to bottom, the Hockey East Association is now entering its 31st season on the ice.

Hockey East has continued a steady rise to prominence since its founding charter on July 11, 1983, when the possibility of an apparent lvy League departure threatened the ECAC. In response, the athletics directors from Boston College, Boston University, New Hampshire, Northeastern and Providence unveiled a new Division I men's ice hockey conference. Together, Bill Flynn of Boston College, John Simpson of Boston University, Andy Mooradian of New

Hampshire, Joe Zabilski of Northeastern and Lou Lamoriello of Providence launched Hockey East. Lamoriello assumed the role of the league's first commissioner.

Later that summer, the Board of Directors added the University of Maine and the University of Lowell (now UMass Lowell.) Official conference competition of the seven-team league began with the 1984-85 season, and expansion brought the league to nine teams with the additions of Merrimack College (1989) and the University of Massachusetts (1993). The entry of the University of Vermont for the 2005-06 season brought the conference membership to 10 teams, and the University of Notre Dame was accepted as the league's

11th member on October 5, 2011. The Fighting Irish started Hockey East play last season, finishing with an even 9-9-2 league record, but shook the establishment by ousting regular season champ BC in the Hockey East quarterfinals. The conference rounded out its membership to an even 12 with the adding of the University of Connecticut in June of 2012.

Since its inception, Hockey East has set new competitive standards for college hockey success, annually compiling an impressive collective winning percentage against non-conference opponents, including a record .705 during the 2002-03 season and a .669 win percentage during the 25th anniversary season of 2008-09. Over the last 20 years, Hockey East has cemented itself as the nation's elite college hockey league, having earned 30 of the 78 berths in the NCAA Frozen Four and boasting eight NCAA title winners: the University of Maine in 1993 and 1999, Boston University in 1995 and 2009, and Boston College in 2001, 2008, 2010 and 2012. BC's recent run has helped Hockey East claim four of the last seven national titles.

In its most impressive NCAA postseason showing.

Hockey East was home to three of the four Frozen Four participants in 1999, as Maine triumphed over UNH 3-2 in overtime in an All-Hockey East final, the second time in five seasons that had occurred. Hockey East sent five teams to the NCAA Tournament in 2014, marking 10 times in the last 11 seasons that three or more Hockey East teams have qualified.

Hockey East has proven to be an equally strong presence off the ice and in the classroom. League athletes continue to demonstrate their commitment to overall excellence, as the Hockey East All-Academic Team honored a league-record

109 student-athletes for outstanding academic achievement during the 2013-2014 academic year, 11 of whom achieved elite Distinguished Scholar status for qualifying for the All-Academic team in each of four seasons played.

Hockey East athletes also make a positive impact on many community service programs across the region, volunteering with youth hockey associations and community service organizations. Six Hockey East athletes have received the prestigious Hockey Humanitarian Award (three from from the men's league and three from the women's,) while nine others have been finalists for the award. Boston College's Brooks Dyroff won the 2011 Hockey Humanitarian Award for his work with his not-for-profit organization called CEO 4 Teens.

However, it is the quality of its individual players as leading athletes that most sets Hockey East apart from the rest. Eight Hockey East players have won the Hobey Baker Award as the top player in college hockey, most recently Boston College's Johnny Gaudreau just last season. Dozens more have been named as finalists. Many of those and hundreds of other Hockey East players have moved on to play in the NHL. A total of 578 Hockey East student-athletes have been selected in the NHL Entry Draft in the 31-year history of the league, and more than 40 Hockey East alums were regulars on NHL rosters in 2013-2014, including 2012 Conn Smythe trophy winner Jonathan Quick, who once again backstopped his LA Kings team to a Stanley Cup championship in 2014.

The reach of Hockey East continues to grow as new state-of-the-art facilities are constructed, increasing capacities and amenities for college hockey fans. In turn, fans have responded with over one million spectators coming out to watch Hockey East teams during the 2013-14 season for the ninth consecutive year. #

2014-15 COACHES POLL					
Rk.	Team	Pts			
1.	Providence (7)	127			
2.	Boston College (3)	120			
3.	Notre Dame	94			
4.	Northeastern (1)	90			
5.	New Hampshire	86			
6.	Boston University	83			
7.	UMass Lowell (1)	79			
8.	Vermont	75			
9.	Maine	74			
10.	Merrimack	37			
11.	Massachusetts	33			
12.	Connecticut	26			
first-place votes in parentheses					

BOSTON COLLEGE

CONTE FORUM • Chestnut Hill. Massachusetts Athletics Director - Brad Bates (617) 552-4680 Head Coach - Jerry York (617) 552-3028 Media Relations - Mark Majewski majewsma@bc.edu

BCEagles.com

UNIVERSITY of CONNECTICUT

XL CENTER (Hartford, Conn.) • Storrs, Connecticut Athletics Director - Warde Manuel (860) 486-2725 Head Coach - Mike Cavanaugh (860) 486-2946 Media Relations - Bill Peterson (860) 486-9109 william.peterson@uconn.edu

UConnHuskies.com

UNIVERSITY of MASSACHUSETTS MULLINS CENTER • Amherst, Massachusetts

Athletics Director - John McCutcheon (413) 545-4086 Head Coach - John Micheletto (413) 545-5175 Media Relations - Jillian Jakuba (413) 577-0053 ijakuba@admin.umass.edu

UMassAthletics.com

MERRIMACK COLLEGE

VOLPE CENTER • North Andover, Massachusetts Athletics Director - Jeremy Gibson (978) 837-5306 Head Coach - Mark Dennehy (978) 837-5341 Media Relations - Chris Aliano (978) 837chris.aliano@merrimack.edu

MerrimackAthletics.com

NORTHEASTERN UNIVERSITY

MATTHEWS ARENA • Boston, Massachusetts Athletics Director - Peter Roby (617) 373-2672 **Head Coach** - Jim Madigan (617) 373-3376 Media Relations - Matt Houde (617) 373-5715 m.houde@neu.edu

GoNU.com

PROVIDENCE COLLEGE

Schneider Arena • Providence, Rhode Island Athletics Director - Robert Driscoll, Jr. (401) 865-2265 Head Coach - Nate Leaman (401) 865-2168 Media Relations - Dan Colleran (401) 865-2201 dcollera@providence.edu

Friars.com

BOSTON UNIVERSITY

AGGANIS ARENA • Boston, Massachusetts Interim Athletics Director - Drew Marrochello (617) 353-1905 Head Coach - David Quinn (617) 353-4639 Media Relations - Brian Kelley (617) 353-2872 bkelley@bu.edu

GoTerriers.com

UNIVERSITY of MAINE

ALFOND ARENA • Orono, Maine Athletics Director - Karlton Creech (207) 581-1052 Head Coach - Dennis "Red" Gendron (207) 581-1106 Media Relations - Laura Reed (207) 581-3646 laura.reed@umit.maine.edu

GoBlackBears.com

UMASS LOWELL
TSONGAS CENTER • Lowell, Massachusetts Athletics Director - Dana Skinner (978) 934-2310 Head Coach - Norm Bazin (978) 934-2339 Media Relations - Jana Spaulding (978) 934-2306 iana spaulding@uml.edu

GoRiverHawks.com

UNIVERSITY of NEW HAMPSHIRE

WHITTEMORE CENTER • Durham, New Hampshire Athletics Director - Marty Scarano (603) 862-2013 Head Coach - Dick Úmile (603) 862-1161 Media Relations - Alex Comeau (603) 862-3835 alex.comeau@unh.edu

UNHWildcats.com

UNIVERSITY of NOTRE DAME

COMPTON FAMILY ICE ARENA • Notre Dame, Indiana Athletics Director - Jack Swarbrick (574) 631-6107 Head Coach - Jeff Jackson (574) 631-3630 Media Relations - Tim Connor (574) 631-7519 timothy.d.connor.21@nd.edu

UND.com

UNIVERSITY of VERMONT

GUTTERSON FIELDHOUSE • Burlington, Vermont Athletics Director - Bob Corran (802) 656-5042 Head Coach - Kevin Sneddon (802) 656-1414 Media Relations - Alastair Ingram (802) 656-1110 alastair.ingram@uvm.edu

UVMAthletics.com

National Collegiate Athletic Association (NCAA)

Assoc. Director of Championships: Kristin Fasbender

Media Relations: Mark Bedics

Officiating: Frank Cole

Address: 1802 Alonzo Watford Sr. Dr.

Indianapolis, IN 46202

Phone: 317-917-6222 Email: mbedics@ncaa.org

Website: ncaa.com/sports/m-hockey



Atlantic Hockey Association (AHA)

Commissioner: Bob DeGregorio Media Relations: Dave Rourke Officiating: Gene Binda Address: 7 Parkridge Rd.

Haverhill, MA 01835

Phone: (978) 373-9640

Email: drourke@atlantichockeyonline.com

Website: atlantichockeyonline.com



Commissioner: Jim Delany

Associate Commissioner: Jennifer Heppel

Media Relations: Adam Augustine Officiating: Steve Piotrowski

Address: 5440 Park Place Rosemont, IL 60018

Phone: (518) 487-2288

Email: ekrajewski@ecachockey.com Website: bigten.org/sports/m-hockey



atlantic

hockey

MEMBERS

American Int'l

Air Force

Army

Bentley

Canisius

MEMBERS Michigan Michigan State Minnesota Ohio State Penn State Wisconsin

ECAC Hockey League (ECACHL)

Commissioner: Steve Hagwell Media Relations: Ed Krajewski Officiating: Paul Stewart

Address: 51 South Pearl St. Albany, NY 12207

Phone: (518) 487-2288

Email: ekrajewski@ecachockey.com **Website:** ecachockeyleague.com



MEMBERS

Brown Clarkson Colgate Cornell Dartmouth Harvard

Princeton Quinnipiac Rensselaer St. Lawrence Union Yale

D-I CONFERENCE DIRECTORY

Holy Cross

Mercyhurst

Robert Morris

Sacred Heart

Niagara

RIT

National Collegiate Hockey Conference (NCHC)

Commissioner: Josh Fenton Media Relations: Michael Weisman

Officiating: Don Adam **Operations:** Joe Novak

Address: 1631 Mesa Ave., Suite C

Colorado Springs, CO 80906

Phone: (847) 696-1010 Email: aaugustine@bigten.org Website: nchchockey.com



MEMBERS

Colorado College Denver Miami Minnesota Duluth Nebraska-Omaha North Dakota St. Cloud State Western Michigan

Western Collegiate Hockey Association (WCHA)

Commissioner: Bruce McLeod Media Relations: Doug Spencer Officiating: Greg Shepherd **Assoc. Commissioner:** Sara Martin

Asst.Commissioner of Operations: Carol LaBelle-Ehrhardt

Address: 559 D'Onofrio Dr., Ste. 103

Madison, WI 53719-2096

Phone: (608) 829-0100 Email: dspencer@mailbag.com

Website: wcha.com



MEMBERS

Alabama-Hunstville Alaska Alaska-Anchorage Bemidji State Bowling Green Ferris State Lake Superior State Michigan Tech Minnesota State Northern Michigan

HOCKEY EAST MEDIA INFORMATION SERVICES

All media inquiries pertaining to league matters or the championship tournament can be directed to:

Brian Smith

Director of Communications Office: (781) 245-2122 Cell: (339) 227-2988

bsmith@HockeyEastOnline.com

For up-to-date information, including league news, standings, statistics and more, check out the official league website: HockeyEastOnline.com

Player and team statistics are updated following every game, usually within 30 minutes of the games completion.

Press releases are sent to selected media every Monday and Thursday afternoons during the season and are also available online for both media and public use. Any member of the media may be added to our direct distribution list upon request. Contact information should be sent to the Director of Communications.

PRIMARY MEDIA OUTLETS

PRINT Attleboro Sun Bangor Daily News Barre Times Argus **Boston Globe Boston Herald Brockton Enterprise Burlington Free Press** Concord Monitor Daily Hampshire Gazette Daily Times-Chronicle Foster's Daily Democrat Greenfield Recorder Hartford Courant Haverhill Gazette Hockey Digest Hockey Magazine East The Hockey News Hockey USA Hockey's Future Keene Sentinel Kent County Daily News Lansing State Journal Lawrence Eagle-Tribune Let's Play Hockey Lewiston Sun Journal Lowell Sun Lynn Daily Item Manchester Union Leader Metro West Daily News Middlesex News Morning_Sentinel Nashua Telegraph Neponset Valley Daily News New England Hockey Journal New York Times News Tribune and Herald North Andover Citizen Patriot Ledger Pawtucket Evening Times Portland Press Herald Portsmouth Herald Providence Journal The Recorder The Republican Rutland Herald Salem Evening News Sentinel & Enterprise Springfield Republican The Sporting News Sports Illustrated **USA Today** USCHO Magazine

Warwick Beacon Westerly Sun Woonsocket Call

FLAGSHIP RADIO (Live game broadcasts)

WWBZ-FM 98.5 - Boston, Mass. (BC) WWZN-AM 1510 - Boston, Mass. (BU) xxx – Storrs, Conn. (UConn) WVOM-FM 103.9 – Bangor, Maine (Maine) WHMP-FM 96.9 – Amherst, Mass. (UMass) WGHM-AM 900 – Nashua, N.H. (UML) WGIR-AM 610 - Manchester, N.H. (UNH) WRBB-FM 104.9 – Boston, Mass. (NU) WHFB-FM 99.9 – Mishawaka, Ind. (UND) WOON-AM 1240 – Woonsocket, R.I. (PC) WVMT-AM 620 – Burlington, Vt. (UVM)

Other live game broadcasts for Maine WVQM-FM 101.3 – Augusta, Maine WSYY-AM 1240 – Millinocket, Maine WLOB-AM 1310 - Portland, Maine WJJB-FM 96.3 - Portland, Maine WRED-AM 1440 – Portland, Maine WRKD-AM 1450 - Rockland, Maine

Other live game broadcasts for UNH WZEI-FM 101.5 - Concord/Meredith, N.H.

WPKX-AM 930 – Dover/Portsmouth/Rochester, N.H. WQSO-FM 96.7 - Dover/Portsmouth/Rochester, N.H. WEEY-FM 93.5 - Keene, N.H. WTSL-FM 94.3/94.5/AM 1400 -Lebanon/Claremont/Hanover, N.H. WSMN-AM 1590 - Nashua, N.H. WASR-AM 1420 - Wolfeboro, N.H.

Other live game broadcasts WHMP-AM 1440 – Northampton, Mass. (UMass) WHMQ-AM 1240 - Greenfield, Mass. (UMass) WSMN-AM 1590 - Nashua, N.H. (UML) WGAM-AM 1250 - Manchester, N.H. (UML) WCAP-AM 980 – Lowell, Mass. (UML) WRCA-AM 1330 - Boston, Mass. (NU road only)

TELEVISION (Live game broadcasts)

Cox Sports (Providence, R.I.) NBC Sports Network (NBCSN) New England Sports Network (NESN) WBIN - Derry, N.H WPFO-TV 23 (FOX) - Portland, Maine

TELEVISION (General coverage)

Comcast Sports Net (CSNNE) New England Cable News (NECN) WCVB-TV 5 (ABC) – Boston, Mass. WHDH-TV 7 (NBC) – Boston, Mass. WBZ-TV 4 (CBS) – Boston, Mass. WFXT-TV 25 (FOX) – Boston, Mass. WLVI-TV 56 (WB) – Boston, Mass. WGGB-TV 40 (ABC) - Springfield, Mass. WSHM-TV 3 - Springfield, Mass. WSHM-TV 3 - Springfield, Mass. WWLP-TV 22 (NBC) - Springfield, Mass. WVII-TV 7 (ABC) - Bangor, Maine WLBZ-TV 2 (NBC) - Bangor, Maine WMTW-TV 8 (ABC) - Portland, Maine WCSH-TV 6 (NBC) - Portland, Maine WGME-TV 13 (CBS) – Portland, Maine WJAR-TV 10 (NBC) – Providence, R.I. WLNE-TV 6 (ABC) - Providence, R.I. WPRI-TV 12 (CBS) - Providence, R.I. WPTZ-TV 5 (NBC) – Burlington, Vt. WFFF-TV 44 (FOX) – Burlington, Vt.

collegehockeynews.com hockeybuzz.com hockeyjournal.com hockeysfuture.com insidecollegehockey.com insidehockey.com nhl.com uscho.com

CAMPUS MEDIA

CAMPUS	PRINT	ONLINE	RADIO
Boston College	The Heights	bcheights.com	WZBC-FM 90.3
Boston University	Daily Free Press	dailyfreepress.com	WTBU-FM 89.3
Connecticut	The Daily Campus	dailycampus.com	WHUS-FM 91.7
Maine	Maine Campus	mainecampus.com	WMEB-FM 91.9
Massachusetts	Daily Collegian	dailycollegian.com	WMUA-FM 91.9
UMass Lowell	The Connector	uml.edu/connector	WUML-FM 91.5
Merrimack	Merrimack Beacon	merrimackbeacon.com	-
New Hampshire	The New Hampshire	tnhonline.com	WUNH-FM 91.3
Northeastern	Huntington News	huntington-news.com	WRBB-FM 104.9
Notre Dame	The Observer	ndsmcobserver.com	WVFI-FM
Providence	The Cowl	thecowl.com	WDOM-FM
Vermont	Vermont Cynic	vermontcynic.com	WRUV-FM 90.1

TELEVISION COVERAGE





NESN Telecast Schedule

Date	Game	Time
Fri., Oct. 10	Boston College at UMass Lowell	7 p.m.
Friday., Oct. 24	Michigan at UMass Lowell	7 p.m.
Tues., Nov. 25	Masschusetts at Vermont	7 p.m.
Sat., Jan. 10	Northeastern at Boston College	4 p.m.
Fri., Jan. 16	Boston College at Boston Univers	ity 7 p.m.
Wed., Jan. 21	Merrimack at Boston College	7 p.m.
Fri., Jan. 23	Providence at UMass Lowell	7 p.m.
Fri., Feb. 6	Notre Dame at Maine	7 p.m.
Fri., Feb. 13	New Hampshire at Boston Univers	sity 7 p.m.
Sat., Feb. 21	UConn at New Hampshire	7 p.m.
Sat., Feb. 28	Flex Game*	8 p.m.
Sat., March 7	Men's First Round, Game 2	4 p.m.
Sun., March 8	Women's HEA Championship+	1 p.m.
	Men's First Round, Game 3	4:30 p.m.
Sat., March 14	Men's Quarterfinal Game 2	4 p.m.
Sun., March 15	Men's Quarterfinal Game 3	4:30 p.m.
Fri., March 20	Men's Semifinal #1	5 p.m.
	Men's Semifinal #2	8 p.m.
Sat., March 21	Men's HEA Championship+	7 p.m.

^{*} Flex game will be announced two weeks prior to telecast date

NBCSN Telecast Schedule

Date	Game	Time
Fri., Oct. 10	RPI at Notre Dame	7:30 p.m.
Sun., Oct. 12	Minnesota at Notre Dame	3:30 p.m.
Fri., Oct. 17	Lake Superior State at Notre Dame	7:30 p.m.
Sat., Oct. 18	Lake Superior State at Notre Dame	6 p.m.
		_ `
		_ '
	,	
		• •
,		
, ,		
		_ '
		_ '
	·	
	•	
	•	
'		
i ii., iviaicii 20		
Sat., March 21	Men's HEA Championship	o p.iii. 7 p.m.
Fri., Oct. 24 Sat., Oct. 25 Fri., Oct. 31 Fri., Nov. 7 Sat., Nov. 1 Thurs., Nov. 20 Fri., Nov. 21 Fri., Nov. 28 Sat., Nov. 29 Fri., Dec. 5 Sat., Dec. 6 Sat., Jan. 3 Fri., Jan. 9 Sat., Jan. 10 Fri., Jan. 16 Sat., Jan. 17 Fri., Jan. 30 Sat., Jan. 31 Fri., Feb. 13 Sat., Feb. 14 Fri., Feb. 27 Sat., Feb. 28 Fri., March 20	Niagara at Notre Dame Niagara at Notre Dame Vermont at Notre Dame Boston University at Boston College Vermont at Notre Dame UMass Lowell at Notre Dame UMass Lowell at Notre Dame UMass Lowell at Notre Dame Union at Notre Dame Shillelagh Tournament Boston College at New Hampshire Maine at UMass Lowell Union at Boston University Dartmouth at New Hampshire Western Michigan at Notre Dame Connecticut at Notre Dame Massachusetts at New Hampshire New Hampshire at Notre Dame New Hampshire at Notre Dame Providence at Notre Dame Providence at Notre Dame Boston College at Notre Dame Boston College at Notre Dame Boston College at Notre Dame Men's Semifinal #1 Men's Semifinal #2	7:30 p.m. 7 p.m. 8 p.m. 8 p.m. 7 p.m. 7 p.m. 7:30 p.m. 7:30 p.m. 7:30 p.m. 7:30 p.m. 7:30 p.m. 7:30 p.m. 6 p.m. 7:30 p.m. 6:30 p.m. 7:30 p.m. 6:30 p.m. 7:30 p.m. 6:30 p.m. 7:30 p.m. 6:30 p.m. 7:30 p.m. 8 p.m. 7:30 p.m. 8 p.m. 7:30 p.m.

THE JOE CONCANNON HOCKEY EAST MEDIA AWARD



Pete Webster of the University of New Hampshire Wildcats Sports Radio Network has been named the recipient of the 2014 Joe Concannon Hockey East Media Award. The prestigious honor, named in memory of long-time Boston Globe sportswriter Joe Concannon in 2001, is bestowed annually upon a member of the media who has demonstrated a superior body of work in covering and promoting the Hockey East Association over an extended period of time.

Webster is entering his 21st season as the color analyst for Wildcats Sports Radio Network in 2014-15 and has been involved with the New Hampshire men's ice hockey program decades. Webster began broadcasting UNH hockey games during the 1992-93 season alongside Dick Osborne before becoming the full-time color analyst in January of the 1993-94 season. Webster has been on the call for two men's national championship games as well as the 1999 NCAA Frozen Four in Anaheim, California and 2003 NCAA Frozen Four in Buffalo, New York. Webster was also behind the mic during New Hampshire's 2009 NCAA Regional come-from-behind win over North Dakota and the 1998 NCAA Regional Final victory over Boston University that propelled the Wildcats to their first Frozen Four since 1979.

Webster has also spent time volunteering in New Hampshire's athletic communications department, assisting with media relations duties.

When he is not broadcasting for UNH, Webster spends days as a middle school educator at York (ME) Middle School and coaching various youth and public school sports, including over 20 seasons as the varsity tennis coach at York High School.

HOCKEY EAST MEDIA AWARD WINNERS

Larry Mahoney, Bangor Daily News 1993 Bob Whitelaw, New England Sports Network 1994 Bob Monahan, Boston Globe 1995 John Connolly, Boston Herald 1996 Charles Scoggins, Lowell Sun

1997 Bob Norton, New England Sports Network 1998 Joe Concannon, Boston Globe

Dick Osborne, UNH Sports Network 1999 2000 Bill Doherty, Huskies Radio

2001 Dave Hendrickson, U.S. College Hockey Online 2002 Roger Brown, Portsmouth Herald

2003 Bernie Corbett, Giant Sports Associates

2004 Rob Rudnick. Huskies Radio

2005 Eric Frede, NESN/CodRock Media 2006 Dan Hannigan, WZON/CodRock Media

2007 Allen Lessels, New Hampshire Union Leader Mike Logan, Providence College Radio

2008 2009 Bob Ellis, UMass-Lowell Radio

2010 Brock Hines, UMass Sports Network 2011 Mike Machnik, Merrimack Radio, USCHO & CHN

Jim Connelly, U.S. College Hockey Online 2012 Dan Parkhurst, UNH Radio/TV & Merrimack Radio 2013

Pete Webster, Wildcat Sports Radio Network 2014

6

⁺ Game will be broadcast on NESN Plus

COMMISSIONER JOE BERTAGNA



Hockey East Commissioner Joe Bertagna is in his 33rd year as a college hockey administrator. This season marks his 18th year with Hockey East, after serving in a similar capacity with the Eastern College Athletic Conference (ECAC) for 15 years. He is

the longest serving commissioner in Hockey East history. In June of 2012, Hockey East directors extended Bertagna's contract through the 2014-15 season as a direct response to a number of triumphs for the conference, including three new television contracts, multiple sold-out events at Fenway Park, and the addition

of the University of Notre Dame and the University of Connecticut.

Bertagna has carved out a unique career in the sport he first played as a freshman goaltender at Harvard University in 1969. After spending 15 years as the primary ice hockey administrator the ECAC, Bertagna became Hockey East's fourth commissioner on July 1, 1997. A native of Arlington, Massachusetts, Bertagna began working at the ECAC in 1982, when he was named Tournament Director. He was later named Executive Director of Ice Hockey before he was appointed Ice Hockey Commissioner in 1991.

Bertagna made his mark immediately at Hockey East, engineering a multi-year television deal (SportsChannel New England) in his first month on the job. Shortly thereafter, league tournament atten-

dance rocketed upward, leading to the event's first-ever sellout in 2000. Bertagna was also instrumental in bringing about the formation of the Women's Hockey East Association, just as he initiated league play for both Division I and Division III women's programs while with the ECAC. In 2013, the directors recognized his contributions to the women's game by dubbing the Women's Hockey East championship trophy the Bertagna Trophy.

Hockey East has enjoyed unparalleled success on the ice during Bertagna's tenure, winning six men's national championships, including four of the last seven, and regularly enjoying post-season accolades for many of its studentathletes. Six of the last 12 players recognized as "Hobey Hat Trick" honorees have come from Hockey East schools, including last year's winner, Boston College's Johnny Gaudreau.

Media coverage has soared under Bertagna's direction, as evidenced by the signing of two national contracts in 2011, a renewal with CBS Sports Network and a first-ever deal with NBC with the New England Sports Network (NESN) provides unprecedented local coverage.

In January of 2010, Bertagna and his staff administered the first outdoor college hockey game in the east when Boston's fabled Fenway Park played host to a Hockey East doubleheader. The event, which sold out on the first day of public sale in September 2009, was an unprecedented success for the conference, both financially and in terms of exposure. In January 2012, Bertagna negotiated another contract with the Red Sox, creating a doubleheader for January 2012 featuring the league's four Division I state universities: Maine, Massachusetts, New Hampshire and Vermont. As in 2010, the event sold out, leading to the addition of third contest, BC vs. Northeastern. For the 2014 iteration, Bertagna negotiated for the inclusion of eight of Hockey East's 11 men's



Bertagna speaks at the Frozen Fenway Press conference on August 26, 2011

teams, including newcomer Notre Dame. The two doubleheaders attracted more than 57,000 fans to Fenway Park.

Nationally, Bertagna has been the Executive Director of the American Hockey Coaches Association since 1991, the only person to serve in that capacity. In this role, he has overseen the growth of AHCA membership from fewer than 300 members in 1992 to more than 1,400 members today. He has served two separate stints on the NCAA Ice Hockey Rules Committee, chairing the committee is first time through and currently back as a committee member this year. He also serves on the Board of Directors of both USA Hockey and the Hockey Humanitarian Award Foundation.

Perhaps his biggest contributions on the national stage have come in his continuing role with the Hockey Commissioners Association (HCA). The commissioners of the six NCAA Division I men's ice hockey conferences have launched a number of

Sports Network. Further, a four-year contract initiatives that have helped grow the game at the national and international levels. In recent years, Bertagna was instrumental in securing funds for the formation of College Hockey, Inc., the marketing arm of the HCA.

> Beyond his college hockey accomplishments, Bertagna has forged an international reputation as a student and coach of goaltending. No one in North America is respected more for his contributions to the study of the position. Last year, he celebrated his 40th year as a goalie coach, having operated his own clinics for thousands of goalies of all ages throughout New England since 1973. He continues to speak on the subject for USA Hockey throughout the United States. Through his camps, lectures, print materials and DVDs, he has influenced the teaching of young goaltenders more than any other goaltending coach in the

United States. His seventh DVD, "Goaltending Today: Traditional Values through New Techniques," was released by Championship Productions of Ames, Iowa, in 2011.

As a player, Bertagna began at Arlington (Mass.) High School, before going on to Harvard University. During his development up, he played for and learned from three Hall of Fame coaches: Ed Burns at Arlington, and Ralph "Cooney" Weiland and Bill Cleary at Harvard. A two-year starter at Harvard (1971-72 and 1972-73), Bertagna led the lvy League with a 2.45 GAA in 1972. After Harvard, he played professionally for the Milwaukee Admirals and in Cortina, Italy. He helped lead

his S.G. Cortina d'Ampezzo squad to the 1975 Italian Championship.

He began his professional coaching career in 1985 with the Boston Bruins, remaining with the club as the goaltender coach until 1991 and rejoining the team for the 1994-95 season. He also part of the coaching staffs of the U.S. Men's National Team at the 1991 Canada Cup, the U.S. Olympic Men's Ice Hockey Team at the 1994 Winter Olympics, and with the Milwaukee Admirals from 1994-96.

Bertagna enjoyed a brief college coaching career at Harvard University in the late 1970s, serving as Men's Junior Varsity Coach in 1976-77 and launching Harvard's women's ice hockey program in 1977-78. He served as head coach of Harvard Women's Hockey for two seasons.

Bertagna and his wife Kathy, a two-sport athlete at Bates College, reside in Gloucester with their three children, Bobby (18), Joey (16) and Grace (13).

KATHY WYNTERS • ASSOCIATE COMISSIONER

Kathy Wynters is entering her 9th season as Associate Commissioner, 20th year overall with the conference. As Joe Bertagna's chief assistant, her primary responsibilities include the day-to-day operations of both the men's and women's leagues, along with the administration of the two championship tournaments, special events (like Frozen Fenway and the Frozen Four) and the licensing and sponsorship programs. Prior to her promotion, Wynters served Hockey East as Director of Marketing and Special Events from 2002-06.

Wynters was the driving force behind the creation of both "Skating Strides Against Breast Cancer" and the Hockey East Kids' Club. After eight seasons, the Skating Strides program has raised nearly \$500,000 for breast cancer awareness and research, while at the same time increased attendance at women's hockey games and gave the student-athletes the opportunity to give back to the communities in which they study and play hockey.

A native of Quincy, MA, the former Kathy Walsh earned a B.S. degree in marketing from Providence College in 1982. She began her career while an undergraduate, as a three-year intern with the men's hockey team. Following graduation, she served the Friars in two capacities; first as Assistant Sports Information Director (primary men's hockey contact) and then as Assistant Athletic Director, Athletic Marketing. While at PC, and before Hockey East had a full-time staff, Wynters worked with former PC athletic director, and then Commissioner, Lou Lamoriello on the launch of the conference in 1983, and then coordinated the first three Hockey East championship tournaments (1985-87). She also served as Tournament Director for the 1986 NCAA Men's Frozen Four at the Providence Civic Center, co-hosted by Brown and Providence College.

In 1988, Wynters left her position at PC and moved over to Hockey East on a full-time basis, where she served Hockey East as Assistant Commissioner during the late 80's and early 90's, before going on to work for the New Jersey Devils in the NHL, spending three years as a Marketing Director, coordinating licensing and souvenir merchandising. Among her earlier accomplishments at Hockey East, Wynters worked with Joe Bertagna in coordinating the first and only "Hockeyfest" events, combining the ECAC and Hockey East championships into single weekend events from 1989-91.

Kathy and her husband Chuck (a retired on-ice official for Hockey East), reside in Waltham, MA. They are the parents of two: daughter Annie (22), a high school history/special education teacher, and son C.J. (21), a senior, Athletic Training/Sports Medicine major, at Bridgewater State University.

BRIAN SMITH DIRECTOR OF COMMUNICATIONS



Brian Smith is entering his first season as Director of Communications with the Hockey East Association. He will be responsible for handling all public and media relations efforts from the league office.

Prior to joining the conference in July 2014, Smith

spent two years with USA Hockey as the Brian Fishman Intern. Dividing his time with USA Hockey between the national office in Colorado Springs, Colorado, and the National Team Development Program in Ann Arbor, Michigan, Smith traveled extensively while assisting at numerous international tournaments with the U.S. National Teams. While with the NTDP, Smith served as the main media contact and managed both the U.S. National Under-18 and Under-17 Teams. Additionally, Smith played an integral role in the execution of the 2012 and 2013 U.S. Hockey Hall of Fame Induction Ceremonies.

Smith has also spent time working with the Boston Bruins and New England Revolution in various roles.

A former high school hockey player at Woburn Memorial High School, Smith is a 2012 graduate of Boston College where he earned four varsity letters while competing as a member of the men's track and field team within the Atlantic Coast Conference.

Smith resides in Brighton, Massachusetts.

DAN PARKHURST WEB SITE COORDINATOR



Parkhurst enters his 15th year of affiliation with Hockey East as the league's web site designer and coordinator.

Dan assists in the league's public relations efforts with multimedia solutions and day-to-day online efforts, including

an increased video presence starting with the 2009-10 season.

In November of 1997, Parkhurst helped bring Hockey East into the digital age with the launching of HockeyEastOnline.com, the official web site of Hockey East. Since then, he has constantly sought to improve the site through innovations and multiple re-designs.

He is a familiar radio and TV voice for the UNH men's hockey team, and also does occasional play-by-play work for the NBC and ESPN family of networks.

Parkhurst is a 1993 graduate of UNH, where he served as the Wildcats' team manager. He now resides in Conway, New Hampshire, with his wife Lynn. They have two children, Jonny (21) and Riley (15), an aspiring local musician.

KEAGAN GALLAGHER GRADUATE INTERN



Keagan Gallahger joins Hockey East for the 2014-15 season as the first women's league-focused graduate intern.

Previously, she served as an intern in the University of Vermont athletic department where she worked closely with the

Assistant Athletic Director of Marketing, Promotions, and Special Events. During her time with the Catamounts, Gallagher assisted with game day operations tasks, promotions, marketing, and assisting with the planning and execution of several special events, including the men's ice hockey 50th anniversary celebration. She also assisted with Skating Strides and the men's Hockey East Championship at the TD Garden.

A 2014 graduate of the University of Vermont, Gallagher was a four-year varsity letter winner with the women's lacrosse program. She graduated with a bachelors degree in public communications.

Gallagher resides in Reading, Massachusetts where she was a former, field hockey, ice hockey and lacrosse player at Reading Memorial High School.

Andrew Veneziano Graduate Intern



Andrew Veneziano joins Hockey East in 2014-15 as a graduate intern focusing primarily within the men's league.

A native of Medford, Massachusetts, Veneziano is a 2014 Boston College graduate, where he concentrated in Marketing and

Leadership/Management in the Carroll School of Management. Veneziano was a goaltender on the club hockey team while at BC and served as Co-President of the Marketing Academy. Additonally, he worked within the Eagles athletic department, assisting with external operations during all four of his under graduate years. There, he served as the men's hockey coordinator within external operations during his Junior and Senior years.

Prior to studying at Boston College, Andrew attended St. John's Preparatory School in Danvers, Massachusetts. A former member of the varsity hockey team, he now looks forward to serving his first season as the freshman hockey team goalie coach at St. John's.

OFFICIATING

DAN SCHACHTE - COORDINATOR OF OFFICIALS

In his third season with Hockey East, Dan Schachte handles all the day-to-day operations of the league's officiating program. Schachte finished a 30-year career as an National Hockey League linesman in 2011-12. He worked 2,009 regular-season games in the NHL dating back to 1982, which ranks fifth all-time and first all-time among American-born NHL officials. He also worked 221 Stanley Cup playoff games, which ranks eighth all-time among NHL linesman. He worked five Stanley Cup Finals ('97, '98, '00, '01, '02) and worked Game 7 of the 2001 Stanley Cup Finals. He was one of a select group chosen as linesmen for the 2002 Winter Olympics in Salt Lake City, completing his duties with the Bronze Medal Game.

Schachte also served on the NHLOA Discipline Committee from 2002 to 2010, as well as the NHLOA Executive Board (1991-1992) and the NHL Injury Analysis Panel in 2002. He has served as an Officiating Supervisor for USA Hockey since 2011, mentoring many of the top young officials in the United States with instruction and training at camps around the country. Schachte was a

Western Collegiate Hockey Association (WCHA) and United States Hockey League (USHL) referee for two years (1980-1982), and co-founded the Wisconsin Elite Hockey League (WEHL) in 2006.

Schachte studied Mechanical Enginering at the University of Wisconsin. He resides in Verona, Wisconsin, with his wife Kim and children, Danny, Ian, Lauren and Maddy.

ROSTER OF OFFICIALS

Name	Year of Service
Chris Aughe	16th
Mike Baker	1st
Shane Belange	er 9th
Tim Benedetto	25th
Bob Bernard	18th
Brendan Blanc	hard 7th
Jeff Bunyon	25th
Paul Carnatha	n 1st
Peter Cataland	o 2nd
Glenn Cooke	14th
Tom Cronin	10th
Eric Frank	1st
Chris Federico	17th
Tom Fyrer	17th
Ken Gates	1st
Brent Gawlik	2nd
Tommy George	e 3rd
John Gravalles	se 32nd
Justin Greene	7th
C.J. Hanafin	5th
Dave Hansen	12th
Scott Hansen	17th
Ryan Hersey	3rd
Marty Hughes	7th
Kevin Keenan	14th

Name	Year of	Service
Brendan Kelleh	ier	13th
Jeremy Lewis		2nd
Jeremy Lovett		13th
Tim Low		17th
Curtis Marouel	li	1st
Steve McIncha	k	1st
Chris Millea		13th
Jack Millea		14th
Geoff Miller		3rd
Terrence Murp	hy	1st
Andy O'Brien		12th
Barry Pochmai	a	2nd
Tom Quinn		18th
Matt Riegert		10th
Bob Ritchie		9th
Rick Santilli		14th
Paul Scleparis		25th
Jason Shattie		2nd
Kevin Shea		18th
Robbie Shintar	ii	1st
Wayne Silva		10th
Andrew Spinali		2nd
Alex Stagnone		1st
Marc Sullivan		9th
Pat Turcotte		2nd
Cam Voss		2nd

DICK DECAPRIO CHIEF OBSERVER



Dick DeCaprio enters his third season as Chief Observer for Hockey East, after serving as Supervisor of Officials for six seasons. DeCaprio is a former on-ice official, who succeeded 12-year veteran supervisor Brendan Sheehy in 2006.

DeCaprio, a native of Arlington, Massachusetts, has enjoyed a wide range of hockey experiences since his graduation from Boston University in 1968. Following his playing days for Jack Kelley, DeCaprio

became a referee, working high school and college games, including Hockey East games, for more than two decades. Toward the end of his officiating career, he began assigning high school games in the Greater Boston area.

Professionally, DeCaprio has been a teacher and administrator in the Arlington Public Schools for nearly 40 years. After serving as an assistant coach in both football and ice hockey at Arlington, DeCaprio succeeded the legendary Eddie Burns as head hockey coach of Arlington's storied program in 1997. In that time, he has compiled an outstanding record of 129-55-22, leading the Spy Ponders to six league titles and six appearances in the prestigious "Super Eight" tournament. His contributions to high school hockey have earned him induction into the Massachusetts State Hockey Coaches Association's Hall of Fame as both a referee and a coach.

Beyond these experiences, DeCaprio enjoyed two different stints as an assistant coach at UMass Lowell (1969-70 and 1989-91) and also served as a scout for the St. Louis Blues from 1985 to 1988. An outstanding teacher, DeCaprio has also directed the Spy Pond Power Skating Hockey School and Clinic since 1980.

CHUCK NAPOLI - OBSERVER



Chuck Napoli begins his fourth season as an observer for Hockey East.

Napoli has worked part-time for the Boston Bruins as a video goal judge since 1991 in addition to his full-time job at Raytheon as an area supervisor since 1979.

Napoli, a 1988 graduate of Northeastern University, is a lifelong resident of Belmont and has a daughter Elena and grandson Jacob.

HISTORY IN HEADLINES

July 11, 1983 - The Athletics Directors of five ECAC schools — Bill Flynn of BC, John Simpson of BU, Andy Mooradian of UNH, Joe Zabilski of Northeastern and Lou Lamoriello of Providence College — agree to form a new college hockey conference, to begin play in 1984-85. The league is officially founded exactly one month later.

August 23, 1983 - The University of Maine is admitted as the 6th member of Hockey East.

September 28, 1983 - The University of Lowell is admitted as the 7th member of Hockey East.

October 21, 1983 - Lou Lamoriello is named the first Hockey East Commissioner.

January 18, 1984 - Formal presentation of the Hockey East name and logo is made at a press conference at the Parker House in Boston.

August 29, 1984 - Hockey East enters into a three-year agreement with the NESN and WSBK-TV in Boston. The television contract, a first for college hockey, includes coverage of nearly 30 regular season games per season.

October 12, 1984 - The inaugural season of Hockey East starts with four inter-league crossover games vs. WCHA teams.

March 16, 1985 - The Providence Civic Center hosts the first Hockey East Championships. Providence College defeats Boston College, 2-1 in double overtime, to take the first Hockey East Championship title. Providence junior goaltender Chris Terreri is named Hockey East Tournament MVP after backstopping the Friars to the Hockey East title with a 65-save performance in the championship game. Two weeks later, the Friars take three overtimes to beat BC again in the NCAA semifinals. Although Providence yielded to Rensselaer, 2-1, in the title game, Terreri is selected Most Outstanding Player.

March 15, 1986 - Boston University wins its first Hockey East championship with a 9-4 win over Beanpot rival Boston College. MVP Peter Marshall remains the only player to ever score a hat trick in the Hockey East title game.

June 21, 1986 - History is put into motion with the drafting of four Hockey East players in the first round of the NHL Entry Draft. Incoming BC freshman Brian Leetch is the first Hockey East selection, going ninth overall to the New York Rangers, a team he leads to the Stanley Cup championship in 1994. Scott Young (BU), Craig Janney (BC) and Tom Fitzgerald are the other first round picks - each enjoys a successful NHL career.

July 1, 1987 - Dennis Hanks is promoted from Director of Communications to temporary Executive Director of Hockey East, succeeding Commissioner Lou Lamoriello, who accepted a position with the NHL's New Jersey Devils.

March 7, 1988 - The Executive Committee unanimously christens the league championship trophy "The Lamoriello Cup" to honor the league's first commissioner. A permanent legacy trophy in his name is commissioned 10 years later.

June 20, 1988 - Stu Haskell, Commissioner of the North Atlantic Conference and former Athletics Director at the University of Maine, is named commissioner of Hockey East.

January 30, 1989 - Merrimack College is announced as the 8th member of Hockey East and begins league competition the following season.

February 28, 1989 - BC head coach Len Ceglarski becomes the first coach in college hockey history to reach the 600-win plateau with a 3-1 win at Boston University.

March 30, 1990 - Hockey East again sends two teams (BC and BU) to the NCAA Frozen Four.

January 17, 1991 - The Athletics Directors vote to name the conference tournament MVP trophy after William Flynn, the outgoing BC Athletics Director. They also vote to name the Coach of the Year Award in memory of Bob Kullen, former head hockey coach at the University of New Hampshire who passed away earlier in the season at age 41 after a long illness.

February 25, 1991 - Boston College claims its third consecutive regular season championship, its sixth in the seven-year history of Hockey East.

March 31, 1991 - David Emma of Boston College receives the 1991 Hobey Baker Award, becoming the first Hockey East player to claim it.

April 2, 1992 - Hockey East boasts seven All-America picks. One day later, Maine's Scott Pellerin becomes Hockey East's second consecutive Hobey Baker Award winner.

March 11, 1993 - Maine freshman Paul Kariya is named Hockey East's Player of the Year and Rookie of the Year, matching Brian Leetch's feat following the 1986-87 season. He soon becomes the third consecutive Hockey East player to win the Hobey Baker Award, and remains the only freshman ever designated for the honor.

March 23, 1993 - The University of Massachusetts is announced as the 9th member of Hockey East and begin competing in league play in 1994-95.

April 3, 1993 - Trailing 4-2 vs. defending NCAA champion Lake Superior State in the 1993 title game, the University of Maine gets three goals in the third period from senior captain Jim Montgomery to claim Hockey East's first NCAA championship. The team also sets a new NCAA record by finishing with a 42-1-2 record. Montgomery is an obvious pick as Most Outstanding Player.

September 30, 1993 - Robert M. DeGregorio, Jr., is named acting commissioner of Hockey East and serves in that capacity for four seasons.

March 2, 1994 - After ten seasons of play, Hockey East announces its first All-Decade Team. Forwards are John Cullen (BU), David Emma (BC), Craig Janney (BC), Paul Kariya (Maine), Jim Montgomery (Maine) and Scott Pellerin (Maine). Defensemen are Brian Leetch (BC), Rob Gaudreau (PC), Peter Ahola (BU) and Greg Brown (BC). The goaltenders are Chris Terreri (PC) and Bruce Racine (NU).

March 15, 1994 - For the first time ever, four Hockey East teams are selected for the NCAA Tournament — Boston University, UMass Lowell, New Hampshire and Northeastern.

April 1, 1995 - Boston University and Maine face off for the NCAA Championship in the first title game between two Hockey East schools. BU defeats Maine, 6-2, thanks in part to two goals from Most Outstanding Player, Chris O'Sullivan.

November 3, 1995 - Northeastern University reopens the newly-renovated Boston Arena, the oldest ice hockey arena in the world, rededicated as Matthews Arena.

November 10, 1995 - New Hampshire opens up its new athletic facility and rink, Towse Rink at the Whittemore Center, with a 6-5 overtime win over top-ranked Boston University.

November 21, 1995 - BU Head Coach Jack Parker notches his 500th career win in a 7-1 home win over Cornell. Parker becomes the ninth coach in the history of college hockey to reach the 500-victory milestone.

November 30, 1996 - Boston College head coach Jerry York notches his 500th career win in a 6-4 victory at St. Lawrence.

July 1, 1997 - Joe Bertagna officially takes over as the fourth commissioner in Hockey East history. After a lengthy career with the ECAC, Bertagna becomes the league's first full-time commissioner.

November 17, 1998 - HockeyEastOnline.com, the official league web site, is launched.

January 24, 1998 - BC freshman goaltender Scott Clemmensen breaks a 44-year old NCAA record, playing 254:23 without allowing a goal.

January 27, 1998 - UMass Lowell christens the new Tsongas Arena.

March 29, 1998

Hockey East dominates the NCAA East Regional, with BC and UNH advancing to the Frozen Four in Boston. All six players named to the East Regional All-Tournament team are from Hockey East.

April 3, 1998 - Boston University captain Chris Drury captures the Hobey Baker award, marking the fourth time a Hockey East player has been so honored in the decade of the '90's.

HISTORY IN HEADLINES

- **August 10, 1998** Hockey East honors one of its own, renaming the team sportsmanship award the Charles E. Holt Team Sportsmanship Award in recognition of the legendary coach's lifetime achievements.
- **March 19, 1999** BC successfully defends its Hockey East title against UNH by a score of 5-4 in overtime, but the bigger story is the new attendance record set: 28,038 for the two-day event, up almost 10,000 from one year prior.
- **April 6-8, 1999** Hockey East enters three teams (BC, Maine, and UNH) in the NCAA Frozen Four, posting a 6-0 record against non-conference opponents along the way. Jason Krog of UNH wins the Hobey Baker Award, Hockey East's second in as many seasons and fifth of the '90's, but Maine captures the national title once again, taking a 3-2 OT decision from the Wildcats.
- **April 8, 1999 -** Hockey East announces the largest corporate partnership in the history of college hockey as Bauer/Nike is named the "Official Equipment of Hockey East".
- October 5, 1999 Hockey East names the All-Decade Team of the 1990s. Included on the team are the five Hobey Baker winners Chris Drury (BU), David Emma (BC), Paul Kariya (Maine), Jason Krog (UNH), and Scott Pellerin (Maine).
- **April 7, 2000** Two Hockey East players collect the sport's highest individual honors. Boston College's Mike Mottau is named the third consecutive Hockey East Hobey Baker Award winner while Maine's Jim Leger receives the Hockey Humanitarian Award as college hockey's top citizen.
- June 26, 2000 BU's Rick DiPietro becomes the first goalie ever selected first overall in the NHL Entry Draft when the New York Islanders choose him as their goalie of the future. UMass Lowell's Ron Hainsey, along with BC's Brooks Orpik and Krys Kolanos, are also identified as elite prospects and are selected in the first round as well.
- **January 27, 2001** Hobey Baker hopeful Brian Gionta of Boston College scores five goals on five shots in the first period of a 7-2 win over Maine.
- **March 15, 2001** Gionta becomes the first player ever to be named a Hockey East All-Star for four straight seasons. He finishes his career as the all-time leading goal-scorer in Hockey East play with 83 goals in 96 games.
- **April 7, 2001** BC sophomore Krys Kolanos beats North Dakota goaltender Karl Goehring at 4:43 of overtime to clinch a long-awaited NCAA championship for the Eagles. Rookie Chuck Kobasew is named the Tournament's Most Outstanding Player, three weeks after being selected MVP of the Hockey East Tournament.
- **August 11, 2001** Seven former Hockey East players are among the 15 pre-selected to represent Team USA's silver-medal winning entry at the 2002 Winter Olympics.

- **September 24, 2001** Hockey East loses one of its most prominent icons when Maine head coach Shawn Walsh passes away at age 46 following a lengthy battle against cancer.
- **September 28, 2001** The launch of a women's Hockey East league is announced with play scheduled to begin in 2002-03.
- **December 13, 2001** 10,053 fans witness Colin Hemingway's six-point performance as UNH defeats Dartmouth, 6-3, in the first college hockey game at the new Verizon Wireless Arena in Manchester, NH.
- March 16, 2002 A record crowd of 17,122 watches the UNH Wildcats win their first-ever Hockey East tournament title with a 3-1 win over arch-rival Maine.
- **April 12, 2002** Maine head coach Tim Whitehead becomes the fourth different Hockey East coach in eight seasons to be acknowledged with the Spencer Penrose Award as the top college bench boss in the nation. He steered a team devastated by the death of former head coach Shawn Walsh all the way to the NCAA title game.
- March 14, 2003 A capacity crowd of 17,565 is treated to a night of spectacular hockey in the Hockey East semifinals at the FleetCenter. In the first game, UNH edges UMass, 5-4, in the first-ever semifinal appearance for the Minutemen. In the nightcap, an immediate classic, Boston University outlasts Boston College, 6-5 in double overtime.
- **September 30, 2003** Hockey East opens its 20th anniversary season by announcing a new partnership with the New England Sports Network. The 2003-04 broadcast schedule includes regular season telecasts from eight of the nine Hockey East arenas, as well as live coverage of both the men's and women's championship games.
- **January 8, 2004 -** The University of Vermont is admitted as the 10th member of Hockey East. The Catamounts are scheduled to begin league play in 2005-06.
- March 20, 2004 Maine goaltender Jimmy Howard is named Hockey East Tournament MVP after stopping 63 of 64 shots in a 2-1 triple overtime championship game win over UMass. Maine advances all the way to the NCAA title game, giving Hockey East a run of eight straight appearances in the culminating contest of the college hockey season. Howard sets new single season NCAA records for GAA (1.19) and save percentage (.956).
- **January 3, 2005** Boston University opens the state-of-the-art Harry Agganis Arena with a 2-1 win over top-ranked Minnesota.
- March 18-19, 2005 The first-ever championship tournament sellout is achieved as 35,130 file into the FleetCenter for the two-day event.

- **January 12, 2007** NESN launches "Friday Night Ice," the crown jewel in a television schedule that boasts more than 70 league games.
- **March 18, 2007** Hockey East receives a record five invitations to the 16-team NCAA field.
- **March 22, 2008** The Eagles down Vermont 4-0 in the 24th annual Championship. The Catamounts make their first HEA title game appearance in school history.
- **April 12, 2008** Boston College defeats CCHA foe Notre Dame, 4-1 at the Pepsi Center in Denver, Colorado for its third National Championship in school history. Junior Nathan Gerbe is named Most Outstanding Player of the Tournament with eights points (5g,3a) in two Frozen Four contests.
- **March 20-21, 2009** NJ Devils President Lou Lamoriello presents BU the Lamoriello Trophy as the 25th tournament champion. 17 Hockey East alumni of the Top 50 all-time HEA players return for the championship weekend festivities.
- **April 10, 2009** BU blueliner Matt Gilroy returns Hockey East to the Hobey Baker podium, becoming the league's 7th player to be honored as the nation's best.
- **April 11, 2009** Boston University wins its fifth national title in school history with an amazing comeback against Miami. The Terriers score two extra attacker goals in the final minute of the game and Terrier Colby Cohen wins it in overtime.
- **January 8, 2010** Boston University defeats Boston College, 3-2, in front of 38,472 freezing fans at historic Fenway Park.
- **October 5, 2011** Notre Dame is announced as the 11th member of Hockey East.
- **January 7, 2012** Another sellout crowd for Frozen Fenway witnesses two overtime thrillers: Massachusetts defeating Vermont, 3-2, and Maine beating New Hampshire, 5-4.
- **June 21, 2012** The league officially accepts Connecticut as the 12th member school.
- March 23, 2013 UMass Lowell shuts out Boston University, 1-0, at the TD Garden for its first Hockey East Tournament Championship in school history.
- **January 4-11, 2014** Eight member schools participate in the third edition of Frozen Fenway, attracting 57,149 fans for two doubleheaders.
- March 21-22, 2014 UMass Lowell goalie Connor Hellebuyck completes back-to-back shutouts of Notre Dame and UNH at TD Garden to lead UML to their second-straight league title.
- **April 11, 2014** BC's Johnny Gaudreau becomes the 8th Hockey East player to claim the Hobey Baker Award, following a brilliant junior season in which he tied Paul Kariya's record 31-game point streak, notching 29 goals and 32 assists in the span.

HOCKEY EAST TOURNAMENT AND THE LAMORIELLO TROPHY

On March 7, 1988, the Hockey East Executive Committee voted to name the conference championship trophy the Lamoriello Trophy. The title honors Lou Lamoriello, the first commissioner of Hockey East and a leader in the formation of the conference. The league commissioned the creation of a permanent trophy in 1998, and it was delivered in time for the 1999 championship.

e voted a chamnoriello ou Lamssioner adder in erence. leed the rophy in d in time nip.

Lamoriello served as the Provi-

dence College head coach for 15 seasons (1968-83), guiding the Friars to an overall record of 248-179-13, a winning percentage of .580. He led the Friars to a 33-10-0 mark in the 1982-83 campaign, the best in the nation that year. Providence also reached the Frozen Four that season for the first time since 1964. Lamoriello resigned as coach following that season to devote more time to his role as the Providence Athletics Director, a post to which he was appointed in July of 1982.

With the Athletics Directors from Boston College, Boston University, New Hampshire and Northeastern, Lamoriello formed the Hockey East Association in July of 1983. He was the driving force in the history-making interlocking schedule agreement with the Western Collegiate Hockey Association and in the first-ever college hockey television package.

A native of Johnston, R.I., Lamoriello attended LaSalle Academy and graduated from Providence College in 1963. As an undergraduate, Lamoriello lettered in baseball and hockey, serving as captain for each team during his senior year. He was inducted into the Providence College Athletic Hall of Fame in 1980.

In April of 1987, Lamoriello resigned as Commissioner of Hockey East and as PC Athletics Director to take the position of President and General Manager of the NHL's New Jersey Devils.

Lamoriello continued to succeed in the NHL as the Devils have won the Stanley Cup three times during his tenure. Five former Hockey East players — Kevin Dean (UNH), Brian

Gionta (BC), Bill Guerin (BC), Jay Pandolfo (BU) and Chris Terreri (PC), have won at least one Cup each under Lamoriello's watch.

Lamoriello has won on the international level as well. He organized the Team USA entry in both the 1996 World Cup of Hockey and the 1998 Winter Olympics as the General Manager of each team. The former, paced by Hockey East alumni Brian Leetch (BC), Keith Tkachuk (BU) and Tony Amonte (BU) beat Canada in the finals, two games to one, to win the inaugural World Cup.

Lamoriello was inducted into the Hockey Hall of Fame in the builders category in 2009, and entered the U.S. Hockey Hall of Fame in 2012.



2015 HOCKEY EAST TOURNAMENT

All 12 teams will qualify for the 2015 Hockey East tournament.

The top four teams in the league standings will get a first round bye.

Teams seeded 5 through 12 will face off in best-of-three series at the sites of the higher seeds (No. 5 hosting No. 12, etc.). Advancing teams will then be reseeded and will play best-of-three quarterfinal series on the campuses of the four highest seeds.

The four quarterfinal winners will be reseeded again and advance to the TD Garden in Boston for the semifinals (Fri., Mar. 20) and Championship Game (Sat., Mar. 21.)

Tickets for the Hockey East Championship at the TD Garden will go on sale in early December and can be purchased by calling (800) 745-3000 or by visiting Ticketmaster.com.

The winner of the conference tournament receives an automatic berth in the NCAA Division I Ice Hockey Championship Tournament.

TD GARDEN

The Hockey East Championships were first held at the Providence Civic Center following the inaugural season of 1984-85. After several successful showings at the original Boston Garden, the tournament moved with its sister events to the FleetCenter, the Garden's successor. The FleetCenter was re-christened as the TD Garden in the summer of 2005.



The building has become a recognized leader in hosting college hockey events, having set attendance records for the NCAA Frozen Four in 1998, and boasting progressively larger crowds for the Beanpot and the Hockey East Championships, culminating with repeated sellouts for both events in recent years. The 2004 Frozen Four at the FleetCenter was a huge success, and the TD Garden will once again host the sport's culminating event in 2015.

Since its grand opening in 1995, nearly 50 million people have come to the TD Banknorth Garden to see the arena's famous tenants, the NHL's Boston Bruins and NBA's Boston Celtics, as well as world-renowned concerts and sporting events, family shows, wrestling, ice shows and much more.

Measuring 755,000 square feet and sitting above a five story, 1,150 space parking garage, the state-of-the-art facility includes a multi-million dollar video scoreboard (Garden HDX), and a seating capacity of 17,565 for hockey games. In the summer of 2006, the TD Garden went through an extreme make-over with the addition of The Premium Club's SportsDeck and The Boardroom. The complex is easily accessible by the MBTA's Green Line, Orange Line, and Commuter Rail via North Station.



2014-15 BC EAGLES

No.	Name	CI.	Pos.	Ht.	Wt.	Hometown
1	Brian Billett	Sr.	G	6-1	184	Brunswick, Maine
2	Scott Savage	So.	D	6-1	186	San Clemente, California
3	Ian McCoshen	So.	D	6-3	218	Faribault, Minnesota
4	Teddy Doherty	Jr.	D	5-9	173	Hopkinton, Massachusetts
5	Michael Matheson	Jr.	D	6-2	194	Pointe-Claire, Quebec
6	Steve Santini	So.	D	6-2	208	Mahopac, New York
7	Noah Hanifin	Fr.	D	6-3	205	Norwood, Massachusetts
8	Travis Jeke	Jr.	D	6-2	193	Pittsburgh, Pennsylvania
9	Brendan Silk	Jr.	F	6-3	194	Wakefield, Massachusetts
10	Danny Linell	Sr.	F	5-7	181	Great Neck, New York
11	Chris Calnan	So.	F	6-2	209	Norwell, Massachusetts
12	Alex Tuch	Fr.	F	6-4	220	Baldwinsville, New York
14	Adam Gilmour	So.	F	6-3	193	Hanover, Massachusetts
15	Cam Spiro	Sr.	F	5-10	199	Hingham, Massachusetts
17	Destry Straight	Sr.	F	6-1	182	West Vancouver, British Columbia
18	Michael Sit	Sr.	F	5-11	175	Edina, Minnesota
19	Ryan Fitzgerald	So.	F	5-10	177	North Reading, Massachusetts
20	Peter McMullen	Jr.	F	6-1	205	Essex Fells, New Jersey
21	Matthew Gaudreau	So.	F	5-9	145	Carneys Point, New Jersey
24	Zach Sanford	Fr.	F	6-4	191	Auburn, New Hampshire
26	Austin Cangelosi	So.	F	5-7	173	Estero, Florida
27	Quinn Smith	Sr.	F	5-8	165	Fairfield, Connecticut
29	Brad Barone	Sr.	G	5-10	177	Medfield, Massachusetts
30	Thatcher Demko	So.	G	6-4	195	San Diego, California

Head Coach: Jerry York (Boston College '67)

Associate Head Coach: Greg Brown (Boston College '90)

Assistant Coaches: Mike Ayers (New Hampshire '04), Marty McInnis (Boston College '91)

BOSTON COLLEGE

Location: Chestnut Hill, Massachusetts **Undergraduate Enrollment:** 9,100 **Home Arena:** Conte Forum

Athletics Director: Brad Bates

First Season in Hockey East: 1984-85 Best HE Reg. Season Finish: 1st (12 times) Best HE Tourney Finish: 1st (11 times) ('87, '90, '98, '99, '01, '05, '07, '08, '10, '11, '12)



BCEAGLES.COM

@BCHOCKEYNEWS

2014-15 STATS

MEDIA GUIDE

BUY TICKETS



JERRY YORK HEAD COACH (617) 552-3028

2014-15 SCHEDULE

OCTOBER 4 NEW BRUNSWICK (Exh) 7PM 10 at UMass Lowell (NESN) * 7PM 17 at RIT 7PM 24 COLORADO COLLEGE 7:30PM 25 MASSACHUSETTS * 7PM 31 at Denver 7PM NOVEMBER 7PM 1 at Denver 7PM 5 at UConn * 7PM 7 BOSTON UNIVERSITY (NBCSN) * 8PM 11 HARVARD 7PM 24 at Michigan State 7PM 25 MAINE 7PM 26 MAINE 7PM 27 at Massachusetts * 7PM 28 MINNESOTA 6PM 29 at Providence * 7PM DECEMBER 5 at New Hampshire (NBCSN) * 8PM 6 NEW HAMPSHIRE * 7PM 13 MICHIGAN 7PM 14 At Northeastern * 7PM 15 at Dartmouth	* Hoc	key East game • All times Ea	stern
4 NEW BRUNSWICK (Exh) 7PM 10 at UMass Lowell (NESN) * 7PM 17 at RIT 7PM 24 COLORADO COLLEGE 7:30PM 25 MASSACHUSETTS * 7PM 31 at Denver 7PM NOVEMBER 7PM 1 at Denver 7PM 5 at UConn * 7PM 7 BOSTON UNIVERSITY (NBCSN) * 8PM 11 HARVARD 7PM 14 at Michigan State 7PM 21 at Massachusetts * 7PM 22 MAINE * 7PM 23 at Providence * 7PM 24 MERNESOTA 6PM 29 at Providence * 7PM DECEMBER 5 at New Hampshire (NBCSN) * 8PM 6 NEW HAMPSHIRE * 7PM 13 MICHIGAN 7PM 2 vs. Brown 4PM 3 at Dartmouth 7PM 9 <th>ОСТ</th> <th>OBER</th> <th></th>	ОСТ	OBER	
17 at RIT 7PM 24 COLORADO COLLEGE 7:30PM 25 MASSACHUSETTS * 7PM 31 at Denver 7PM NOVEMBER 7PM 1 at Denver 7PM 5 at UConn * 7PM 7 BOSTON UNIVERSITY (NBCSN) * * 8PM 11 HARVARD 7PM 14 at Michigan State 7PM 21 at Massachusetts * 7PM 22 MAINE * 7PM 23 MINESOTA 6PM 29 at Providence * 7PM DECEMBER 5 at New Hampshire (NBCSN) * 8PM 6 NEW HAMPSHIRE * 7PM 13 MICHIGAN 7PM JANUARY 2 vs. Brown 4PM 3 at Dartmouth 7PM 9 at Northeastern (NESN) * 4PM 16 at Boston University (NESN) * 7PM 16 at Boston University (NES			7PM
24 COLORADO COLLEGE 7:30PM 25 MASSACHUSETTS * 7PM 31 at Denver 7PM NOVEMBER 1 at Denver 7PM 5 at UConn * 7PM 7 BOSTON UNIVERSITY (NBCSN) * 8PM 11 HARVARD 7PM 12 at Massachusetts * 7PM 22 MAINE * 7PM 28 MINNESOTA 6PM 29 at Providence * 7PM 29 at Providence * 7PM 13 MICHIGAN 7PM 13 MICHIGAN 7PM 14 AT Mortheastern * 7PM 15 AT Northeastern * 7PM 16 AT BOSTON UNIVERSITY (NBCSN) * 8PM 17 ANUARY 18 AT NORTHEASTERN (NESN) * 4PM 19 AT NORTHEASTERN (NESN) * 7PM 10 NORTHEASTERN (NESN) * 7PM 11 AT MAINE * 3PM 12 MERRIMACK (NESN) * 7PM 13 AT DATTMOUTH * 7PM 14 UCONN * 7PM 15 AT MORTHEASTERN (NESN) * 7PM 16 AT MORTHEASTERN (NESN) * 7PM 17 AT NORTHEASTERN (NESN) * 7PM 18 AT MAINE * 3PM 19 AT NORTHEASTERN (NESN) * 7PM 10 NORTHEASTERN (NESN) * 7PM 11 AT MORTHEASTERN (NESN) * 7PM 12 AT MORTHEASTERN (NESN) * 7PM 13 AT MORTHEASTERN (NESN) * 7PM 14 UCONN * 7PM 15 AT MORTHEASTERN (PRONT) * 7PM 16 AT MORTHEASTERN (PRONT) * 7PM 17 AT MORTHEASTERN (PRONT) * 7PM 18 AT MORTHEASTERN (PRONT) * 7PM 19 VS. TBA (BP, NESN) 4:30/7:30 11 VERMONT * 7PM 12 VERMONT * 7PM 14 VERMONT * 7PM	10	at UMass Lowell (NESN) *	7PM
25 MASSACHUSETTS * 7PM 31 at Denver 7PM NOVEMBER 1 at Denver 7PM 5 at UConn * 7PM 7 BOSTON UNIVERSITY (NBCSN) * 8PM 11 HARVARD 7PM 14 at Michigan State 7PM 12 MAINE * 7PM 22 MAINE * 7PM 28 MINNESOTA 6PM 29 at Providence * 7PM 29 at Providence * 7PM 13 MICHIGAN 7PM 13 MICHIGAN 7PM 14 AT Mortheastern * 7PM 15 AT Noverheastern * 7PM 16 AT BOSTON 4PM 17 ANUARY 18 AT Maine * 3PM 19 AT Northeastern * 7PM 10 NORTHEASTERN (NESN) * 4PM 11 AT Maine * 3PM 12 MERRIMACK (NESN) * 7PM 13 AT MAINE * 7PM 14 UCONN * 7PM 15 AT MAINE * 7PM 16 AT BOSTON 4PM 17 AT MORTHEASTERN (NESN) * 7PM 18 AT MAINE * 3PM 19 AT NORTHEASTERN (NESN) * 7PM 10 NORTHEASTERN (NESN) * 7PM 11 AT MERRIMACK (NESN) * 7PM 12 AT MORTHEASTERN (NESN) * 7PM 13 AT MERRIMACK (NESN) * 7PM 14 UCONN * 7PM 15 AT MORTHEASTERN (BP,NESN) 8PM 16 AT MERRIMACK (NESN) * 7PM 17 AT MORTHEASTERN (BP,NESN) 8PM 18 AT MAINE * 7PM 19 VS. TBA (BP, NESN) 4:30/7:30 11 VERMONT * 7PM 11 VERMONT * 7PM 12 VERMONT * 7PM 13 OPM 14 VERMONT * 7PM 15 AT MORTHEASTERN (PM SN) 4:30/7:30 16 AT MORTHEASTERN (PM SN) 4:30/7:30 17 AT MORTHEASTERN (PM SN) 4:30/7:30 18 VERMONT * 7PM 19 VS. TBA (BP, NESN) 4:30/7:30	17	at RIT	7PM
NOVEMBER TPM NOVEMBER TPM NOVEMBER TPM T		COLORADO COLLEGE 7:	30PM
NOVEMBER 1	25	MASSACHUSETTS *	7PM
1 at Denver 7PM 5 at UConn * 7PM 7 BOSTON UNIVERSITY (NBCSN) * * 8PM 11 HARVARD 7PM 14 at Michigan State 7PM 21 at Massachusetts * 7PM 22 MAINE * 7PM 28 MINNESOTA 6PM 29 at Providence * 7PM DECEMBER 5 at New Hampshire (NBCSN) * 8PM 6 NEW HAMPSHIRE * 7PM 13 MICHIGAN 7PM JANUARY 2 vs. Brown 4PM 3 at Dartmouth 7PM 9 at Northeastern * 7PM 10 NORTHEASTERN (NESN) * 4PM 16 at Boston University (NESN) * 7PM 18 at Maine * 3PM 21 MERRIMACK (NESN) * 7PM 24 UCONN * 7PM 30 PROVIDENCE * 7:30PM FEBRUARY	31	at Denver	7PM
5 at UConn * 7PM 7 BOSTON UNIVERSITY (NBCSN) * 8PM 11 HARVARD 7PM 14 at Michigan State 7PM 21 at Massachusetts * 7PM 22 MAINE * 7PM 28 MINNESOTA 6PM 29 at Providence * 7PM DECEMBER 7PM 5 at New Hampshire (NBCSN) * 8PM 6 NEW HAMPSHIRE * 7PM 13 MICHIGAN 7PM JANUARY 2 vs. Brown 4PM 3 at Dartmouth 7PM 9 at Northeastern * 7PM 10 NORTHEASTERN (NESN) * 4PM 16 at Boston University (NESN) * 7PM 18 at Maine * 3PM 21 MERRIMACK (NESN) * 7PM 24 UCONN * 7PM 30 PROVIDENCE * 7:30PM FEBRUARY 7PM 9 <	NOV		
7 BOSTON UNIVERSITY (NBCSN) * 8PM 11 11 HARVARD 7PM 14 at Michigan State 7PM 21 at Massachusetts * 7PM 22 MAINE * 7PM 28 MINNESOTA 6PM 29 at Providence * 7PM DECEMBER 5 at New Hampshire (NBCSN) * 8PM 6 NEW HAMPSHIRE * 7PM 13 MICHIGAN 7PM JANUARY 2 vs. Brown 4PM 3 at Dartmouth 7PM 9 at Northeastern * 7PM 10 NORTHEASTERN (NESN) * 4PM 16 at Boston University (NESN) * 7PM 18 at Maine * 3PM 21 MERRIMACK (NESN) * 7PM 24 UCONN * 7PM 30 PROVIDENCE * 7:30PM FEBRUARY 2 vs. TBA (BP, NESN) 4:30/7:30	_		
8PM 11 HARVARD 7PM 14 at Michigan State 7PM 21 at Massachusetts * 7PM 22 MAINE * 7PM 28 MINNESOTA 6PM 29 at Providence * 7PM DECEMBER 5 at New Hampshire (NBCSN) * 8PM 6 NEW HAMPSHIRE * 7PM 13 MICHIGAN 7PM JANUARY 2 vs. Brown 4PM 3 at Dartmouth 7PM 9 at Northeastern * 7PM 10 NORTHEASTERN (NESN) * 4PM 16 at Boston University (NESN) * 7PM 18 at Maine * 3PM 21 MERRIMACK (NESN) * 7PM 24 UCONN * 7PM 30 PROVIDENCE * 7:30PM FEBRUARY 2 vs. Northeastern (BP,NESN) 8PM 6 at Merrimack * 7PM 9 vs. TBA (BP, NESN) 4:30/7:30 13 VERMONT * 7PM 14 VERMONT * 7PM 7PM 7PM 15 OPM 16 TORMONT TORMONT TORMONT 17 OPM 18 AT MERTIMACK (NESN) * 7PM 19 vs. TBA (BP, NESN) 4:30/7:30			7PM
11 HARVARD 7PM 14 at Michigan State 7PM 21 at Massachusetts * 7PM 22 MAINE * 7PM 28 MINNESOTA 6PM 29 at Providence * 7PM DECEMBER 5 at New Hampshire (NBCSN) * 8PM 6 NEW HAMPSHIRE * 7PM 13 MICHIGAN 7PM JANUARY 2 vs. Brown 4PM 3 at Dartmouth 7PM 9 at Northeastern * 7PM 10 NORTHEASTERN (NESN) * 4PM 16 at Boston University (NESN) * 7PM 18 at Maine * 3PM 21 MERRIMACK (NESN) * 7PM 24 UCONN * 7PM 30 PROVIDENCE * 7:30PM FEBRUARY 2 vs. TBA (BP, NESN) 4:30/7:30 13 VERMONT * 7:30PM 14<	-	BOSTON UNIVERSITY (NBCSN)	*
14 at Michigan State 7PM 21 at Massachusetts * 7PM 22 MAINE * 7PM 28 MINNESOTA 6PM 29 at Providence * 7PM DECEMBER 5 at New Hampshire (NBCSN) * 8PM 6 NEW HAMPSHIRE * 7PM 13 MICHIGAN 7PM JANUARY 2 vs. Brown 4PM 3 at Dartmouth 7PM 9 at Northeastern * 7PM 10 NORTHEASTERN (NESN) * 4PM 16 at Boston University (NESN) * 7PM 18 at Maine * 3PM 21 MERRIMACK (NESN) * 7PM 24 UCONN * 7PM 24 UCONN * 7PM 25 Vs. Northeastern (BP,NESN) 8PM 6 at Merrimack * 7PM 7 vs. TBA (BP, NESN) 4:30/7:30 13 VERMONT * 7PM 14 VERMONT * 7PM 15 OFM 16 TERMONT * 7PM 17 OFM 18 OFM 18 OFM 19 VS. TBA (BP, NESN) 4:30/7:30			
21 at Massachusetts * 7PM 22 MAINE * 7PM 28 MINNESOTA 6PM 29 at Providence * 7PM DECEMBER 5 at New Hampshire (NBCSN) * 8PM 6 NEW HAMPSHIRE * 7PM 13 MICHIGAN 7PM JANUARY 2 vs. Brown 4PM 3 at Dartmouth 7PM 9 at Northeastern * 7PM 10 NORTHEASTERN (NESN) * 4PM 16 at Boston University (NESN) * 7PM 18 at Maine * 3PM 21 MERRIMACK (NESN) * 7PM 24 UCONN * 7PM 30 PROVIDENCE * 7:30PM FEBRUARY 2 vs. Northeastern (BP,NESN) 8PM 6 at Merrimack * 7PM 9 vs. TBA (BP, NESN) 4:30/7:30 13 VERMONT * 7:30PM 14 VERMONT * 7PM			
22 MAINE * 7PM 28 MINNESOTA 6PM 29 at Providence * 7PM DECEMBER 5 at New Hampshire (NBCSN) * 8PM 6 NEW HAMPSHIRE * 7PM 13 MICHIGAN 7PM JANUARY 2 vs. Brown 4PM 3 at Dartmouth 7PM 9 at Northeastern * 7PM 10 NORTHEASTERN (NESN) * 4PM 16 at Boston University (NESN) * 7PM 18 at Maine * 3PM 21 MERRIMACK (NESN) * 7PM 30 PROVIDENCE * 7:30PM FEBRUARY 2 vs. Northeastern (BP,NESN) 8PM 6 at Merrimack * 7PM 9 vs. TBA (BP, NESN) 4:30/7:30 13 VERMONT * 7:30PM 14 VERMONT * 7PM			
28 MINNESOTA 6PM 29 at Providence * 7PM DECEMBER 5 at New Hampshire (NBCSN) * 8PM 6 NEW HAMPSHIRE * 7PM 13 MICHIGAN 7PM JANUARY 2 vs. Brown 4PM 3 at Dartmouth 7PM 9 at Northeastern * 7PM 10 NORTHEASTERN (NESN) * 4PM 16 at Boston University (NESN) * 7PM 18 at Maine * 3PM 21 MERRIMACK (NESN) * 7PM 24 UCONN * 7PM 30 PROVIDENCE * 7:30PM FEBRUARY 2 vs. Northeastern (BP,NESN) 8PM 6 at Merrimack * 7PM 9 vs. TBA (BP, NESN) 4:30/7:30 13 VERMONT * 7:30PM 14 VERMONT * 7PM			
29 at Providence * 7PM DECEMBER 5 at New Hampshire (NBCSN) * 8PM 6 NEW HAMPSHIRE * 7PM 13 MICHIGAN 7PM JANUARY 2 vs. Brown 4PM 3 at Dartmouth 7PM 9 at Northeastern * 7PM 10 NORTHEASTERN (NESN) * 4PM 16 at Boston University (NESN) * 7PM 18 at Maine * 3PM 21 MERRIMACK (NESN) * 7PM 24 UCONN * 7PM 30 PROVIDENCE * 7:30PM FEBRUARY 2 vs. Northeastern (BP,NESN) 8PM 6 at Merrimack * 7PM 9 vs. TBA (BP, NESN) 4:30/7:30 13 VERMONT * 7PM 14 VERMONT * 7PM		···· ··· ·-	
DECEMBER 5 at New Hampshire (NBCSN) * 8PM 6 NEW HAMPSHIRE * 7PM 13 MICHIGAN 7PM JANUARY 4PM 2 vs. Brown 4PM 3 at Dartmouth 7PM 9 at Northeastern * 7PM 10 NORTHEASTERN (NESN) * 4PM 16 at Boston University (NESN) * 7PM 18 at Maine * 3PM 21 MERRIMACK (NESN) * 7PM 24 UCONN * 7PM 30 PROVIDENCE * 7:30PM FEBRUARY 2 2 vs. Northeastern (BP,NESN) 8PM 6 at Merrimack * 7PM 9 vs. TBA (BP, NESN) 4:30/7:30 13 VERMONT * 7:30PM 14 VERMONT * 7PM			
5 at New Hampshire (NBCSN) * 8PM 6 NEW HAMPSHIRE * 7PM 13 MICHIGAN 7PM JANUARY 2 vs. Brown 4PM 3 at Dartmouth 7PM 9 at Northeastern * 7PM 10 NORTHEASTERN (NESN) * 4PM 16 at Boston University (NESN) * 7PM 18 at Maine * 3PM 21 MERRIMACK (NESN) * 7PM 24 UCONN * 7PM 30 PROVIDENCE * 7:30PM FEBRUARY 2 vs. Northeastern (BP,NESN) 8PM 6 at Merrimack * 7PM 9 vs. TBA (BP, NESN) 4:30/7:30 13 VERMONT * 7:30PM 14 VERMONT * 7PM			/PM
6 NEW HAMPSHIRE * 7PM 13 MICHIGAN 7PM JANUARY 2 vs. Brown 4PM 3 at Dartmouth 7PM 9 at Northeastern * 7PM 10 NORTHEASTERN (NESN) * 4PM 16 at Boston University (NESN) * 7PM 18 at Maine * 3PM 21 MERRIMACK (NESN) * 7PM 24 UCONN * 7PM 30 PROVIDENCE * 7:30PM FEBRUARY 2 vs. Northeastern (BP,NESN) 8PM 6 at Merrimack * 7PM 9 vs. TBA (BP, NESN) 4:30/7:30 13 VERMONT * 7:30PM 14 VERMONT * 7PM			0014
13 MICHIGAN 7PM JANUARY 7PM 2 vs. Brown 4PM 3 at Dartmouth 7PM 9 at Northeastern * 7PM 10 NORTHEASTERN (NESN) * 4PM 16 at Boston University (NESN) * 7PM 18 at Maine * 3PM 21 MERRIMACK (NESN) * 7PM 30 PROVIDENCE * 7:30PM FEBRUARY 2 vs. Northeastern (BP,NESN) 8PM 6 at Merrimack * 7PM 9 vs. TBA (BP, NESN) 4:30/7:30 13 VERMONT * 7:30PM 14 VERMONT * 7PM			
JANUARY 2 vs. Brown 4PM 3 at Dartmouth 7PM 9 at Northeastern * 7PM 10 NORTHEASTERN (NESN) * 4PM 16 at Boston University (NESN) * 7PM 18 at Maine * 3PM 21 MERRIMACK (NESN) * 7PM 30 PROVIDENCE * 7:30PM FEBRUARY 2 vs. Northeastern (BP,NESN) 8PM 6 at Merrimack * 7PM 9 vs. TBA (BP, NESN) 4:30/7:30 13 VERMONT * 7:30PM 14 VERMONT * 7PM	-		
2 vs. Brown 4PM 3 at Dartmouth 7PM 9 at Northeastern * 7PM 10 NORTHEASTERN (NESN) * 4PM 16 at Boston University (NESN) * 7PM 18 at Maine * 3PM 21 MERRIMACK (NESN) * 7PM 24 UCONN * 7PM 30 PROVIDENCE * 7:30PM FEBRUARY 2 vs. Northeastern (BP,NESN) 8PM 6 at Merrimack * 7PM 9 vs. TBA (BP, NESN) 4:30/7:30 13 VERMONT * 7:30PM 14 VERMONT * 7PM			/PM
3 at Dartmouth 7PM 9 at Northeastern * 7PM 10 NORTHEASTERN (NESN) * 4PM 16 at Boston University (NESN) * 7PM 18 at Maine * 3PM 21 MERRIMACK (NESN) * 7PM 24 UCONN * 7PM 30 PROVIDENCE * 7:30PM FEBRUARY 2 vs. Northeastern (BP,NESN) 8PM 6 at Merrimack * 7PM 9 vs. TBA (BP, NESN) 4:30/7:30 13 VERMONT * 7:30PM 14 VERMONT * 7PM			4014
9 at Northeastern * 7PM 10 NORTHEASTERN (NESN) * 4PM 16 at Boston University (NESN) * 7PM 18 at Maine * 3PM 21 MERRIMACK (NESN) * 7PM 24 UCONN * 7PM 30 PROVIDENCE * 7:30PM FEBRUARY 2 vs. Northeastern (BP,NESN) 8PM 6 at Merrimack * 7PM 9 vs. TBA (BP, NESN) 4:30/7:30 13 VERMONT * 7:30PM 14 VERMONT * 7PM			
10 NORTHEASTERN (NESN) * 4PM 16 at Boston University (NESN) * 7PM 18 at Maine * 3PM 21 MERRIMACK (NESN) * 7PM 24 UCONN * 7PM 30 PROVIDENCE * 7:30PM FEBRUARY 2 vs. Northeastern (BP,NESN) 8PM 6 at Merrimack * 7PM 9 vs. TBA (BP, NESN) 4:30/7:30 13 VERMONT * 7:30PM 14 VERMONT * 7PM			
16 at Boston University (NESN) * 7PM 18 at Maine * 3PM 21 MERRIMACK (NESN) * 7PM 24 UCONN * 7PM 30 PROVIDENCE * 7:30PM FEBRUARY 2 vs. Northeastern (BP,NESN) 8PM 6 at Merrimack * 7PM 9 vs. TBA (BP, NESN) 4:30/7:30 13 VERMONT * 7:30PM 14 VERMONT * 7PM	-		
18 at Maine * 3PM 21 MERRIMACK (NESN) * 7PM 24 UCONN * 7PM 30 PROVIDENCE * 7:30PM FEBRUARY 2 vs. Northeastern (BP,NESN) 8PM 6 at Merrimack * 7PM 9 vs. TBA (BP, NESN) 4:30/7:30 13 VERMONT * 7:30PM 14 VERMONT * 7PM			
21 MERRIMACK (NESN) * 7PM 24 UCONN * 7PM 30 PROVIDENCE * 7:30PM FEBRUARY 2 vs. Northeastern (BP,NESN) 8PM 6 at Merrimack * 7PM 9 vs. TBA (BP, NESN) 4:30/7:30 13 VERMONT * 7:30PM 14 VERMONT * 7PM			
24 UCONN * 7PM 30 PROVIDENCE * 7:30PM FEBRUARY 2 vs. Northeastern (BP,NESN) 8PM 6 at Merrimack * 7PM 9 vs. TBA (BP, NESN) 4:30/7:30 13 VERMONT * 7:30PM 14 VERMONT * 7PM			
30 PROVIDENCE * 7:30PM FEBRUARY 2 vs. Northeastern (BP,NESN) 8PM 6 at Merrimack * 7PM 9 vs. TBA (BP, NESN) 4:30/7:30 13 VERMONT * 7:30PM 14 VERMONT * 7PM			
FEBRUARY 2 vs. Northeastern (BP,NESN) 8PM 6 at Merrimack * 7PM 9 vs. TBA (BP, NESN) 4:30/7:30 13 VERMONT * 7:30PM 14 VERMONT * 7PM			
2 vs. Northeastern (BP,NESN) 8PM 6 at Merrimack * 7PM 9 vs. TBA (BP, NESN) 4:30/7:30 13 VERMONT * 7:30PM 14 VERMONT * 7PM			JUI IVI
6 at Merrimack * 7PM 9 vs. TBA (BP, NESN) 4:30/7:30 13 VERMONT * 7:30PM 14 VERMONT * 7PM			8PM
9 vs. TBA (BP, NESN) 4:30/7:30 13 VERMONT * 7:30PM 14 VERMONT * 7PM			
13 VERMONT * 7:30PM 14 VERMONT * 7PM	-		
14 VERMONT * 7PM			
	20		
27 at Notre Dame (NBCSN) * 7:35PM			
28 at Notre Dame (NBCSN) * 6:05PM	28		05PM



MARK MAJEWSKI SID (617) 552-2049 majewsma@bc.edu

Record: 28-8-4 (16-2-2 H	E - 1st)
OCTOBER 10 at Michigan 13 RENSSELAER 18 WISCONSIN 25 at Minnesota 27 at Minnesota	L 1-3 W 7-2 W 9-2 T+ 3-3 L 1-6
NOVEMBER 1 NORTHEASTERN * 2 at Northeastern * 8 at Boston University * 10 ARMY 14 at Massachusetts * 15 MASSACHUSETTS * 20 at Harvard 23 at Maine * 29 HOLY CROSS	W 4-2 W+ 4-3 W 5-1 W 11-0 W 2-1 T+ 2-2 W 5-1 L 1-5 L 4-5
DECEMBER 6 NEW HAMPSHIRE * 7 at New Hampshire * 27 vs. Bowling Green \$ 28 vs. Penn State \$	W 6-2 W 2-1 W 5-0 W 8-2
JANUARY 4 vs. Notre Dame (FP) * 10 PROVIDENCE * 11 at Brown 17 BOSTON UNIVERSITY * 18 MAINE * 21 at Merrimack * 25 at Penn State 31 at Providence *	W 4-3 W 5-2 T+ 3-3 W 6-4 W 7-2 W 4-1 W 3-2 W 2-0
FEBRUARY 3 vs. Boston University (B) 7 MERRIMACK * 10 vs. Northeastern (B) 14 at Vermont * 15 at Vermont * 21 UMASS LOWELL * 22 at UMass Lowell *	W 3-1 W 6-1 W 3-0 W 4-3 W 5-3 W 3-0 T+ 2-2
MARCH 1 NOTRE DAME * 14 NOTRE DAME (Q) 15 NOTRE DAME (Q) 16 NOTRE DAME (Q) 29 vs. Denver (N) 30 vs. UMass Lowell (N)	L+ 1-2 L 2-7 W 4-2 L 2-4 W 6-2 W 4-3
APRIL 10 vs. Union (F4)	L 4-6
+ overtime * Hockey East game \$ Pittsburgh Tournament (FP) at Fenway Park (B) Beanort at TD Garden	

(B) Beanpot at TD Garden (Q) Hockey East quarterfinal

(N) NCAA Regional at Worcester, Mass. (F4) Frozen Four at Philadelphia, Pa.

TWITTER

2013-14 PLAYER AND TEAM STATISTICS

A player in gray completed his Eagle career in 2013-14. ! - freshman

FO	RWARDS		All	Gan	nes			Leag	ue G	ame	s
No	Name	GP	G	Α	Р	+/-	GP	Ğ	Α	Р	+/-
13	Johnny Gaudreau	40	36	44	80	+42	20	18	18	36	+18
12	Kevin Hayes	40	27	38	65	+34	20	11	16	27	+11
24	Bill Arnold	40	14	39	53	+43	20	9	13	22	+17
23	Patrick Brown	40	15	15	30	+5	20	8	10	18	+6
19	Ryan Fitzgerald!	40	13	16	29	+8	20	4	9	13	+5
26	Austin Cangelosi!	40	10	16	26	+15	20	6	5	11	+8
14	Adam Gilmour!	40	7	13	20	+6	20	6	4	10	+5
11	Chris Calnan!	37	4	9	13	+12	19	2	5	7	+7
10	Danny Linell	34	1	12	13	-2	17	0	7	7	-2
27	Quinn Smith	40	2	9	11	-3	20	1	3	4	Ε
17	Destry Straight	25	6	5	11	+8	14	2	2	4	Ε
18	Michael Sit	39	5	2	7	-11	20	0	1	1	-4
9	Brendan Silk	38	3	3	6	-1	19	3	1	4	+2
22	Evan Richardson!	4	2	0	2	+1	1	0	0	0	-1
21	Matthew Gaudreau!	8	1	0	1	Ε	3	0	0	0	+1
20	Peter McMullen	1	0	1	1	+1					
15	Cam Spiro	1	0	0	0	-1	1	0	0	0	-1
DFI	FNSFMFN		ΔII	Gan	nes			ead	ue G	ame	s

DEI	FENSEMEN		ΑII	Gan	nes		L	eag	ue G	ame	s
No	Name	GP	G	Α	Р	+/-	GP	G	Α	Р	+/-
5	Michael Matheson	38	3	18	21	+18	18	0	12	12	+12
28	Scott Savage!	35	4	14	18	+13	16	2	6	8	+8
3	lan McCoshen!	35	5	8	13	+22	19	1	5	6	+11
4	Teddy Doherty	28	2	11	13	+13	15	1	6	7	+6
6	Steve Santini!	35	3	8	11	+26	18	1	6	7	+13
7	Isaac MacLeod	40	0	11	11	+7	20	0	4	4	Ε
8	Travis Jeke	2	1	2	3	+4					

GOALTENDERS

No	Name	Gms	Min	W-L-T	GA	GAA	Svs	SvPct
30	Thatcher Demko	24	1446:18	16-5-3	54	2.24	611	.919
	Hockey East games	11	666:56	9-1-1	15	1.35	271	.948
1	Brian Billett	17	916:22	12-3-1	37	2.42	427	.920
	Hockey East games	9	526:31	7-1-1	24	2.73	251	.913
29	Brad Barone	4	53:59	0-0-0	2	2.22	27	.931
	Hockey East games	1	20:00	0-0-0	1	3.00	7	.875

Team Offense: 4.10 GPG overall (3.75 GPG in Hockey East – ranked 1st)
Team Defense: 2.35 GAPG overall (2.00 GAPG in Hockey East – ranked 1st)
Power Play: 24.3% overall (24.7% in Hockey East – ranked 1st)
Penalty Kill: 89.9% overall (91.7% in Hockey East – ranked 1st)

Boston College (History in Hockey East play)

Season	HEA Record	HEA Tourney	Season	HEA Record	HEA Tourney
1984-85	24-9-1 (1st)	Runner-up	1999-00	15-8-1 (3rd)	Runner-up
1985-86	23-9-2 (1st)	Runner-up	2000-01	17-5-2 (1st)	Won Title
1986-87	26-6-0 (1st)	Won Title	2001-02	10-13-1 (6th)	Quarterfinals
1987-88	10-14-2 (5th)	Quarterfinals	2002-03	16-6-2 (T-1st)	Semifinals
1988-89	16-6-4 (1st)	Runner-up	2003-04	17-4-3 (1st)	Quarterfinals
1989-90	15-6-0 (1st)	Won Title	2004-05	14-3-7 (1st)	Won Title
1990-91	16-5-0 (1st)	Quarterfinals	2005-06	17-8-2 (T-2nd)	Runner-up
1991-92	10-9-2 (5th)	Semifinals	2006-07	18-8-1 (2nd)	Won Title
1992-93	6-15-3 (7th)	Quarterfinals	2007-08	11-9-7 (4th)	Won Title
1993-94	7-12-5 (6th)	Quarterfinals	2008-09	11-11-5 (6th)	Semifinals
1994-95	8-14-2 (8th)	First round	2009-10	16-8-3 (2nd)	Won Title
1995-96	12-10-2 (5th)	Quarterfinals	2010-11	20-6-1 (1st)	Won Title
1996-97	9-12-3 (6th)	Semifinals	2011-12	19-7-1 (1st)	Won Title
1997-98	15-5-4 (2nd)	Won Title	2012-13	15-9-3 (2nd)	Semifinals
1998-99	15-7-2 (3rd)	Won Title	2013-14	16-2-2 (1st)	Quarterfinals

2014-15 BU TERRIERS

NO	FRESHMEN - JULY 15					
No.	Name	CI.	Pos.	Ht.	Wt.	Hometown
1	Anthony Moccia	Sr.	G	5-8	160	Medford, Massachusetts
2	Ahti Oksanen	Jr.	D	6-3	209	Kirkkonummi, Finland
3	T.J. Ryan	So.	D	6-0	189	West Newton, Massachusetts
4	Brandon Hickey	Fr.	D	6-2	190	Leduc, Alberta
5	Matt Grzelcyk	Jr.	D	5-9	176	Charlestown, Massachusetts
7	Cason Hohmann	Sr.	F	5-9	166	Arlington, Texas
9	Jack Eichel	Fr.	F	6-1	194	North Chelmsford, Massachusetts
10	Danny O'Regan	Jr.	F	5-10	177	Needham, Massachusetts
11	Mike Moran	Jr.	F	6-1	204	Marshfield, Massachusetts
12	Chase Phelps	Fr.	F	6-1	181	Edina, Minnesota
13	Nikolas Olsson	Fr.	F	6-0	205	Escondido, California
14	Dillon Lawrence	So.	F	6-3	200	Toronto, Ontario
15	Nick Roberto	So.	F	5-10	176	Wakefield, Massachusetts
16	John MacLeod	Fr.	D	6-1	203	Dracut, Massachusetts
17	Evan Rodrigues	Sr.	F		176	Etobicoke, Ontario
18	Kevin Duane	So.	F	6-5	218	New Canaan, Connecticut
19	Robbie Baillargeon	So.	F	6-0	185	Enfield, Connecticut
21	Matt Lane	Jr.	F	5-10	176	Rochester, New York
22	Tommy Kelley	So.	F	5-10	186	Natick, Massachusetts
25	Brandon Fortunato	Fr.	D	5-10	150	North Hills, New York
26	A.J. Greer	Fr.	F	6-3	205	Montreal, Quebec
27	Doyle Somerby	So.	D	6-5	223	Marblehead, Massachusetts
28	J.J. Piccinich	Fr.	F	6-0	184	Paramus, New Jersey
29	Matt O'Connor	Jr.	G	6-6	204	Toronto, Ontario
30	Connor LaCouvee	Fr.	G	6-0	196	Qualicum Beach, British Columbia

Head Coach: David Quinn (Boston University '89)

Associate Head Coach: Steve Greeley (Boston University '04)

Assistant Coaches: Mike Geragosian (Lowell '75), Albie O'Connell (Boston University '99)

BOSTON UNIVERSITY

Location: Boston, Massachusetts **Undergraduate Enrollment: 15,970**

Home Arena: Agganis Arena

Interim Athletics Director: Drew Marrochello First Season in Hockey East: 1984-85 **Best HE Reg. Season Finish:** 1st (8 times) **Best HE Tourney Finish:** 1st (7 times)

('86, '91, '94, '95, '97, '06, '09)



GOTERRIERS.COM

@TERRIERHOCKEY

2014-15 STATS

MEDIA GUIDE

BUY TICKETS



DAVID QUINN HEAD COACH (617) 353-4639

2014-15 SCHEDULE

* Hockey East game • All times Eastern **OCTOBER** ST. THOMAS (NB) (Exh) 10 at Massachusetts 7PM US NAT'L U18 TEAM (Exh) 7PM 18 24 MICHIGAN STATE 7PM 25 **MICHIGAN** 7PM 31 at Providence * 7PM **NOVEMBER** PROVIDENCE * 7:05PM at Boston College (NBCSN) 8PM 8 7PM UCONN ' 7:30PM 14 at Maine * MAINE ' 21 7:30PM 22 at UConn * 7PM 25 HARVARD 7PM 28 7PM COLGATE 29 COLGATE 4PM 30 at Dartmouth 4PM **DECEMBER** at Merrimack * 7PM 6 MERRIMACK 7PM 13 at Rensselaer 7PM US NAT'L JR TEAM (Exh) 19 7:30PM **JANUARY** UNION (NBCSN) 7PM 9 7PM at Wisconsin 7PM 10 at Wisconsin 7PM BOSTON COLLEGE (NESN) * UMASS LOWELL 2PM 18 23 at Vermont 7PM at Vermont * 7PM 24 30 MASSACHUSETTS * 7PM **FEBRUARY** vs. Harvard (BP,NESN) 5PM 6 at UMass Lowell ' 7:15PM vs. TBA (BP, NESN) 4:30/7:30 9 13 **NEW HAMPSHIRE (NESN)** 7PM 7PM 14 at New Hampshire 20 NOTRE DAME 7PM 21 NOTRE DAME 7PM 27 7PM NORTHEASTERN ³ 7PM at Northeastern '



BRIAN KELLEY SID (617) 353-2872 bkelley@bu.edu

Record: 10-21-4 (5-12-3 HE - 9th) **OCTOBER** MASSACHUSETTS * 11 3-2 1-3 **HOLY CROSS** 12 18 RENSSELAER 7-3 1-2 W 19 WISCONSIN 25 at Michigan at Michigan State 1-3 **NOVEMBER** PROVIDENCE * 4-3 at Providence * 1-3 BOSTON COLLEGE * 1-5 0-7 at Maine ' 17 **UCONN** W 4-1 NORTH DAKOTA 3-1 22 23 NORTH DAKOTA vs. Cornell (at MSG) at Merrimack * 2-3 MERRIMACK ¹ 1-1 **BENTLEY** 1-4 **JANUARY** 4-7 at Harvard DARTMOUTH 2-4 vs. Maine (FP) * 3-7 11 at Boston College * 4-6 18 at UMass Lowell * 1-3 W **VERMONT** 24 4-2 VERMONT * 25 2-6 31 at Massachusetts 3-3 **FEBRUARY** vs. Boston College (B) UMASS LOWELL 2-2 2-6 10 vs. Harvard (B) at New Hampshire * 3-4 17 NEW HAMPSHIRE * 1-3 0-2 0-2 21 at Notre Dame ' at Notre Dame * 22 4-1 NORTHEASTERN * **MARCH** at Northeastern * W 4-2 2-3 at Notre Dame (1) + overtime * Hockey East game

- (FP) at Fenway Park
- (B) Beanpot at TD Garden (1) Hockey East 1st round playoff

TWITTER

2013-14 PLAYER AND TEAM STATISTICS

A player in gray completed his Terrier career in 2013-14. ! - freshman

RWARDS		ΑII	Gan	nes			L	.eag	ue G	ame	mes		
Name	GP	G	Α	Р	+/-	(GP	G	Α	Р	+/-		
Robbie Baillargeon!	35	10	17	27	-3	:	20	3	11	14	-6		
Danny O'Regan	35	10	12	22	-19	:	20	6	5	11	-12		
Cason Hohmann	30	9	10	19	-14		18	4	4	8	-12		
Nick Roberto!	33	7	11	18	-10		19	3	8	11	-1		
Matt Lane	34	7	9	16	-5		19	4	3	7	-3		
Evan Rodrigues	31	5	9	14	-8		17	3	4	7	-4		
Kevin Duane!	32	6	4	10	-2		18	3	2	5	+1		
Mike Moran	31	5	3	8	-6		17	3	3	6	-3		
Brendan Collier!	28	1	3	4	+1		18	1	3	4	+3		
Tommy Kelley!	32	2	1	3	-13		19	2	1	3	-10		
Matt Ronan	23	1	1	2	-4		16	1	1	2	-2		
Dillon Lawrence!	34	1	0	1	-10		19	0	0	0	-5		
Sam Kurker	12	1	0	1	-2		5	1	0	1	-1		
Jake Moscatel	20	0	0	0	-8		10	0	0	0	-5		
	Robbie Baillargeon! Danny O'Regan Cason Hohmann Nick Roberto! Matt Lane Evan Rodrigues Kevin Duane! Mike Moran Brendan Collier! Tommy Kelley! Matt Ronan Dillon Lawrence! Sam Kurker	Robbie Baillargeon! 35 Danny O'Regan 35 Cason Hohmann 30 Nick Roberto! 33 Matt Lane 34 Evan Rodrigues 31 Kevin Duane! 32 Mike Moran 31 Brendan Collier! 28 Tommy Kelley! 32 Matt Ronan 23 Dillon Lawrence! 34 Sam Kurker 12	Name GP G Robbie Baillargeon! 35 10 Danny O'Regan 35 10 Cason Hohmann 30 9 Nick Roberto! 33 7 Matt Lane 34 7 Evan Rodrigues 31 5 Kevin Duane! 32 6 Mike Moran 31 5 Brendan Collier! 28 1 Tommy Kelley! 32 2 Matt Ronan 23 1 Dillon Lawrence! 34 1 Sam Kurker 12 1	Name GP G A Robbie Baillargeon! 35 10 17 Danny O'Regan 35 10 12 Cason Hohmann 30 9 10 Nick Roberto! 33 7 11 Matt Lane 34 7 9 Evan Rodrigues 31 5 9 Kevin Duane! 32 6 4 Mike Moran 31 5 3 Brendan Collier! 28 1 3 Tommy Kelley! 32 2 1 Matt Ronan 23 1 1 Dillon Lawrence! 34 1 0 Sam Kurker 12 1 0	Name GP G A P Robbie Baillargeon! 35 10 17 27 Danny O'Regan 35 10 12 22 Cason Hohmann 30 9 10 19 Nick Roberto! 33 7 11 18 Matt Lane 34 7 9 16 Evan Rodrigues 31 5 9 14 Kevin Duane! 32 6 4 10 Mike Moran 31 5 3 8 Brendan Collier! 28 1 3 4 Tommy Kelley! 32 2 1 3 Matt Ronan 23 1 1 2 Dillon Lawrence! 34 1 0 1 Sam Kurker 12 1 0 1	Name GP G A P 4/- Robbie Baillargeon! 35 10 17 27 -3 Danny O'Regan 35 10 12 22 -19 Cason Hohmann 30 9 10 19 -14 Nick Roberto! 33 7 11 18 -10 Matt Lane 34 7 9 16 -5 Evan Rodrigues 31 5 9 14 -8 Kevin Duane! 32 6 4 10 -2 Mike Moran 31 5 3 8 -6 Brendan Collier! 28 1 3 4 +1 Tommy Kelley! 32 2 1 3 -13 Matt Ronan 23 1 1 2 -4 Dillon Lawrence! 34 1 0 1 -10 Sam Kurker 12 1 0 1	Name GP G A P 4/- C Robbie Baillargeon! 35 10 17 27 -3 Danny O'Regan 35 10 12 22 -19 Cason Hohmann 30 9 10 19 -14 Nick Roberto! 33 7 11 18 -10 Matt Lane 34 7 9 16 -5 Evan Rodrigues 31 5 9 14 -8 Kevin Duane! 32 6 4 10 -2 Mike Moran 31 5 3 8 -6 Brendan Collier! 28 1 3 4 +1 Tommy Kelley! 32 2 1 3 -13 Matt Ronan 23 1 1 2 -4 Dillon Lawrence! 34 1 0 1 -10 Sam Kurker 12 1 0	Name GP G A P 4/- GP Robbie Baillargeon! 35 10 17 27 -3 20 Danny O'Regan 35 10 12 22 -19 20 Cason Hohmann 30 9 10 19 -14 18 Nick Roberto! 33 7 11 18 -10 19 Matt Lane 34 7 9 16 -5 19 Evan Rodrigues 31 5 9 14 -8 17 Kevin Duane! 32 6 4 10 -2 18 Mike Moran 31 5 3 8 -6 17 Brendan Collier! 28 1 3 4 +1 18 Tommy Kelley! 32 2 1 3 -13 19 Matt Ronan 23 1 1 2 -4 16 Dillon Lawr	Name GP G A P 4/- GP G Robbie Baillargeon! 35 10 17 27 -3 20 3 Danny O'Regan 35 10 12 22 -19 20 6 Cason Hohmann 30 9 10 19 -14 18 4 Nick Roberto! 33 7 11 18 -10 19 3 Matt Lane 34 7 9 16 -5 19 4 Evan Rodrigues 31 5 9 14 -8 17 3 Kevin Duane! 32 6 4 10 -2 18 3 Mike Moran 31 5 3 8 -6 17 3 Brendan Collier! 28 1 3 4 +1 18 1 Tommy Kelley! 32 2 1 3 -13 19 2 <td>Name GP G A P +/- GP G A Robbie Baillargeon! 35 10 17 27 -3 20 3 11 Danny O'Regan 35 10 12 22 -19 20 6 5 Cason Hohmann 30 9 10 19 -14 18 4 4 Nick Roberto! 33 7 11 18 -10 19 3 8 Matt Lane 34 7 9 16 -5 19 4 3 Evan Rodrigues 31 5 9 14 -8 17 3 4 Kevin Duane! 32 6 4 10 -2 18 3 2 Mike Moran 31 5 3 8 -6 17 3 3 Tommy Kelley! 32 2 1 3 -13 19 2 1<</td> <td>Name GP G A P +/- GP G A P Robbie Baillargeon! 35 10 17 27 -3 20 3 11 14 Danny O'Regan 35 10 12 22 -19 20 6 5 11 Cason Hohmann 30 9 10 19 -14 18 4 4 8 Nick Roberto! 33 7 11 18 -10 19 3 8 11 Matt Lane 34 7 9 16 -5 19 4 3 7 Evan Rodrigues 31 5 9 14 -8 17 3 4 7 Kevin Duane! 32 6 4 10 -2 18 3 2 5 Mike Moran 31 5 3 8 -6 17 3 3 4</td>	Name GP G A P +/- GP G A Robbie Baillargeon! 35 10 17 27 -3 20 3 11 Danny O'Regan 35 10 12 22 -19 20 6 5 Cason Hohmann 30 9 10 19 -14 18 4 4 Nick Roberto! 33 7 11 18 -10 19 3 8 Matt Lane 34 7 9 16 -5 19 4 3 Evan Rodrigues 31 5 9 14 -8 17 3 4 Kevin Duane! 32 6 4 10 -2 18 3 2 Mike Moran 31 5 3 8 -6 17 3 3 Tommy Kelley! 32 2 1 3 -13 19 2 1<	Name GP G A P +/- GP G A P Robbie Baillargeon! 35 10 17 27 -3 20 3 11 14 Danny O'Regan 35 10 12 22 -19 20 6 5 11 Cason Hohmann 30 9 10 19 -14 18 4 4 8 Nick Roberto! 33 7 11 18 -10 19 3 8 11 Matt Lane 34 7 9 16 -5 19 4 3 7 Evan Rodrigues 31 5 9 14 -8 17 3 4 7 Kevin Duane! 32 6 4 10 -2 18 3 2 5 Mike Moran 31 5 3 8 -6 17 3 3 4		

DE		All	Gan	nes		L	.eag	ue G	ame	s	
No	Name	GP	G	Α	Р	+/-	GP	G	Α	Р	+/-
2	Ahti Oksanen	35	7	17	24	-13	20	4	8	12	-10
13	Garrett Noonan	34	4	16	20	-12	19	2	5	7	-8
5	Matt Grzelcyk	19	3	8	11	-7	7	1	1	2	-4
27	Doyle Somerby!	34	1	3	4	-12	20	1	2	3	-6
4	Patrick MacGregor	35	0	4	4	-18	20	0	3	3	-8
23	Dalton MacAfee!	31	0	3	3	-3	18	0	2	2	Ε
3	T.J. Ryan!	24	1	1	2	-5	13	1	1	2	-2

GOALTENDERS

		12:2:12:10							
J	No	Name	Gms	Min	W-L-T	GA	GAA	Svs	SvPct
	31	Sean Maguire	16	867:53	3-12-0	42	2.90	478	.919
		Hockey East games	11	605:06	3-7-0	27	2.68	349	.928
1	29	Matt O'Connor	22	1224:49	7-9-4	59	2.89	678	.920
		Hockey East games	11	596:48	2-5-3	33	3.32	318	.906
	1	Anthony Moccia	2	6:00	0-0-0	1	10.00	2	.667
		Hockey East games	1	3:46	0-0-0	0	0.00	1	1.000

Team Offense: 2.31 GPG overall (2.15 GPG in Hockey East – ranked tied for 8th) Team Defense: 3.23 GAPG overall (3.30 GAPG in Hockey East – ranked 10th)

Power Play: 17.2% overall (12.0% in Hockey East - ranked 8th) Penalty Kill: 84.0% overall (82.2% in Hockey East - ranked 9th)

Boston University (History in Hockey East play)

Season	HEA Record	HEA Tourney	Season	HEA Record	HEA Tourney
1984-85	19-11-4 (2nd)	3rd place	1999-00	15-3-6 (1st)	Semifinals
1985-86	20-11-3 (2nd)	Won title	2000-01	9-12-3 (6th)	Quarterfinals
1986-87	15-14-3 (4th)	Quarterfinals	2001-02	15-6-3 (T-2nd)	Semifinals
1987-88	11-12-3 (3rd)	Quarterfinals	2002-03	13-10-1 (T-4th)	Runner-up
1988-89	10-15-1 (5th)	Quarterfinals	2003-04	6-13-5 (8th)	Semifinals
1989-90	12-7-2 (3rd)	Semifinals	2004-05	15-5-4 (T-2nd)	Semifinals
1990-91	13-6-2 (3rd)	Won title	2005-06	17-7-3 (1st)	Won title
1991-92	11-6-4 (t-2nd)	Quarterfinals	2006-07	13-6-8 (3rd)	Semifinals
1992-93	18-5-1 (2nd)	Runner-up	2007-08	15-9-3 (2nd)	Semifinals
1993-94	21-3-0 (1st)	Won title	2008-09	18-5-4 (1st)	Won title
1994-95	16-5-3 (T-1st)	Won title	2009-10	13-12-2 (T-3rd)	Semifinals
1995-96	17-5-2 (1st)	3rd place	2010-11	15-6-6 (3rd)	Quarterfinals
1996-97	16-4-4 (T-1st)	Won title	2011-12	17-9-1 (T-2nd)	Semifinals
1997-98	18-4-2 (1st)	Quarterfinals	2012-13	15-10-2 (3rd)	Runner-Up
1998-99	8-13-3 (5th)	Quarterfinals	2013-14	5-12-3 (9th)	First round

2014-15 UCONN HUSKIES

No. 1 2	Name Tom Comunale Derek Pratt	CI. Sr. Fr.	Pos. G D	Ht. 5-11 6-1	Wt. 175	Hometown Seven Fields, Pennsylvania
3		So.	D	6-1	185 197	Mount Hermon, Mass.
	Ryan Segalla Kyle Huson	30. Jr.	D		215	Rockland, Massachusetts
4 5	Jacob Poe	Sr.	D	6-3	210	Parker, Colorado Arlington, Texas
6	Johnny Austin	Fr.	D	5-9	195	St. Louis Park, Minnesota
7	Joona Kunnas	So.	D	6-3		
8		Fr.	F	5-10		Vantaa, Finland
9	Spencer Naas	гг. Jr.	F	6-0	185 188	Minnetonka, Minnesota
10	Shawn Pauly Jesse Schwartz	Jr. Fr.	F	6-0		Bellingham, Washington Toronto, Ontario
11	Corey Ronan	Fr.	F	5-7	175	Franklin, Massachusetts
13	Brent Norris	So.	-	5-7 5-9	190	Ottawa, Ontario
14	Will Golonka	Fr.	F	5-11		Carlisle, Massachusetts
15	Brad Smith	Sr.	F	5-11	179	Trenton, Michigan
17	Ryan Tyson	Sr.		5-10		Harleysville, Pennsylvania
	Trevor Gerling	Sr.	-	6-0		Seattle, Washington
19	Evan Richardson	So.		5-8	175	Nanaimo, British Columbia
21	Jeff Wight	Fr.	F	6-2	195	Coquitlam, British Columbia
22	David Drake	Fr.	D	6-4		Naperville, Illinois
23	Kasperi Ojantakanen	Fr.	F	5-11	170	Helsinki, Finland
24	Patrick Kirtland	Jr.	F	6-0	195	Rocky Hill, Connecticut
27	Cody Sharib	Sr.	F	6-2		Needham, Massachusetts
28	Joey Ferriss	Jr.	F	6-1	185	Novi, Michigan
31		So.		5-11		
33	Robby Nichols Tyler Cooke	30. Jr.	D	5-11 6-1		Dallas, Texas Warwick, Rhode Island
35	Steve Thulin	Jr. Fr.	G	6-3	170	North Reading, Massachusetts
33	Sieve IIIuiiii	11.	u	0-3	1/0	mortii Neauliig, massaciiusells

Head Coach: Mike Cavanaugh

Assistant Coaches: Joe Pereira (Boston University '11), Mike Souza (New Hampshire '00), Andrew Raycroft

UNIVERSITY OF CONNECTICUT

Location: Storrs, Connecticut
Undergraduate Enrollment: 22,301
Home Arena: XL Center (Hartford, Conn.)
Athletics Director: Warde Manuel
First Season in Hockey East: 2014-15
Best Regular Season Finish: –
Hockey East Tournament Titles: –



UCONNHUSKIES.COM

@UCONNMHOC

2014-15 STATS

MEDIA GUIDE

BUY TICKETS



MIKE CAVANAUGH HEAD COACH (860) 486-2946

2014-15 SCHEDULE

* Hockey East game • All times Eastern									
OCT	OBER								
5	DALHOUSIE (Exh)	2PM							
10	at Penn State	7PM							
11	at Penn State	3PM							
18	at Merrimack *	7PM							
21	at Quinnipiac	7PM							
25	at Vermont *	7:05PM							
31	vs. Merrimack	4:30PM							
NOV	<u>EMBER</u>								
2	vs. Yale/Princeton	TBD							
5	BOSTON COLLEGE *	7PM							
8	at Boston University *	7PM							
14		7:05PM							
18	RENSSELAER	7PM							
21	VERMONT *	7PM							
22	BOSTON UNIVERSITY *	7PM							
29	at Brown	4PM							
	EMBER	7014							
3 27	at UMass Lowell * vs. Union	7PM 7:30PM							
28									
	UARY	eart IDA							
2	at Massachusetts *	7PM							
6	COLORADO COLLEGE	71 M							
9	at Army	71 M							
10	UMASS LOWELL *	4PM							
16	at Notre Dame (NBCSN) *	7:35PM							
18	NOTRE DAME *	2:05PM							
24	at Boston College *	7PM							
27	MERRIMACK *	7PM							
30	at Maine *	7PM							
FEBI	RUARY								
1	MAINE *	2PM							
4	PROVIDENCE *	7PM							
7	at Providence *	7PM							
13		7PM							
14		3:15PM							
20	NEW HAMPSHIRE *	7PM							
21	at New Hampshire (NESN) *	7PM							
27	MASSACHUSETTS *	7PM							



BILL PETERSON SID (860) 486-9109 william.peterson@uconn.edu

Record: 18-14-4 (15-9-3 AHA - 3rd) **OCTOBER** at Minnesota State 18 at Minnesota State 19 1-6 25 2-2 **NOVEMBER ARMY** 4-2 4-2 4-3 SACRED HEART **HOLY CROSS BENTLEY** 0-3 15 17 at Boston University 1-4 W 8-1 23 at American International 29 1-3 at Canisius at Canisius **DECEMBER** NIAGARA 3-2 6 2-1 W **NIAGARA** SACRED HEART ^ 0-3 MASSACHUSETTS ^ 2-1 **JANUARY** RIT 4 RIT 6-2 ROBERT MORRIS 5-1 9 ROBERT MORRIS 1-6 2-2 3-3 3-2 17 at Mercyhurst 18 at Mercyhurst 24 at American International 2-1 25 AMERICAN INTERNATIONAL W 5-3 31 at Air Force **FEBRUARY** at Air Force 1-3 3-0 **BENTLEY** L W at Bentley 1-4 3-2 1-3 5-0 11 at Providence **HOLY CROSS** at Holy Cross 15 3-4 $_{\text{W}}^{\text{L}}$ 21 ARMY 22 at Army 3-1 at Sacred Heart **MARCH** at Sacred Heart 1-2 ROBERT MORRIS (Q) 0-3 L ROBERT MORRIS (Q) 2-3 + overtime ^ UConn Hockey Classic

(Q) Atlantic Hockey quarterfinal

2013-14 PLAYER AND TEAM STATISTICS

A player in gray completed his Husky career in 2013-14. ! – freshman

FOI	RWARDS		ΑII	Gan	nes		L	.eag	ue G	ame	s
No	Name	GP	G	Α	Р	+/-	GP	G	Α	Р	+/-
16	Billy Latta	35	13	13	26	-16	27	8	12	20	-11
23	Brant Harris	30	11	15	26	+11	25	10	15	25	+14
19	Jordan Sims	36	7	15	22	-4	27	5	11	16	-2
9	Shawn Pauly	36	9	12	21	+5	27	9	10	19	+7
18	Trevor Gerling	36	9	11	20	+3	27	8	11	19	+6
13	Brent Norris!	28	9	10	19	+2	22	9	8	17	+5
24	Patrick Kirtland	34	6	9	15	+11	27	4	8	12	+7
17	Ryan Tyson	35	4	5	9	-2	26	2	4	6	Ε
27	Cody Sharib	27	3	5	8	-1	19	3	5	8	+5
28	Joey Ferriss	35	3	5	8	+1	26	3	3	6	-1
12	Tyler Bouchard	26	4	3	7	-6	18	3	2	5	-2
21	Sean Gaffney!	33	3	3	6	-5	25	3	1	4	-3
10	Brett Skibba !	22	1	4	5	-3	15	1	2	3	-2
15	Brad Smith	20	0	0	0	-3	13	0	0	0	-2
11	Joe Birmingham	1	0	0	0	Ε					

DEF	ENSEMEN	All Games						League Games					
No	Name	GP	G	Α	Р	+/-	GF	G	Α	Р	+/-		
5	Jacob Poe	30	4	11	15	+10	23	3	8	11	+10		
3	Ryan Segalla!	34	1	13	14	-3	25	1	12	13	Ε		
7	Joona Kunnas !	32	2	11	13	+1	26	2	9	11	+2		
4	Kyle Huson	36	1	5	6	-3	27	1	3	4	+1		
33	Tyler Cooke	36	1	4	5	-3	27	0	3	3	+1		
6	Ben Oskroba	13	0	2	2	+3	11	0	2	2	+1		
2	Christian Neumann!	10	0	1	1	+4	9	0	1	1	+4		
26	Kevin Tuohy	13	0	1	1	+2	10	0	1	1	+3		
25	Chris Bond	10	0	0	0	-2	4	0	0	0	E		

GOALTENDERS

No	Name	Gms	Min	W-L-T	GA	GAA	Svs	SvPct
30	Matt Grogan	26	1479:15	10-12-2	61	2.47	730	.923
	League games only	20	1118:47	9-8-1	43	2.31	488	.919
31	Robby Nichols	13	690:53	8-2-2	22	1.91	337	.939
	League games only	10	510:53	6-1-2	16	1.88	239	.937

Team Offense: 2.53 GPG overall Team Defense: 2.39 GAPG overall

Power Play: 17.5% overall Penalty Kill: 82.5% overall

UConn (History in league play)

۱۱
d) Semifinals
th) Won title
th) Quarterfinals
h) Semifinals
h) Did not qualify

Season	AHA Record	AHA Tourney
2003-04	9-10-5 (5th)	Quarterfinals
2004-05	10-12-2 (6th)	Quarterfinals
2005-06	9-18-1 (6th)	Semifinals
2006-07	15-11-2 (4th)	Semifinals
2007-08	11-14-3 (T-6th)	Quarterfinals
2008-09	8-18-2 (9th)	First round
2009-10	6-19-3 (9th)	Quarterfinals
2010-11	13-12-2 (6th)	Semifinals
2011-12	12-12-3 (8th)	Quarterfinals
2012-13	14-10-3 (4th)	Semifinals
2013-14	15-9-3 (T-3rd)	Quarterfinals

2014-15 MAINE BLACK BEARS

2 4 5 10 11 12 13 14 17 21 22 25 27 28 29 30 31 36 39 44 47 59	Name Dan Renouf Jake Rutt Andrew Cerretani Ben Hutton Steven Swavely Bill Norman Nolan Vesey Cedric Lacroix Andrew Tegeler Cam Brown Stu Higgins Eric Schurhamer Jack Musil Will Merchant Connor Leen Sean Romeo Nik Nugnes Matt Morris Liam Pecararo Conor Riley Mark Hamilton Brady Campbell	So. Sr. Jr. Jr. Fr. So. Sr. Sr. Jr. Sr. Fr. Fr. Jr. Fr. Fr. Jr. Fr. So. Fr. So.	Pos. D D F D F F F F F D F F F G G G F D D F	Ht. 6-2 6-2 5-10 6-3 6-1 5-10 6-1 6-3 5-10 6-3 5-11 6-0 6-3 5-11	190 180 190 165 165 200 185 164 185 220 180	Hometown Pickering, Ontario Scarborough, Maine Pelham, New Hampshire Prescott, Ontario Reading, Pennsylvania Stockholm, Sweden North Reading, Massachusetts Shefford, Quebec Sewell, New Jersey Natick, Massachusetts Troy, Michigan St. Paul, Minnesota Hull, England Eagan, Minnesota Chester, New York Cary, North Carolina West Barnstable, Massachusetts Ridgewood, New Jersey Canton, Massachusetts Massena, New York Winthrop, Massachusetts Blenheim, Ontario
44	Conor Riley	Jr.	D	6-0	185	Massena, New York

Head Coach: Red Gendron Associate Head Coach: Jay Leach

Assistant Coaches: Ben Guite (Maine '00), Ray Jean

UNIVERSITY OF MAINE

Location: Orono, Maine

Undergraduate Enrollment: 11,247

Home Arena: Alfond Arena
Athletics Director: Karlton Creech
First Season in Hockey East: 1984-85
Best HE Reg. Season Finish: 1st (3 times)
Best HE Tourney Finish: 1st (5 times)

(1989, 1992, 1993, 2000, 2004)



GOBLACKBEARS.COM @MAINEICEHOCKEY 2014-15 STATS MEDIA GUIDE BUY TICKETS



Red Gendron Head Coach (207) 581-1106

2014-15 SCHEDULE

* Hockey East game • All times Eastern

ост	OBER	
5	NEW BRUNSWICK (Exh)	4PM
10	at Alaska Anchorage	12AM
11	vs. Alaska	8PM
17	UNION	7:30PM
18	UNION	7PM
24	ALASKA ANCHORAGE	7PM
25	ALASKA ANCHORAGE	7PM
31	MASSACHUSETTS *	7PM
	/EMBER	
1	MASSACHUSETTS *	7:05PM
7	at Vermont *	7:05PM
8	at Vermont *	7:05PM
14	BOSTON UNIVERSITY *	7:30PM
21	at Boston University *	7:30PM
22	at Boston College *	7PM
28	VERMONT	7PM
29	VERMONT	7PM
DEC	EMBER	
6	at UMass Lowell *	8PM
12	at New Hampshire	7PM
13	NEW HAMPSHIRE	7PM
	<u>UARY</u>	
2	CANISIUS	7PM
3	CANISIUS	7PM
9	at Massachusetts	7PM
10	at Massachusetts	7PM
16	UMASS LOWELL *	7PM
18	BOSTON COLLEGE *	3PM
23	NEW HAMPSHIRE *	7PM
24	at New Hampshire*	7PM
30	UCONN	7:30PM
	RUARY	
1	at UConn *	2PM
6	NOTRE DAME (NESN) *	7:05PM
7	NOTRE DAME *	7:05PM
13	at Merrimack *	7PM
14	at Merrimack *	7PM
20	NORTHEASTERN *	7:30PM
21	NORTHEASTERN *	7PM
27	at Providence *	7PM
28	at Providence *	7PM



LAURA REED SID (207) 581-3646 laura.reed@maine.edu

Record: 16-15-4 (9-8-3 HE - 6th)

OCTOBER 11 at St. Lawrence 12 at St. Lawrence 19 BENTLEY 25 MASSACHUSETTS 26 MASSACHUSETTS	L U W W+	1-3 2-5 2-1 3-2 8-4
NOVEMBER 1 at Massachusetts * 2 at Massachusetts * 8 VERMONT * 9 VERMONT * 15 BOSTON UNIVERSITY * 23 BOSTON COLLEGE * 29 at Vermont 30 at Vermont	T+ L W L W L L	1-1 1-2 2-0 3-4 7-0 5-1 2-3 2-5
DECEMBER 7 UMASS LOWELL * 13 AMERICAN INT'L 14 AMERICAN INT'L 28 vs. Princeton # 29 vs. Cornell #	W W W T+	4-2 7-1 5-1 4-0 1-1
JANUARY 3 at Quinnipiac 11 vs. Boston University (FP) * 17 at UMass Lowell * 18 at Boston College * 24 at New Hampshire * 25 NEW HAMPSHIRE *	L W T+ L W	1-2 7-3 1-1 2-7 2-3 4-2
FEBRUARY 7 at Notre Dame * 8 at Notre Dame * 14 MERRIMACK * 15 MERRIMACK * 21 at Northeastern * 22 at Northeastern * 28 PROVIDENCE *	W L W W T+ L	2-1 2-3 2-1 3-2 4-4 3-4 2-4
MARCH 1 PROVIDENCE * 8 MERRIMACK (1) 14 at Providence (Q) 15 at Providence (Q)	L W L	2-3 2-0 1-3 2-4

- + overtime * Hockey East game
- # Florida College Classic at Estero, Fla. (FP) at Fenway Park
- (1) Hockey East 1st round playoff
- (Q) Hockey East Quarterfinal

2013-14 PLAYER AND TEAM STATISTICS

A player in gray completed his Black Bear career in 2013-14. ! - freshman

FO		All Games					League Games				
No	Name	GP	G	Α	Р	+/-	GP	G	Α	Р	+/-
94	Devin Shore	35	14	29	43	+13	20	8	18	26	+9
29	Connor Leen	34	6	17	23	+3	19	4	8	12	-1
11	Steven Swavely	31	10	10	20	+11	16	3	6	9	+6
24	Mark Anthoine	35	9	11	20	+12	20	3	6	9	+7
21	Cam Brown!	35	4	15	19	+6	20	2	10	12	+5
7	Ryan Lomberg	34	11	7	18	+5	19	8	5	13	+6
89	Blaine Byron!	32	8	8	16	Ε	19	5	2	7	-1
88	Brian Morgan!	34	5	7	12	+2	20	3	4	7	+2
22	Stu Higgins	20	6	4	10	+3	10	1	2	3	-2
91	Josh Henke!	21	1	7	8	+6	11	0	4	4	+4
18	Jon Swavely	35	3	3	6	-2	20	3	2	5	-5
5	Andrew Cerretani	17	1	1	2	-4	11	1	0	1	-3
59	Brady Campbell!	21	0	1	1	-4	14	0	1	1	-2
28	Will Merchant	25	1	0	1	-7	13	1	0	1	-2

DE		All Games				League Games					
No	Name	GP	G	Α	Р	+/-	GP	G	Α	Р	+/-
10	Ben Hutton	35	15	14	29	+8	20	12	7	19	+5
2	Dan Renouf!	34	1	10	11	+11	20	0	3	3	+2
25	Eric Schurhamer!	27	3	7	10	+10	15	2	6	8	+3
16	Brice O'Connor	34	2	7	9	-4	20	2	4	6	-4
4	Jake Rutt	33	1	6	7	+4	19	0	2	2	+3
12	Bill Norman	20	1	6	7	+5	13	1	6	7	+6
44	Conor Riley	35	0	5	5	+12	20	0	3	3	+5
6	Kyle Williams	3	0	0	0	-1	1	0	0	0	Ε

GOALTENDERS

No	Name	Gms	Min	W-L-T	GA	GAA	Svs	SvPct
51	Martin Ouellette	34	1967:04	15-15-4	75	2.29	926	.925
	Hockey East games	20	1143:20	9-8-3	45	2.36	551	.924
30	Dan Sullivan	4	135:43	1-0-0	5	2.21	52	.912
	Hockey East games	2	61:33	0-0-0	3	2.92	26	.897

Team Offense: 2.91 GPG overall (2.95 GPG in Hockey East – ranked 3rd) Team Defense: 2.37 GAPG overall (2.40 GAPG in Hockey East – ranked 4th) Power Play: 16.4% overall (18.7% in Hockey East - ranked 5th)

Penalty Kill: 83.1% overall (82.5% in Hockey East - ranked 8th)

Maine (History in Hockey East play)

	(History III Hookey East play)										
Season	HEA Record	HEA Tourney	Season	HEA Record	HEA Tourney						
1984-85	8-26-0 (7th)	Quarterfinals	1999-00	13-7-4 (4th)	Won title						
1985-86	8-25-1 (5th)	Quarterfinals	2000-01	12-7-5 (T-2nd)	Semifinals						
1986-87	19-12-1 (3rd)	Runner-up	2001-02	14-5-5 (T-2nd)	Runner-up						
1987-88	20-4-2 (1st)	Runner-up	2002-03	14-6-4 (3rd)	Quarterfinals						
1988-89	17-9-0 (2nd)	Won title	2003-04	17-5-2 (2nd)	Won title						
1989-90	14-6-1 (2nd)	Runner-up	2004-05	13-6-5 (4th)	Semifinals						
1990-91	15-5-1 (2nd)	Runner-up	2005-06	17-8-2 (T-2nd)	Semifinals						
1991-92	12-7-2 (T-2nd)	Won title	2006-07	14-12-1 (5th)	Quarterfinals						
1992-93	22-1-1 (1st)	Won title	2007-08	9-15-3 (9th)	Did not qualify						
1993-94	3-20-1 (8th)	Quarterfinals	2008-09	7-17-3 (8th)	Quarterfinals						
1994-95	15-3-6 (T-1st)	3rd place	2009-10	13-12-2 (T-3rd)	Runner-up						
1995-96	14-6-4 (3rd)	Runner-up	2010-11	14-8-5 (5th)	Quarterfinals						
1996-97	16-7-1 (3rd)	Ineligible	2011-12	15-10-2 (4th)	Runner-up						
1997-98	10-11-3 (6th)	Runner-up	2012-13	7-12-8 (T-7th)	Quarterfinals						
1998-99	17-5-2 (2nd)	Semifinals	2013-14	9-8-3 (6th)	Quarterfinals						

2014-15 UMASS MINUTEMEN

No. 2 3 4 6 7 8 9	Name Mike Busillo Keith Burchett Marc Hetnik Dominic Trento Patrick Lee Jake Horton Steven Guzzo	CI. Sr. Fr. So. Fr. Fr. Sr.	Pos. D F D F D F	Ht. 6-2 5-11 6-2 5-11 5-9 5-11 6-0	Wt. 197 192 190 190 165 190 190	Hometown Wallingford, Connecticut Oak Brook, Illinois Chestnut Hill, Massachusetts Brockport, New York Calgary, Alberta North Plymouth, Minnesota Oakville, Ontario
11 12 13 15 16 17	Ben Gallacher Evan Stack Frank Vatrano Ray Pigozzi Steven Iacobellis Brennan Baxandall	Jr. So. So. So. So.	F F D	5-11 6-1 5-10 6-0 5-9 6-2	215 170 170 207	Calgary, Alberta Calgary, Alberta East Longmeadow, Massachusetts Evanston, Illinois Port Coquitlam, British Columbia Calgary, Alberta
18 19 21 22 23 24 25 27 32 34 39	Zack LaRue Emerson Auvenshine Anthony Petrella Troy Power Maddison Smiley Dennis Kravchenko Oleg Yevenko Riley McDougall Henry Dill Alex Wakaluk Steve Mastalerz	Sr. Sr. Fr. Fr. Fr. Fr. So. Sr.	F F F D F D F G G	6-2 6-2 5-9 5-11 6-0 5-9 6-7 5-10 6-3 5-10	205 190 185 181 176 230 190	Sault Ste. Marie, Ontario Eaton Rapids, Michigan Hilton, New York Camarillo, California Airdrie, Alberta Laguna Niguel, California Minsk, Belarus Calgary, Alberta Columbus, Ohio Bellevue, Alberta North Andover, Massachusetts

Head Coach: John Micheletto

Assistant Coaches: Joey Gasparini (Vermont '06), Ryan Miller (Vermont '03)

UNIVERSITY OF MASSACHUSETTS

Location: Amherst, Massachusetts Undergraduate Enrollment: 27,569

Home Arena: Mullins Center

Athletics Director: John McCutcheon First Season in Hockey East: 1994-95 Best HE Reg. Season Finish: 3rd (2003-04) Best HE Tourney Finish: Runner-up (2004)



2014-15 SCHEDULE

* Hockey East game • All times Eastern **OCTOBER** DALHOUSIE (Exh) **BOSTON UNIVERSITY *** 10 7PM at Michigan State 7PM 17 18 at Michigan State 7PM 7PM 24 at Northeastern* 25 at Boston College * 7PM 7PM 31 at Maine **NOVEMBER** at Maine 7:05PM AMERICAN INTERNATIONAL 7PM BOSTON COLLEGE ' 7PM 21 22 VERMONT 7:05PM 25 7:05PM at Vermont (NESN) * 28 at Quinnipiac 7PM 29 QUINNIPIAC 7PM **DECEMBER** 7PM NOTRE DAME * NOTRE DAME 7PM 6 16 **NORTHEASTERN** 7PM 28 vs. Providence 4PM 29 vs. Air Force 4PM **JANUARY** UCONN * 7PM 9 MAINE 7PM 10 MAINE 7PM NEW HAMPSHIRE * 7PM 16 at New Hampshire (NBCSN) *6:30PM 17 23 at Merrimack 7PM 24 **MERRIMACK** 7PM 7PM 30 at Boston University * **FEBRUARY** 7PM NORTHEASTERN * UMASS LOWELL ' 7PM 13 **UMASS LOWELL** 7PM 7PM 14 at UMass Lowell 20 at Providence * 7PM PROVIDENCE * 7PM 21 at UConn 3 7PM

UMASSATHLETICS.COM

@UMASSHOCKEY

2014-15 STATS

MEDIA GUIDE

BUY TICKETS



JOHN MICHELETTO HEAD COACH (413) 545-5175



JILLIAN JAKUBA SID (413) 577-0053 jjakuba@admin.umass.edu

Record: 8-22-2 (4-13-3 HE - 10th) **OCTOBER** at Boston University * 11 at UMass Lowell 12 2-5 3-1 5-2 2-3 MICHIGAN STATE W W 19 MICHIGAN STATE 25 at Maine at Maine 4-8 **NOVEMBER** 1-1 2-1 MAINE MAINE * 8 at New Hampshire * 1-4 NEW HAMPSHIRE * 9 0-9 **BOSTON COLLEGE *** 1-2 2-2 2-3 0-2 at Boston College * VERMONT * 15 22 24 at Vermont * 30 at Quinnipiac 1-6 **DECEMBER** at Notre Dame * 3-5 3-2 2-0 W W W at Notre Dame * at Colgate 3-2 3-5 2-2 1-2 15 at Colgate 17 DENVER 29 vs. Quinnipiac ^ at UConn ^ **JANUARY** at Northeastern AMERICAN INTERNATIONAL L 2-3 MERRIMACK * 5-2 24 at Merrimack * 2-3 25 **BOSTON UNIVERSITY FEBRUARY** at Northeastern * 2-2 UMASS LOWELL * 3-5 2-3 4-5 at UMass Lowell * 14 NORTHEASTERN * 21 at Providence * 3-4 PROVIDENCE *

+ overtime

MARCH

- Hockey East game
- ^ UConn Hockey Classic

at Vermont (1)

(1) Hockey East 1st round playoff

2013-14 PLAYER AND TEAM STATISTICS

A player in gray completed his Minuteman career in 2013-14. ! - freshman

FOF	All Games						League Games					
No	Name	GP	G	Α	Р	+/-		GP	G	Α	Р	+/-
13	Conor Sheary	34	9	19	28	-4		20	6	11	17	+1
7	Michael Pereira	34	11	11	22	-16		20	6	7	13	-7
16	Steven lacobellis!	34	11	10	21	-7		20	6	3	9	-4
26	Branden Gracel	34	13	8	21	-11		20	8	4	12	-4
15	Ray Pigozzi!	33	5	13	18	-6		20	4	8	12	+1
22	Troy Power	31	10	7	17	-9		17	1	3	4	-2
27	Adam Phillips	34	6	9	15	-12		20	5	6	11	-8
18	Zack LaRue	34	1	3	4	-8		20	1	2	3	-6
9	Steven Guzzo	28	2	2	4	-4		16	0	0	0	-5
10	Shane Walsh	33	1	3	4	-7		19	0	1	1	-7
20	Brandon Wahlin!	23	1	2	3	-4		11	1	0	1	-3
19	Emerson Auvenshine	20	1	1	2	-8		12	0	0	0	-7
12	Evan Stack	9	0	1	1	-3		3	0	1	1	Ε
21	Patrick Kiley	8	0	1	1	-1		7	0	1	1	-1
14	Frank Vatrano!	1	0	0	0	Е						
24	Peter DeAngelo	11	0	0	0	-3		9	0	0	0	-2

DE	FENSEMEN	All Games						League Games					
No	Name	GP	G	Α	Р	+/-		GP	Ğ	Α	Р	+/-	
44	Joel Hanley	34	2	14	16	-10		20	1	5	6	-5	
8	Colin Shea	34	1	15	16	+1		20	1	10	11	-3	
11	Ben Gallacher	34	1	10	11	-21		20	1	7	8	-9	
2	Mike Busillo	24	0	3	3	-6		13	0	2	2	-6	
4	Marc Hetnik!	25	1	1	2	-12		16	1	1	2	-8	
25	Oleg Yevenko	32	0	1	1	-11		19	0	1	1	-3	
17	Brennan Baxandall!	21	0	0	0	-8		12	0	0	0	-3	
5	Anthony Raiola	7	0	0	0	-4		6	0	0	0	-4	

GOALTENDERS

1-2

1-2

No	Name	Gms	Min	W-L-T	GA	GAA	Svs	SvPct
39	Steve Mastalerz	31	1752:32	8-19-3	81	2.77	788	.907
	Hockey East games	17	982:12	4-11-2	47	2.87	442	.904
31	Mac Haight	4	192:34	0-1-1	11	3.43	91	.892
	Hockey East games	3	162:25	0-1-1	8	2.96	76	.905
34	Alex Wakaluk	3	97:32	0-2-0	12	7.38	40	.769
	Hockey East games	2	57:32	0-1-0	6	6.26	23	.793

Team Offense: 2.24 GPG overall (2.10 GPG in Hockey East – ranked 10th) Team Defense: 3.12 GAPG overall (3.05 GAPG in Hockey East – ranked 9th)

Power Play: 22.0% overall (19.3% in Hockey East - ranked 4th) Penalty Kill: 83.1% overall (82.6% in Hockey East - ranked 7th)

Massachusetts (History in Hockey East play)

Season	n HEA Record	HEA Tourney	Season	HEA Record	HEA Tourney
1994-95	95 3-21-0 (9th)	Quarterfinals	2004-05	6-16-2 (8th)	Quarterfinals
1995-96	96 4-14-6 (8th)	Quarterfinals	2005-06	10-15-2 (8th)	Quarterfinals
1996-97	97 7-17-0 (8th)	Quarterfinals	2006-07	15-9-3 (4th)	Semifinals
1997-98	98 3-19-2 (t-8th)	Did not qualify	2007-08	9-13-5 (8th)	Quarterfinals
1998-99	99 8-14-2 (t-6th)	Quarterfinals	2008-09	10-14-3 (7th)	Quarterfinals
1999-00	00 5-15-4 (8th)	Quarterfinals	2009-10	13-14-0 (7th)	Quarterfinals
2000-01	01 7-15-2 (9th)	Did not qualify	2010-11	5-16-6 (8th)	Quarterfinals
2001-02	02 3-19-2 (9th)	Did not qualify	2011-12	9-14-4 (T-8th)	Quarterfinals
2002-03	03 10-14-0 (6th)	Semifinals	2012-13	9-16-2 (9th)	Did not qualify
2003-04	04 12-9-3 (3rd)	Runner-up	2013-14	4-13-3 (10th)	First round
1997-98 1998-99 1999-00 2000-01 2001-02 2002-03	98 3-19-2 (t-8th) 99 8-14-2 (t-6th) 00 5-15-4 (8th) 01 7-15-2 (9th) 02 3-19-2 (9th) 03 10-14-0 (6th)	Did not qualify Quarterfinals Quarterfinals Did not qualify Did not qualify Semifinals	2007-08 2008-09 2009-10 2010-11 2011-12 2012-13	9-13-5 (8th) 10-14-3 (7th) 13-14-0 (7th) 5-16-6 (8th) 9-14-4 (T-8th) 9-16-2 (9th)	Quarterfir Quarterfir Quarterfir Quarterfir Quarterfir Did not qua

2014-15 UMASS LOWELL RIVER HAWKS

Namo	CI	Pos	∐+	\ \ /+	Hometown
					Maple Ridge, British Columbia
					Wall, New Jersey
					Eau Claire, Wisconsin
					Thief River Falls, Minnesota
		_			Staten Island, New York
					Burlington, Ontario
					Regina, Saskatchewan
					Port Coquitlam, British Columbia
					Yardley, Pennsylvania
					O'Fallon, Missouri
					Edmonton, Alberta
,	Fr		6-0		Omaha, Nebraska
	Jr.	F	6-1	184	Oxford, Michigan
Lucas Kohls	Fr.	D	6-3		Forest Lake, Minnesota
Michael Louria	Fr.	F	5-11		Wexford, Pennsylvania
Robert Francis	Jr.	F	5-8	170	San Diego, California
Chris Maniccia	So.	F	5-9	177	St. Catharines, Ontario
A.J. White	Jr.	F	6-2	200	Dearborn, Michigan
C.J. Smith	Fr.	F	5-11	183	Des Moines, Iowa
Jake Suter	Sr.	D	6-0	212	Lac du Flambeau, Wisconsin
Jake Kamrass	Fr	F	6-1	176	Atlanta, Georgia
Ryan Collins	Fr.	F	6-1	197	Newton, Massachusetts
Michael Fallon	Jr.	F	5-11	177	Glenview, Illinois
Michael Colantone	Jr.	F	5-11	205	Cave Creek, Arizona
Dylan Zink	So.	D	5-10	175	Madison, Wisconsin
Zack Kamrass	Sr.	D	5-11		Atlanta, Georgia
John Edwardh	Fr.		5-11		Calgary, Alberta
Olli Kälkäjä	Fr.	G	6-4	207	Oulu, Finland
Kevin Boyle	Jr.	G	6-1	197	Manalapan, New Jersey
	Michael Louria Robert Francis Chris Maniccia A.J. White C.J. Smith Jake Suter Jake Kamrass Ryan Collins Michael Fallon Michael Colantone Dylan Zink Zack Kamrass John Edwardh Olli Kälkäjä	Jeff Smith Fr. Tommy Panico Fr. Michael Kapla So. Chris Forney Fr. Joe Gambardella So. Tyler Mayea Fr. Tyler Mueller Fr Evan Campbell So. Terrence Wallin Sr. Ryan McGrath Jr. Dylan Hollman Fr. Gage Hough Fr Adam Chapie Jr. Lucas Kohls Fr. Michael Louria Fr. Robert Francis Jr. Chris Maniccia So. A.J. White Jr. C.J. Smith Jr. Jake Suter Jr. Jake Suter Sr. Jake Kamrass Fr Ryan Collins Fr. Michael Fallon Jr. Michael Colantone Jr. Dylan Zink So. Zack Kamrass Sr. John Edwardh Fr. Olli Kälkäjä Fr.	Jeff Smith Fr. G Tommy Panico Fr. D Michael Kapla So. D Chris Forney Fr. D Joe Gambardella So. F Tyler Mayea Fr. D Tyler Mueller Fr D Evan Campbell So. F Terrence Wallin Sr. F Ryan McGrath Jr. F Dylan Hollman Fr. F Gage Hough Fr F Adam Chapie Jr. F Lucas Kohls Fr. D Michael Louria Fr. F Robert Francis Jr. F Chris Maniccia So. F A.J. White Jr. F C.J. Smith Fr. F Jake Suter Sr. D Jake Kamrass Fr F Ryan Collins Fr. F Michael Fallon Jr. F Dylan Zink So. D Zack Kamrass Sr. D John Edwardh Fr. F Olli Kälkäjä Fr. G	Jeff Smith Fr. G 6-2 Tommy Panico Fr. D 6-1 Michael Kapla So. D 6-0 Chris Forney Fr. D 6-2 Joe Gambardella So. F 5-9 Tyler Mayea Fr. D 6-3 Tyler Mueller Fr D 6-1 Evan Campbell So. F 6-1 Terrence Wallin Sr. F 6-0 Ryan McGrath Jr. F 5-7 Dylan Hollman Fr. F 6-1 Gage Hough Fr F 6-0 Adam Chapie Jr. F 6-1 Lucas Kohls Fr. D 6-3 Michael Louria Fr. F 5-11 Robert Francis Jr. F 5-8 Chris Maniccia So. F 5-9 A.J. White Jr. F 6-2 C.J. Smith Fr. F 6-1 Jake Suter Sr. D 6-0 Jake Kamrass Fr F 6-1 Ryan Collins Fr. F 5-11 Michael Fallon Jr. F 5-11 Michael Colantone Jr. F 5-11 Dylan Zink So. D 5-10 Zack Kamrass Sr. D 5-11 John Edwardh Fr. F 5-11 Olli Kälkäjä Fr. G 6-4	Jeff Smith Fr. G 6-2 207 Tommy Panico Fr. D 6-1 200 Michael Kapla So. D 6-0 201 Chris Forney Fr. D 6-2 192 Joe Gambardella So. F 5-9 195 Tyler Mayea Fr. D 6-3 205 Tyler Mueller Fr. D 6-1 187 Evan Campbell So. F 6-1 195 Terrence Wallin Sr. F 6-0 204 Ryan McGrath Jr. F 5-7 174 Dylan Hollman Fr. F 6-0 201 Adam Chapie Jr. F 6-1 187 Gage Hough Fr. F 6-1 184 Lucas Kohls Fr. F 6-1 184 Lucas Kohls Fr. F 5-11 182 Robert Francis Jr. F<

Head Coach: Norm Bazin (UMass Lowell '94)

Associate Coach: Jason Lammers Assistant Coach: Cam Ellsworth

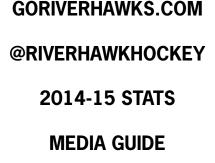
UMASS LOWELL

Location: Lowell, Massachusetts
Undergraduate Enrollment: 17,000
Home Arena: Tsongas Center
Athletics Director: Dana Skinner
First Season in Hockey East: 1984-85
Best HE Reg. Season Finish: 1st (2013)
Best HE Tourney Finish: 1st (2013, 2014)



2014-15 SCHEDULE

* Hockey East game • All times Eastern **OCTOBER** ST. THOMAS (NB) (Exh) 10 **BOSTON COLLEGE (NESN)** 7PM **QUINNIPIAC** 7:15PM 17 18 at Quinnipiac 7PM 24 MICHIGAN (NESN) 7PM 25 MICHIGAN STATE 7PM 7:30PM 31 at New Hampshire * **NOVEMBER NEW HAMPSHIRE *** 7:05PM NORTHEASTERN * 7:15PM 8 at Northeastern * 7PM 14 PENN STATE 7:15PM 15 7PM PENN STATE 20 at Notre Dame * 7:35PM 21 at Notre Dame (NBCSN) 7:35PM **HARVARD** 4PM **DECEMBER UCONN** 7PM 6 MAINE (NBCSN) * 8PM 27 vs. Sacred Heart 4PM 28 vs. Union/UConn TBA **JANUARY** vs. RIT \$ 5PM vs. Merrimack/Minnesota TBA 4PM 10 at UConn * 7PM 16 at Maine* at Boston University * 2PM 18 23 PROVIDENCE (NESN) * 7PM 24 at Providence 7PM 7PM 30 at Merrimack* 31 MERRIMACK * 7PM **FEBRUARY** BOSTON UNIVERSITY ' 7:15PM at Massachusetts 7PM 7PM 13 at Massachusetts 14 MASSACHUSETTS * 7PM 7:30PM 20 at Boston College * 27 VERMONT 7:15PM 28 **VERMONT** * 7PM



BUY TICKETS



NORM BAZIN HEAD COACH (978) 934-4954



PETE SOURIS SID (978) 934-3771 Peter_Souris@uml.edu

Record: 26-11-4 (11-6-3 HE - 2nd)

OCT 11 12 18 19 25 26	OBER SACRED HEART MASSACHUSETTS QUINNIPIAC at Quinnipiac at Michigan State at Michigan	L 1-2 W 5-2 L 1-3 L 1-3 W 4-1 W 2-1
NOV 1 2 9 12 14 15 22 23	MEMBER NEW HAMPSHIRE * at New Hampshire * NORTHEASTERN * at Princeton at Penn State at Penn State NOTRE DAME * NOTRE DAME *	W 5-3 W+ 3-2 L 2-4 W 2-1 W 4-0 W 3-2 W 1-0 W 3-1
DEC 3 7 28 29	EMBER AMERICAN INT'L at Maine* vs. Canisius ^ vs. Clarkson ^	W 6-1 L 2-4 W 5-2 W 3-1
JAN 3 4 11 17 18 24 25 31	UARY CLARKSON CLARKSON vs. Northeastern (FP) * MAINE * BOSTON UNIVERSITY * at Providence* PROVIDENCE * MERRIMACK *	T+ 1-1 W 4-3 L 1-4 T+ 1-1 W 3-1 L 4-5 W 6-1 W 4-2
FEB 1 7 8 14 21 22 28	RUARY at Merrimack * at Boston University * at Massachusetts * MASSACHUSETTS* at Boston College * BOSTON COLLEGE * at Vermont *	W 4-0 T+ 2-2 W 5-3 W 3-2 L 0-3 T+ 2-2 W+ 1-0
MAR 1 14 15 16 21 22 29 30	CH at Vermont * VERMONT (Q) VERMONT (Q) VERMONT (Q) vs. Notre Dame (S) vs. New Hampshire (F) vs. Minnesota State (N) vs. Boston College (N)	L 2-3 W 3-2 L+ 2-3 W 2-1 W 4-0 W 4-0 W 2-1 L 3-4

+ overtime

Hockey East game

^ Catamount Cup at Vermont (FP) at Fenway Park

(Q) Hockey East Quarterfinal (S) Hockey East Semifinal at TD Garden (F) Hockey East Final at TD Garden

TWITTER

(N) NCAA Regional at Worcester, Mass.

2013-14 PLAYER AND TEAM STATISTICS

A player in gray completed his River Hawk career in 2013-14. ! - freshman

FO	RWARDS	All Games						League Games					
No	Name	GP	G	Α	Р	+/-	G	Р	Ğ	Α	Р	+/-	
14	Joseph Pendenza	41	14	16	30	+11	2	0	6	8	14	+2	
13	Adam Chapie	38	12	11	23	+5	2	0	6	10	16	+1	
29	Derek Arnold	41	11	11	22	+6	2	0	6	4	10	+1	
23	Scott Wilson	31	7	12	19	+5	1	1	2	4	6	+3	
18	A.J. White	41	7	12	19	+8	2	0	3	6	9	+1	
10	Ryan McGrath	35	9	9	18	+6	1	7	3	3	6	-3	
12	Josh Holmstrom	41	7	11	18	+6	2	0	2	3	5	-2	
20	Michael Fallon	29	3	10	13	+7	1	5	2	8	10	+7	
8	Evan Campbell!	33	9	2	11	+5	1	5	5	1	6	+4	
5	Joe Gambardella!	31	5	5	10	+8	1	4	2	1	3	+1	
17	Chris Maniccia!	30	5	5	10	+6	1	7	1	4	5	Ε	
9	Terrence Wallin	31	2	6	8	+6	1-	4	1	3	4	+3	
11	Stephen Buco	14	3	4	7	+7	4	-	1	0	1	Е	
7	Shayne Thompson	30	1	4	5	+3	1	8	1	1	2	+1	
24	Michael Colantone	22	2	2	4	+4	1	3	2	2	4	+4	
19	Nick Gordon	4	0	0	0	-1	1		0	0	0	Е	

DE	FENSEMEN	All Games					League Games				
No	Name	GP	G	Α	Р	+/-	GP	G	Α	Р	+/-
27	Zack Kamrass	35	4	16	20	+13	15	2	6	8	-1
26	Christian Folin	41	6	14	20	+10	20	3	6	9	+4
3	Michael Kapla!	41	3	14	17	+16	20	2	8	10	+9
28	Jake Suter	38	2	8	10	+18	17	1	1	2	+2
22	Gregory Amlong	20	0	8	8	+6	13	0	8	8	+4
4	Joe Houk	38	4	4	8	+3	19	3	2	5	Ε
25	Dylan Zink!	26	0	1	1	-2	13	0	1	1	Ε
6	Daniel Furlong	3	0	0	0	-1					

GOALTENDERS

No	Name	Gms	Min	W-L-T	GA	GAA	Svs	SvPct
37	Connor Hellebuyck	29	1747:49	18-9-2	52	1.79	833	.941
	Hockey East games	16	967:00	9-5-2	32	1.99	464	.935
31	Doug Carr	12	731:57	8-2-2	22	1.80	322	.936
	Hockey East games	4	247:35	2-1-1	8	1.94	122	.938

Team Offense: 2.83 GPG overall (2.70 GPG in Hockey East – ranked 4th) Team Defense: 1.88 GAPG overall (2.15 GAPG in Hockey East – ranked 3rd)

Power Play: 20.8% overall (21.3% in Hockey East - ranked 3rd) Penalty Kill: 81.1% overall (81.0% in Hockey East – ranked 10th)

UMass Lowell (History in Hockey East play)

Season	HEA Record	HEA Tourney	Season	HEA Record	HEA Tourney
1984-85	11-21-2 (5th)	4th place	1999-00	5-16-3 (9th)	Did not qualify
1985-86	5-27-2 (T-6th)	3rd place	2000-01	10-11-3 (5th)	Semifinals
1986-87	20-10-2 (2nd)	Semifinals	2001-02	12-9-3 (4th)	Semifinals
1987-88	12-14-0 (4th)	Semifinals	2002-03	4-16-4 (T-8th)	Quarterfinals
1988-89	4-21-1 (7th)	Did not qualify	2003-04	7-12-5 (6th)	Quarterfinals
1989-90	5-14-2 (7th)	Quarterfinals	2004-05	11-10-3 (5th)	Quarterfinals
1990-91	5-15-1 (7th)	Quarterfinals	2005-06	11-14-2 (8th)	Quarterfinals
1991-92	6-11-4 (6th)	Quarterfinals	2006-07	7-16-4 (9th)	Did not qualify
1992-93	10-13-1 (T-4th)	3rd place	2007-08	10-13-4 (7th)	Quarterfinals
1993-94	14-6-4 (2nd)	Runner-up	2008-09	14-11-2 (5th)	Runner-up
1994-95	11-12-1 (5th)	4th place	2009-10	12-11-4 (T-3rd)	Quarterfinals
1995-96	16-6-2 (2nd)	4th place	2010-11	4-21-2 (10th)	Did not qualify
1996-97	9-14-1 (7th)	T-3rd place	2011-12	17-9-1 (2nd)	Quarterfinals
1997-98	11-10-3 (5th)	Semifinals	2012-13	16-9-2 (1st)	Won title
1998-99	9-15-0 (T-6th)	Quarterfinals	2013-14	11-6-3 (2nd)	Won title

2014-15 MERRIMACK WARRIORS

No 1 2 3 4 5 6 7 8 9 10 11 12 13 14 15 16 17 18	Name Colin Delia Craig Wyszomirski Aaron Titcomb Marc Biega Sean Robertson Braxton Bilous Jonathan Lashyn Brian Christie Jace Hennig Quinn Gould Teddy McCarran Vinny Scotti Brett Seney Kyle Singleton Jared Kolquist Chris LeBlanc Ben Bahe Justin Hussar	Cl. Fr. Jr. Fr. Jr. Fr. So. Jr. Fr. Sr. Fr. Sr. Fr. Sr. Jr. Fr. Sr. Jr. Jr. Jr. Jr. Jr.	Pos. G D D D D D F F F F F F F F F F F F F F	Ht. 6-2 6-4 6-0 6-1 6-1 5-10 6-2 5-9 6-2 5-10 6-3 5-10 6-2	Wt. 190 220 215 185 195 190 180 175 170 180 180 180 180 180 190	Hometown Rancho Cucamonga, California Mahwah, New Jersey Charlestown, Massachusetts Pointe-Claire, Quebec Cobble Hill, British Columbia Langley, British Columbia Saskatoon, Saskatchewan West Chester, Pennsylvania Port Moody, British Columbia Fort McMurray, Alberta Derry, New Hampshire Vineland, New Jersey London, Ontario Beaverton, Oregon Hermantown, Minnesota Winthrop, Massachusetts Stillwater, Minnesota Lancaster, New York
15	Jared Kolquist	Fr.	D	5-10	185	Hermantown, Minnesota
16	Chris LeBlanc	So.	F	6-3	190	Winthrop, Massachusetts
18	Justin Hussar	Jr.	F	6-2	190	Lancaster, New York
20	Hampus Gustafsson	So.	F	6-4	205	Ljungby, Sweden
	Clayton Jardine	Sr.	F	5-10	170	Lacombe, Alberta
22	Mathieu Tibbet	Fr.	F	6-2	190	Dover, Delaware
23	Alfred Larsson	Fr.	F	6-5	210	Malmo, Sweden
24	Matt Cronin	Jr.	D	6-3	215	Langley, British Columbia
26	Dan Kolomatis	Sr.	D	6-0	170	Basking Ridge, New Jersey
27	Justin Mansfield	Sr.	D/F	6-0	205	Arlington, Massachusetts
28	John Gustafsson	Jr.	F	6-1	185	Ljungby, Sweden
29	Joe Pantalone	Sr.	G	5-9	175	Hammonton, New Jersey
32	Rasmus Tirronen	Sr.	G	6-3	200	Espoo, Finland

Head Coach: Mark Dennehy (Boston College '91)

Associate Head Coach: Glenn Stewart (New Hampshire '94)

Assistant Coaches: Curtis Carr

MERRIMACK COLLEGE

Location: North Andover, Massachusetts **Undergraduate Enrollment: 2,890** Home Arena: Volpe Center Athletics Director: Jeremy Gibson First Season in Hockey East: 1989-90

Best HE Reg. Season Finish: 4th (2010-11) **Best HE Tourney Finish:** Runner-up (2011)



2014-15 SCHEDULE

* Hoc	key East game • All times	Eastern
ост	OBER	
5	ST. FRANCIS XAVIER (Exh)	3PM
10	at Holy Cross	7PM
11	HOLY CROSS	7PM
18	UCONN *	7PM
24	at Mercyhurst	7PM
25	at Mercyhurst	7PM
31	vs. UConn	4:30PM
NOV	<u>EMBER</u>	
2 7	vs. Yale/Princeton	TBD
	at Providence *	7PM
8	PROVIDENCE *	7PM
14	NOTRE DAME *	7PM
15	NOTRE DAME *	7PM
21	NORTHEASTERN *	7PM
22	at Northeastern *	7PM
28	CLARKSON	4PM
29	CLARKSON	4PM
	<u>EMBER</u>	
	BOSTON UNIVERSITY *	7PM
6	at Boston University *	7PM
	<u>JARY</u>	
2	vs. Minnesota	8PM
3	vs. UMass Lowell/RIT	TBA
16	QUINNIPIAC	7PM
17	at Quinnipiac	4PM
21	at Boston College (NESN) *	7PM
23	MASSACHUSETTS *	7PM
24	at Massachusetts *	7PM
27	at UConn *	7PM
30	UMASS LOWELL *	7PM
31	at UMass Lowell *	7PM
	RUARY	
6	BOSTON COLLEGE *	7PM
13	MAINE *	7PM
14		7PM
20		7PM
21	at Vermont *	7PM
27	at New Hampshire *	7PM
28	at New Hampshire *	7PM

MERRIMACKATHLETICS.COM

@MERRIMACKMIH

2014-15 STATS

MEDIA GUIDE

BUY TICKETS



MARK DENNEHY HEAD COACH (978) 837-5341



CHRIS ALIANO SID (978) 837-3472 alianoc@merrimack.edu

Record: 8-22-3 (3-15-2 HE - 11th) **OCTOBER** at Denver 11 0-4 2-3 5-2 4-2 12 at Denver 18 **MERCYHURST** W 19 **MERCYHURST** 26 ARMY **NOVEMBER BENTLEY** 8 PROVIDENCE * 0-1 at Providence * 2-4 at Notre Dame * 0-4 15 2-2 2-5 at Notre Dame * 22 NORTHEASTERN * L 0-2 23 at Northeastern * 30 at Yale 2-3 **DECEMBER BOSTON UNIVERSITY *** at Boston University * <u>January</u> vs. Providence (FP) 1-1 10 at Clarkson 2-3 4-0 at Clarkson 11 17 at Quinnipiac 1-6 QUINNIPIAC W 18 6-3 1-4 BOSTON COLLEGE 3 21 at Massachusetts * 2-4 W MASSACHUSETTS * 3-2 25 at UMass Lowell * 2-4 UMASS LOWELL * 0-4 at Boston College * 1-6 at Maine * 1-2 at Maine * 2-3 15 VERMONT * 1-4 VERMONT * 22 3-4 NEW HAMPSHIRE * 4-2 2-5 0-2 NEW HAMPSHIRE * 8 at Maine (1) + overtime

Hockey East game

(1) Hockey East 1st round playoff

(FP) at Fenway Park

2013-14 PLAYER AND TEAM STATISTICS

A player in gray completed his Warrior career in 2013-14. ! - freshman

FOF		ΑII	Gan	nes		League Games					
No	Name	GP	G	Α	Р	+/-	GP	G	Α	Р	+/-
13	Mike Collins	29	12	13	25	-15	17	6	5	11	-14
10	Quinn Gould	31	7	7	14	-12	20	3	6	9	-14
8	Brian Christie	23	5	9	14	-8	15	2	4	6	-8
16	Chris LeBlanc!	23	6	6	12	-3	14	6	2	8	-4
12	Vinny Scotti	30	5	7	12	-7	18	4	5	9	-6
20	Hampus Gustafsson	! 33	4	6	10	-7	20	0	5	5	-7
21	Clayton Jardine	28	2	6	8	-4	17	1	3	4	-2
28	John Gustafsson	31	2	4	6	-5	19	1	4	5	Ε
19	Rhett Bly	33	1	5	6	-9	20	0	4	4	-10
14	Kyle Singleton	30	0	4	4	-5	20	0	2	2	-3
11	Connor Toomey	24	2	2	4	-2	14	2	1	3	-2
23	Josh Myers	16	2	2	4	+1	7	0	1	1	Ε
18	Justin Hussar	21	3	1	4	-8	13	1	0	1	-8
17	Ben Bahe	31	2	1	3	- 5	18	1	0	1	-3
9	Shawn Bates	10	0	0	0	-4	6	0	0	0	-5

DE	FENSEMEN	All Games					League Games					
No	Name	GP	G	Α	Р	+/-	GP	Ğ	Α	Р	+/-	
22	Brendan Ellis	24	0	10	10	-14	16	0	5	5	-14	
4	Jordan Heywood	33	0	9	9	-16	20	0	3	3	-14	
27	Justin Mansfield	33	4	4	8	+2	20	3	3	6	-4	
26	Dan Kolomatis	33	3	5	8	-9	20	0	0	0	-11	
7	Jonathan Lashyn!	33	2	5	7	-2	20	2	4	6	+1	
2	Craig Wyszomirski	24	0	1	1	-4	13	0	1	1	-3	
24	Matt Cronin	7	0	1	1	-2	4	0	0	0	-2	
6	Tom McCarthy	14	0	0	0	-5	9	0	0	0	-2	

GOALTENDERS

No	Name	Gms	Min	W-L-T	GA	GAA	Svs	SvPct
32	Rasmus Tirronen	25	1390:10	7-14-3	59	2.55	581	.908
	Hockey East games	15	862:59	3-10-2	41	2.85	350	.895
30	Sam Marotta	11	588:10	1-8-0	31	3.16	207	.870
	Hockey East games	6	333:00	0-5-0	19	3.42	117	.860

Team Offense: 1.88 GPG overall (1.60 GPG in Hockey East – ranked 11th)
Team Defense: 2.94 GAPG overall (3.30 GAPG in Hockey East – ranked 10th)

Power Play: 14.0% overall (11.8% in Hockey East – ranked 9th) Penalty Kill: 81.5% overall (80.0% in Hockey East – ranked 11th)

Merrimack (History in Hockey East play)

Season	HEA Record	HEA Tourney	Season	HEA Record	HEA Tourney
1989-90	3-18-0 (8th)	Quarterfinals	2002-03	7-13-4 (7th)	Quarterfinals
1990-91	7-14-0 (6th)	Quarterfinals	2003-04	6-12-6 (7th)	Quarterfinals
1991-92	4-17-0 (8th)	Quarterfinals	2004-05	1-22-1 (9th)	Did not qualify
1992-93	8-16-0 (6th)	Quarterfinals	2005-06	3-19-5 (10th)	Did not qualify
1993-94	8-14-2 (7th)	Quarterfinals	2006-07	3-22-2 (10th)	Did not qualify
1994-95	7-12-5 (7th)	Quarterfinals	2007-08	6-18-3 (10th)	Did not qualify
1995-96	4-18-2 (9th)	Did not qualify	2008-09	5-19-3 (T-9th)	Did not qualify
1996-97	11-11-2 (5th)	Quarterfinals	2009-10	12-13-2 (6th)	Quarterfinals
1997-98	4-20-0 (T-8th)	Semifinals	2010-11	15-8-3 (4th)	Runner-Up
1998-99	7-16-1 (8th)	Quarterfinals	2011-12	13-9-5 (5th)	Quarterfinals
1999-00	6-12-6 (7th)	Quarterfinals	2012-13	13-11-3 (6th)	Quarterfinals
2000-01	7-14-3 (8th)	Quarterfinals	2013-14	3-15-2 (11th)	First round
2001-02	6-16-2 (8th)	Quarterfinals			

2014-15 NEW HAMPSHIRE WILDCATS

		0.1	_			
	. Name		Pos.	Ht.	Wt.	Hometown
2	Matias Cleland	So.	D	5-11	190	Longmont, Colorado
3	Warren Foegele	Fr.	F	6-1	185	Unionville, Ontario
4	Dylan Maller	So.	D	6-1	198	Parkland, Florida
5	Dylan Chanter	Fr.	D	6-3	215	Armstrong, British Columbia
6	Cameron Marks	Fr.	D	6-0	187	North Vancouver, British Columbia
7	Harry Quast	Jr.	D	6-4	225	Chagrin Falls, Ohio
8	Jamie Hill	Jr.	F	5-9	175	Glassboro, New Jersey
9	Matt Willows	Sr.	F	5-9	185	Congers, New York
10	Jason Salvaggio	Fr.	F	6-0	190	Hanson, Massachusetts
11	Michael McNicholas	Fr.	F	5-10	175	Manhattan Beach, California
12	Shane Eiserman	Fr.	F	6-1	200	Newburyport, Massachusetts
13	Dan Correale	Jr.	F	5-10	185	Prince George, British Columbia
14	Maxim Gaudreault	Jr.	F	6-0	190	Annapolis, Maryland
15	Richard Boyd	Fr.	D	6-3	182	Delray Beach, Florida
16	Tyler Kelleher	So.	F	5-6	160	Longmeadow, Massachusetts
17	Jay Camper	Sr.	F	5-11	180	Rocky River, Ohio
18	Andrew Poturalski	Fr	F	5-10	190	Williamsville, New York
19	Casey Thrush	Sr.	F	6-1	190	Easton, Maryland
20	Collin Bourgue	So.	F	5-7	155	Goffstown, New Hampshire
21	John Furgele	Fr.	D	5-10	185	Glen Mills, Pennsylvania
22	Brett Pesce	Jr.	D	6-3	175	Tarrytown, New York
23	Kyle Smith	Jr.	F	6-1	185	Lumberton, New Jersey
24	Collin MacDonald	Ĵr.	F	6-2	200	West Milford, New Jersey
28	Grayson Downing	Sr.	F	6-0	200	Abbotsford, British Columbia
29	Casey DeSmith	Sr.	Ġ	6-0	180	Rochester, New Hampshire
32	Jamie Regan	Jr.	Ğ	6-2	180	Chagrin Falls, Ohio
41	Adam Clark	Fr.	G	6-5	220	Sherwood Park, Alberta
46	Ryan Randall	Sr.	D	6-0	195	Durham, New Hampshire
70	rtyuri rturidali	OI.	J	00	133	Darnam, New Hampshire

Head Coach: Dick Umile (New Hampshire, '72)

Associate Head Coach: Scott Borek

Associate Head Coach: Glenn Stewart (New Hampshire, '94)

UNIVERSITY OF NEW HAMPSHIRE

Location: Durham, New Hampshire **Undergraduate Enrollment: 14,761** Home Arena: Whittemore Center Athletics Director: Marty Scarano First Season in Hockey East: 1984-85 Best HE Reg. Season Finish: 1st (8 times) Best HE Tourney Finish: 1st (2002, 2003)





UNHWILDCATS.COM @UNHHOCKEY 2014-15 STATS **MEDIA GUIDE BUY TICKETS**



DICK UMILE HEAD COACH (603) 862-1161

2014-15 SCHEDULE

* Hoc	key East game • All times	Eastern
ОСТ	OBER	
4	ST. FRANCIS XAVIER (Exh)	4PM
11	at Union	7:30PM
17	at Michigan	7PM
18	at Michigan	7PM
25	COLORADO COLLEGE	7PM
31	UMASS LOWELL *	7:30PM
NOV	<u>EMBER</u>	
1	at UMass Lowell *	7:05PM
7	MICHIGAN STATE	7:30PM
8	MICHIGAN STATE	7PM
14	NORTHEASTERN *	7:30PM
15	at Northeastern *	7PM
21	PROVIDENCE *	7:30PM
22	PROVIDENCE *	7PM
25	RENSSELAER	7:30PM
	EMBER	* ODM
5	BOSTON COLLEGE (NBCSN)	
6	at Boston College *	7PM
12	MAINE at Mains	7PM
13 30	at Maine	7PM 7PM
31	at Nebraska Omaha at Nebraska Omaha	7PM 7PM
	JARY	/ FIVI
9	DARTMOUTH (NBCSN)	7:30PM
16	at Massachusetts *	7.301 M
17	MASSACHUSETTS (NBCSN)	*
6:30F		
23	at Maine *	7PM
24	MAINE *	7PM
30	at Notre Dame *	7:35PM
31	at Notre Dame (NBCSN) *	6:35PM
FEBF	RUARY	
6	at Vermont *	7:05PM
7	at Vermont *	7:05PM
13	at Boston University (NESN)	* 7PM
14	BOSTON UNIVERSITY *	7PM
20	at UConn *	7PM
21	UCONN (NESN) *	7PM
27	MERRIMACK *	7PM
28	MERRIMACK *	7PM



ALEX COMEAU SID (603) 862-3835 alex.comeau@unh.edu

Record: 22-18-1 (11-9-0 HE - 4th)

OCT 11 12 18 19 26	OBER vs. Clarkson ^ at Minnesota ^ MICHIGAN MICHIGAN at Rensselaer	W L T+ L+	4-1 2-3 1-1 2-3 2-4
NOV 1 2 8 9 12 15 16 22 23 26 29 30	at UMass Lowell * UMASS LOWELL * MASSACHUSETTS * at Massachusetts * BROWN at Northeastern * NORTHEASTERN * at Providence * at Providence * HARVARD at Colorado College at Colorado College	L W W W W W+ L W	
DEC 6 7 28 29	EMBER at Boston College * BOSTON COLLEGE * vs. Cornell # vs. Princeton #	L L L	2-6 1-2 2-4 3-2
JANI 3 4 11 17 18 24 25 31	MAINE * at Maine *	W W L L W L	6-3 5-2 4-2 1-3 1-3 3-2 2-4 4-2
FEBI 1 7 8 14 17 28	RUARY NOTRE DAME * VERMONT * VERMONT * BOSTON UNIVERSITY * at Boston University * at Merrimack *	W L L W W	5-2 2-5 1-2 4-3 3-1 2-4
MAR 1 14 15 16 21 22	at Merrimack * NORTHEASTERN (Q) NORTHEASTERN (Q)	W W L+ W W	5-2 1-0 4-5 5-4 3-1 0-4

- + overtime
- * Hockey East game
- ^ IceBreaker at Minnesota
- # Florida College Classic at Estero, Fla.
- ! at Manchester, N.H.
- (Q) Hockey East Quarterfinal
- (S) Hockey East Semifinal at TD Garden (F)

Hockey East Final at TD Garden

2013-14 PLAYER AND TEAM STATISTICS

A player in gray completed his Wildcat career in 2013-14. ! - freshman

RWARDS		All	Gan	nes			League Games					
Name	GP	G	Α	Р	+/-		GP	G	Α	Р	+/-	
Kevin Goumas	40	19	33	52	+24		20	6	20	26	+14	
Nick Sorkin	41	20	21	41	+11		20	10	7	17	+5	
Matt Willows	41	18	21	39	+27		20	10	11	21	+15	
Grayson Downing	34	10	12	22	-1		13	6	6	12	-4	
Dalton Speelman	40	7	11	18	+2		20	4	5	9	Ε	
Tyler Kelleher!	37	5	11	16	-8		19	1	9	10	-6	
Jeff Silengo	35	8	7	15	Е		20	4	5	9	-2	
Dan Correale	39	4	7	11	-4		18	1	5	6	-2	
Kyle Smith	38	3	7	10	-1		17	2	1	3	-3	
Casey Thrush	41	4	5	9	Ε		20	1	3	4	-2	
Maxim Gaudreault	36	2	2	4	-11		17	2	1	3	-6	
Collin Bourque!	15	0	3	3	-3		8	0	1	1	Ε	
Jay Camper	27	1	0	1	-6		14	1	0	1	+1	
Collin MacDonald	16	1	0	1	-7		8	1	0	1	-3	
Jamie Hill	12	0	0	0	-4		6	0	0	0	Ε	
	Name Kevin Goumas Nick Sorkin Matt Willows Grayson Downing Dalton Speelman Tyler Kelleher! Jeff Silengo Dan Correale Kyle Smith Casey Thrush Maxim Gaudreault Collin Bourque! Jay Camper Collin MacDonald	Name GP Kevin Goumas 40 Nick Sorkin 41 Matt Willows 41 Grayson Downing 34 Dalton Speelman 40 Tyler Kelleher! 37 Jeff Silengo 35 Dan Correale 39 Kyle Smith 38 Casey Thrush 41 Maxim Gaudreault 36 Collin Bourque! 15 Jay Camper 27 Collin MacDonald 16	Name GP G Kevin Goumas 40 19 Nick Sorkin 41 20 Matt Willows 41 18 Grayson Downing 34 10 Dalton Speelman 40 7 Tyler Kelleher! 37 5 Jeff Silengo 35 8 Dan Correale 39 4 Kyle Smith 38 3 Casey Thrush 41 4 Maxim Gaudreault 36 2 Collin Bourque! 15 0 Jay Camper 27 1 Collin MacDonald 16 1	Name GP G A Kevin Goumas 40 19 33 Nick Sorkin 41 20 21 Matt Willows 41 18 21 Grayson Downing 34 10 12 Dalton Speelman 40 7 11 Tyler Kelleher! 37 5 11 Jeff Silengo 35 8 7 Dan Correale 39 4 7 Kyle Smith 38 3 7 Casey Thrush 41 4 5 Maxim Gaudreault 36 2 2 Collin Bourque! 15 0 3 Jay Camper 27 1 0 Collin MacDonald 16 1 0	Name GP G A P Kevin Goumas 40 19 33 52 Nick Sorkin 41 20 21 41 Matt Willows 41 18 21 39 Grayson Downing 34 10 12 22 Dalton Speelman 40 7 11 18 Tyler Kelleher! 37 5 11 16 Jeff Silengo 35 8 7 15 Dan Correale 39 4 7 11 Kyle Smith 38 3 7 10 Casey Thrush 41 4 5 9 Maxim Gaudreault 36 2 2 4 Collin Bourque! 15 0 3 3 Jay Camper 27 1 0 1 Collin MacDonald 16 1 0 1	Name GP G A P 4/- Kevin Goumas 40 19 33 52 +24 Nick Sorkin 41 20 21 41 +11 Matt Willows 41 18 21 39 +27 Grayson Downing 34 10 12 22 -1 Dalton Speelman 40 7 11 18 +2 Tyler Kelleher! 37 5 11 16 -8 Jeff Silengo 35 8 7 15 E Dan Correale 39 4 7 11 -4 Kyle Smith 38 3 7 10 -1 Casey Thrush 41 4 5 9 E Maxim Gaudreault 36 2 2 4 -11 Collin Bourque! 15 0 3 3 -3 Jay Camper 27 1 0 1	Name GP G A P 4/- Kevin Goumas 40 19 33 52 +24 Nick Sorkin 41 20 21 41 +11 Matt Willows 41 18 21 39 +27 Grayson Downing 34 10 12 22 -1 Dalton Speelman 40 7 11 18 +2 Tyler Kelleher! 37 5 11 16 -8 Jeff Silengo 35 8 7 15 E Dan Correale 39 4 7 11 -4 Kyle Smith 38 3 7 10 -1 Casey Thrush 41 4 5 9 E Maxim Gaudreault 36 2 2 4 -11 Collin Bourque! 15 0 3 3 -3 Jay Camper 27 1 0 1	Name GP G A P 4/- GP Kevin Goumas 40 19 33 52 +24 20 Nick Sorkin 41 20 21 41 +11 20 Matt Willows 41 18 21 39 +27 20 Grayson Downing 34 10 12 22 -1 13 Dalton Speelman 40 7 11 18 +2 20 Tyler Kelleher! 37 5 11 16 -8 19 Jeff Silengo 35 8 7 15 E 20 Dan Correale 39 4 7 11 -4 18 Kyle Smith 38 3 7 10 -1 17 Casey Thrush 41 4 5 9 E 20 Maxim Gaudreault 36 2 2 4 -11 17 Collin	Name GP G A P 4/- GP G Kevin Goumas 40 19 33 52 +24 20 6 Nick Sorkin 41 20 21 41 +11 20 10 Matt Willows 41 18 21 39 +27 20 10 Grayson Downing 34 10 12 22 -1 13 6 Dalton Speelman 40 7 11 18 +2 20 4 Tyler Kelleher! 37 5 11 16 -8 19 1 Jeff Silengo 35 8 7 15 E 20 4 Dan Correale 39 4 7 11 -4 18 1 Kyle Smith 38 3 7 10 -1 17 2 Casey Thrush 41 4 5 9 E 20 1 <td>Name GP G A A P +/- GP G A A Kevin Goumas 40 19 33 52 +24 20 6 20 Nick Sorkin 41 20 21 41 +11 20 10 7 Matt Willows 41 18 21 39 +27 20 10 11 Grayson Downing Dalton Speelman 40 7 11 18 +2 20 4 5 Tyler Kelleher! 37 5 11 16 -8 19 1 9 Jeff Silengo 35 8 7 15 E 20 4 5 Dan Correale 39 4 7 11 -4 18 1 5 Kyle Smith 38 3 7 10 -1 17 2 1 Casey Thrush 41 4 5 9 E 20 1 3 Maxim Gaudreault 36 2 2 4 -11 17 2 1 Collin Bourque! 15 0 3 3 3 -3 8 0 1 Jay Camper 27 1 0 1 -6 14 1 0 Collin MacDonald 16 1 0 1 -7 8 10</td> <td>Name GP G A P 4/- GP G A P Kevin Goumas 40 19 33 52 +24 20 6 20 26 Nick Sorkin 41 20 21 41 +11 20 10 7 17 Matt Willows 41 18 21 39 +27 20 10 11 21 Grayson Downing 34 10 12 22 -1 13 6 6 12 Dalton Speelman 40 7 11 18 +2 20 4 5 9 Tyler Kelleher! 37 5 11 16 -8 19 1 9 10 Jeff Silengo 35 8 7 15 E 20 4 5 9 Dan Correale 39 4 7 11 -4 18 1 5 6 <tr< td=""></tr<></td>	Name GP G A A P +/- GP G A A Kevin Goumas 40 19 33 52 +24 20 6 20 Nick Sorkin 41 20 21 41 +11 20 10 7 Matt Willows 41 18 21 39 +27 20 10 11 Grayson Downing Dalton Speelman 40 7 11 18 +2 20 4 5 Tyler Kelleher! 37 5 11 16 -8 19 1 9 Jeff Silengo 35 8 7 15 E 20 4 5 Dan Correale 39 4 7 11 -4 18 1 5 Kyle Smith 38 3 7 10 -1 17 2 1 Casey Thrush 41 4 5 9 E 20 1 3 Maxim Gaudreault 36 2 2 4 -11 17 2 1 Collin Bourque! 15 0 3 3 3 -3 8 0 1 Jay Camper 27 1 0 1 -6 14 1 0 Collin MacDonald 16 1 0 1 -7 8 10	Name GP G A P 4/- GP G A P Kevin Goumas 40 19 33 52 +24 20 6 20 26 Nick Sorkin 41 20 21 41 +11 20 10 7 17 Matt Willows 41 18 21 39 +27 20 10 11 21 Grayson Downing 34 10 12 22 -1 13 6 6 12 Dalton Speelman 40 7 11 18 +2 20 4 5 9 Tyler Kelleher! 37 5 11 16 -8 19 1 9 10 Jeff Silengo 35 8 7 15 E 20 4 5 9 Dan Correale 39 4 7 11 -4 18 1 5 6 <tr< td=""></tr<>	

DEFENSEMEN		All Games						League Games					
No	Name	GP	G	Α	Р	+/-	G	iP	G	Α	Р	+/-	
5	Eric Knodel	41	7	21	28	+16	2	0.0	3	11	14	+8	
12	Justin Agosta	41	6	20	26	-3	2	0	2	11	13	-4	
6	Trevor van Riemsdyk	26	4	19	23	+13	1	0	4	5	9	+5	
22	Brett Pesce	41	7	14	21	-4	2	0	6	9	15	+3	
2	Matias Cleland!	41	0	4	4	-7	2	0	0	2	2	-1	
4	Dylan Maller!	20	0	3	3	Ε	9	9	0	0	0	-3	
7	Harry Quast	35	0	2	2	-1	2	0	0	1	1	-1	
46	Ryan Randall	1	0	0	0	Ε		1	0	0	0	Ε	

GOALTENDERS

No	Name	Gms	Min	W-L-T	GA	GAA	Svs	SvPct
29	Casey DeSmith	37	2148:01	20-16-0	86	2.40	984	.920
	Hockey East games	20	1157:39	11-9-9	47	2.44	535	.919
35	Jeff Wyer	8	305:28	2-2-1	14	2.75	115	.891
	Hockey East games	2	33:19	0-0-0	1	1.80	7	.875
32	Jamie Regan	1	6:38	0-0-0	0	0.00	0	_
	Hockey East games	1	6:38	0-0-0	0	0.00	0	_

Team Offense: 3.07 GPG overall (3.20 GPG in Hockey East – ranked 2nd)
Team Defense: 2.59 GAPG overall (2.55 GAPG in Hockey East – ranked 7th)

Power Play: 20.3% overall (24.0% in Hockey East – ranked 2nd) Penalty Kill: 82.6% overall (82.6% in Hockey East – ranked 6th)

New Hampshire (History in Hockey East play)

Season	HEA Record	HEA Tourney	Season	HEA Record	HEA Tourney
1984-85	12-21-1 (4th)	Quarterfinals	1999-00	13-5-6 (2nd)	Semifinals
1985-86	5-27-2 (T-6th)	Quarterfinals	2000-01	11-8-5 (4th)	Quarterfinals
1986-87	5-24-3 (7th)	Did not qualify	2001-02	17-4-3 (1st)	Won title
1987-88	6-18-2 (7th)	Did not qualify	2002-03	15-5-4 (T-1st)	Won title
1988-89	9-17-0 (6th)	Quarterfinals	2003-04	10-8-6 (4th)	Semifinals
1989-90	8-9-4 (T-5th)	Semifinals	2004-05	15-5-4 (T-2nd)	Runner-up
1990-91	10-9-2 (T-4th)	Quarterfinals	2005-06	14-7-6 (4th)	Semifinals
1991-92	15-4-2 (1st)	Runner-up	2006-07	18-7-2 (1st)	Runner-up
1992-93	11-11-2 (3rd)	4th place	2007-08	19-5-3 (1st)	Semifinals
1993-94	13-9-2 (3rd)	T-3rd place	2008-09	15-8-4 (T-3rd)	Quarterfinals
1994-95	14-6-4 (3rd)	Quarterfinals	2009-10	15-6-6 (1st)	Quarterfinals
1995-96	8-12-4 (6th)	Quarterfinals	2010-11	17-6-4 (2nd)	Semifinals
1996-97	18-6-0 (T-1st)	Runner-up	2011-12	11-14-2 (6th)	Quarterfinals
1997-98	15-8-1 (3rd)	Quarterfinals	2012-13	13-8-4 (T-3rd)	Quarterfinals
1998-99	18-3-3 (1st)	Runner-up	2013-14	11-9-0 (T-4th)	Runner-up

2014-15 NORTHEASTERN HUSKIES

No. 1 2 4 5 6 7 8 9 11 12 14 15 16 17 18	Name Derick Roy Trevor Owens Gus Harms Matt Benning Mike Gunn Mike McMurtry Adam Reid Dylan Sikura Jake Schechter Zach Aston-Reese Garrett Cockerill Kevin Roy Brendan Collier Torin Snydeman John Stevens	CI. So. Fr. So. Jr. Sr. Fr So. So. Fr. Jr. So. Sr. So. Sr. So. Sr. So. Sr. So. So. So. So. So. So. So. So. So. So	Pos. G D D D F F F D F F F F	Ht. 6-0 6-1 6-0 6-3 6-0 6-3 5-11 5-10 5-9 6-0 6-2	Wt. 201 200 200 203 210 195 200 160 185 170 184 200 180	Hometown Lac-Beauport, Québec Raleigh, North Carolina Pelham, New York St. Albert, Alberta Livonia, Michigan Greely, Ontario Chino Hills, California Aurora, Ontario Naples, Florida Staten Island, New York Brighton, Michigan Lac-Beauport, Québec Charlestown, Massachusetts Groton, Massachusetts Sea Isle City, New Jersey
22	Nolan Stevens Tanner Pond	So.	F F	6-2 5-11	186 183	Sea Isle City, New Jersey Walled Lake, Michigan
23 24	Colton Saucerman Mike Jamieson	Jr. So.	D F	5-9 5-8	195 175	Colorado Springs, Colorado Billerica, Massachusetts
26	Will Messa	So.	F	5-11	190	Parkland, Florida
27	Dalen Hedges	So.	F	5-7	172	Ottawa, Ontario
28	Ryan Rosenthal	So.	F	6-2	200	Montvale, New Jersey
31	Clay Witt	Sr.	G	6-1	187	Brandon, Florida
39	Jake Theut	Fr.	G	6-3	180	Washington, Michigan
44 47	Dax Lauwers Dustin Darou	Sr.	D D	6-2 6-1	210 205	Anchorage, Alaska
61	Jarrett Fennell	Jr. Jr.	D	6-1 6-2	190	Perth, Ontario Innisfil, Ontario
						•

Head Coach: Jim Madigan (Northeastern '86)

Assistant Coaches: Jerry Keefe (Providence '00), Jason Smith

Ed Walsh

NORTHEASTERN UNIVERSITY

Location: Boston, Massachusetts Undergraduate Enrollment: 17,107 Home Arena: Matthews Arena Athletics Director: Peter Roby

First Season in Hockey East: 1984-85 Best HE Reg. Season Finish: 2nd (2 times) Best HE Tourney Finish: 1st (1988)

GONU.COM



2014-15 SCHEDULE

* Hockey East game • All times Eastern						
ОСТ	OBER					
5	ACADIA (Exh)	3PM				
11	VERMONT *	7:07PM				
17	at Colgate	7PM				
18	at Colgate	7PM				
24		7PM				
	<u>EMBER</u>					
1	at Quinnipiac	7PM				
2	at Quinnipiac	5PM				
7	at UMass Lowell *	7:15PM				
8	UMASS LOWELL *	7PM				
14	at New Hampshire *	7:30PM				
15	NEW HAMPSHIRE *	7PM				
21	at Merrimack *	7PM				
22	MERRIMACK *	7PM				
29 DEC	MINNESOTA	7PM				
<u>DEC</u> 3	<u>ember</u> Providence *	701/				
5 6	at Providence*	7PM 4PM				
0 16	at Massachusetts	4PM 7PM				
	UARY	/ F IVI				
	ST. LAWRENCE	7PM				
2	ST. LAWRENCE	71 M				
6	YALE	7PM				
9	BOSTON COLLEGE *	7PM				
10	at Boston College (NESN) *	4PM				
16	at Vermont *	7:05PM				
17	at Vermont	7:05PM				
23	NOTRE DAME *	7PM				
24	NOTRE DAME *	7PM				
<u>FEBI</u>	RUARY					
2	vs. Boston College (BP,NESI					
6	at Massachusetts *	7PM				
9		30/7:30				
13	UCONN *	7PM				
14	at UConn *	3:15PM				
20	at Maine *	7PM				
21	at Maine *	7PM				
27	at Boston University *	7PM				
28	BOSTON UNIVERSITY *	7PM				





Jim Madigan Head Coach (617) 373-2631



MATT HOUDE SID (617) 373-5715 m.houde@neu.edu

Record: 19-14-4 (10-8-2 HE - 4th)							
<u>OBER</u>							
ALABAMA-HUNTSVILLE	W	9-1					
ALABAMA-HUNTSVILLE	W	3-2					
at Holy Cross	W	3-1					
	OBER ALABAMA-HUNTSVILLE ALABAMA-HUNTSVILLE	OBER ALABAMA-HUNTSVILLE W ALABAMA-HUNTSVILLE W					

at Holy Cross HOLY CROSS

18

19

29

30

T+ 1-1 W 3-2

Danas de 10 14 4 /10 0 0 HF - 4461

25 26	at St. Lawrence at St. Lawrence	W L	6-3 4-6
NOV	/EMBER		
1	at Boston College *	L	2-4
2	BOSTON COLLEGE *	L+	3-4
9	at UMass Lowell *	W	4-2
15	NEW HAMPSHIRE *	L	0-3
16	at New Hampshire *	L	1-4
22	at Merrimack *	W	5-2
23	MERRIMACK *	W	2-0

DEC	EMBER .		
6	PROVIDENCE *	T+	3-3
17	at Vermont *	W	3-0
20	vs Air Forco	1	25

vs. Western Michigan ^

at Notre Dame ^

30	at Dartmouth @	T+	8-8
JANI	JARY		
4	MASSACHUSETTS	W	4-3
7	at Providence *	W+	2-1
11	vs. UMass Lowell (FP) *	W	4-1
17	VERMONT *	W	3-2
18	VERMONT	L	1-4
24	at Notre Dame *	W	4-0
25	at Notre Dame *	L	0-3

FEB	RUARY		
3	vs. Harvard (B)	W	6-0
7	MASSACHUSETTS *	L	0-3
10	vs. Boston College (B)	L	1-4
15	at Massachusetts *	W	5-4
21	MAINE *	T+	4-4
22	MAINE *	W	4-3
28	at Boston University *	L	1-4

1	BOSTON UNIVERSITY *	L	2-4
14	at New Hampshire (Q)	L	0-1
15	at New Hampshire (Q)	W+	5-4
16	at New Hampshire (0)	L	4-5

MARCH

+ overtime * Hockey East game

TWITTER

(Q) Hockey East Quarterfinal

2013-14 PLAYER AND TEAM STATISTICS

A player in gray completed his Husky career in 2013-14. ! - freshman

FOI	RWARDS		ΑII	Gan	nes		L	.eag	ue G	ame	S
No	Name	GP	G	Α	Р	+/-	GP	G	Α	Р	+/-
15	Kevin Roy	37	19	27	46	+2	20	8	14	22	-1
19	Mike Szmatula!	37	15	24	39	+9	20	7	10	17	+1
14	Braden Pimm	37	20	17	37	+8	20	10	4	14	+4
18	John Stevens!	37	7	15	22	-12	20	2	3	5	-6
27	Dalen Hedges!	35	8	14	22	+2	18	3	7	10	+1
12	Zach Aston-Reese!	35	8	11	19	+8	18	6	4	10	+4
7	Mike McMurtry	37	6	7	13	+8	20	2	2	4	+1
17	Torin Snydeman	37	7	5	12	+2	20	3	4	7	+1
8	Adam Reid	37	6	5	11	-2	20	3	3	6	-4
79	Cody Ferriero	19	3	5	8	-4	8	0	1	1	-1
16	Ryan Belonger	27	5	2	7	+3	13	2	1	3	+2
28	Nathan Ferriero!	11	0	5	5	+5	7	0	4	4	+4
22	Tanner Pond!	37	1	3	4	-6	20	1	1	2	-2
24	Mike Jamieson!	13	0	0	0	-2	11	0	0	0	-2
21	Zak Stone	5	0	0	0	E	5	0	0	0	Е

DEI	FENSEMEN		ΑII	Gan	nes		L	.eag	ue G	ame	s
No	Name	GP	G	Α	Р	+/-	GP	G	Α	Р	+/-
23	Colton Saucerman	37	6	17	23	+4	20	2	8	10	-1
5	Matt Benning!	33	3	10	13	+2	16	2	3	5	Ε
3	Josh Manson	33	3	7	10	+12	16	1	4	5	+5
6	Mike Gunn	26	0	5	5	+5	15	0	4	4	+5
44	Dax Lauwers	37	0	4	4	+6	20	0	2	2	+3
47	Dustin Darou	28	0	3	3	+4	16	0	0	0	+3
61	Jarrett Fennell	15	0	3	3	+1	8	0	3	3	+1
11	Jake Schechter!	16	0	1	1	+8	9	0	1	1	+4

GOALTENDERS

No	Name	Gms	Min	W-L-T	GA	GAA	Svs	SvPct
31	Clay Witt	32	1925:53	17-12-3	76	2.37	1043	.932
	Hockey East games	19	1143:02	10-7-2	44	2.31	662	.938
1	Derick Roy	5	278:13	2-2-0	18	3.88	128	.877
	Hockey East games	1	59:59	0-1-0	4	4.00	28	.875
46	Bryan Mountain	1	23:44	0-0-1	2	5.06	5	.714

Team Offense: 3.16 GPG overall (2.60 GPG in Hockey East – ranked 5th) Team Defense: 2.78 GAPG overall (2.55 GAPG in Hockey East – ranked 7th) Power Play: 15.3% overall (9.1% in Hockey East - ranked 10th)

Penalty Kill: 83.9% overall (86.8% in Hockey East – ranked 3rd)

Northeastern (History in Hockey East play)

Season	HEA Record	HEA Tourney	Season	HEA Record	HEA Tourney
1984-85	11-22-1 (6th)	Quarterfinals	1999-00	8-11-5 (T-5th)	Quarterfinals
1985-86	18-14-2 (3rd)	Quarterfinals	2000-01	7-13-4 (7th)	Quarterfinals
1986-87	11-18-3 (5th)	Semifinals	2001-02	11-11-2 (5th)	Quarterfinals
1987-88	13-9-4 (2nd)	Won title	2002-03	5-17-2 (T-8th)	Did not qualify
1988-89	13-11-2 (T-3rd)	4th place	2003-04	5-13-6 (9th)	Did not qualify
1989-90	9-10-2 (T-5th)	Quarterfinals	2004-05	10-10-4 (6th)	Quarterfinals
1990-91	3-16-2 (8th)	Semifinals	2005-06	3-17-7 (9th)	Did not qualify
1991-92	7-14-0 (7th)	Quarterfinals	2006-07	9-13-5 (7th)	Quarterfinals
1992-93	6-17-1 (8th)	Quarterfinals	2007-08	12-13-2 (6th)	Quarterfinals
1993-94	10-8-6 (4th)	T-3rd place	2008-09	18-6-3 (2nd)	Semifinals
1994-95	11-8-5 (4th)	Quarterfinals	2009-10	11-14-2 (9th)	Did not qualify
1995-96	6-13-5 (7th)	Quarterfinals	2010-11	10-10-7 (6th)	Semifinals
1996-97	3-19-2 (9th)	Quarterfinals	2011-12	9-14-4 (T-8th)	Did not qualify
1997-98	13-8-3 (4th)	Quarterfinals	2012-13	5-18-4 (10th)	Did not qualify
1998-99	6-16-2 (9th)	Did not qualify	2013-14	10-8-2 (T-4th)	Quarterfinals

[^] Shillelagh Tournament at Notre Dame @ Ledyard Bank Classic at Dartmouth (FP) at Fenway Park

⁽B) Beanpot at TD Garden

2014-15 NOTRE DAME FIGHTING IRISH

No.	Name	CI.	Pos.	Ht.	Wt.	Hometown
2	Tony Bretzman	Fr.	D	5-10	161	Mendota Heights, Minnesota
3	Jordan Gross	Fr.	D	5-10	177	Maple Grove, Minnesota
4	Nathan Billitier	Fr.	D	5-10	183	Spencerport, New York
5	Robbie Russo	Sr.	D	6-0	191	Westmont, Illinois
6	Andy Ryan	Jr.	D	6-0	204	Brighton, Michigan
8	Ben Ostlie	So.	D	6-1	193	Edina, Minnesota
9	Dawson Cook	Fr.	F	6-1	205	Cadillac, Michigan
10	Anders Bjork	Fr.	F	5-11	183	Mequon, Wisconsin
12	Sam Herr	Jr.	F	6-0	213	Hinsdale, Illinois
13	Vince Hinostroza	So.	F	5-9	180	Bartlett, Illinois
14	Thomas DiPauli	Jr.	F	5-11	191	Woodridge, Illinois
15	Peter Schneider	Sr.	F	5-11	191	Vienna, Austria
16	Connor Hurley	Fr.	F	6-2	178	Eagan, Minnesota
17	Ali Thomas	So.	F	6-3	214	New York, New York
18	Jake Evans	Fr.	F	6-0	188	Toronto, Ontario
19	Garrett Peterson	Sr.	F	5-11	196	Manhattan, Illinois
20	Justin Wade	So.	D	6-1	216	Aurora, Illinois
21	Joe Aiken	Sr.	F	6-1	189	Whitefish Bay, Wisconsin
22	Mario Lucia	Jr.	F	6-3	204	Plymouth, Minnesota
23	Eric Johnson	Sr.	D	6-0	197	Verona, Wisconsin
24	Luke Ripley	Fr.	D	6-4	196	Kitamit, British Columbia
26	Steven Fogarty	Jr.	F	6-3	212	Edina, Minnesota
27	Austin Wuthrich	Sr.	F	6-1	204	Anchorage, Alaska
29	Bo Brauer	Fr.	F	6-3	210	Edina, Minnesota
33	Chad Katunar	So.	G	6-5	231	Victoria, British Columbia
35	Nick Stasack	Jr.	G	6-1	169	West Springfield, Massachusetts
40	Cal Petersen	Fr.	G	6-1	182	Waterloo, Iowa

Head Coach: Jeff Jackson Associate Head Coach: Paul Pooley

Associate Coach: Andy Slaggert (Notre Dame '89)

UNIVERSITY OF NOTRE DAME

Location: Notre Dame, Indiana **Undergraduate Enrollment: 8,475** Home Arena: Compton Family Ice Arena **Athletics Director:** Jack Swarbrick First Season in Hockey East: 2013-14 Best HE Reg. Season Finish: 7th (2013-14) **Best HE Tourney Finish:** Semifinals (2014)



UND.COM @NDHOCKEY 2014-15 STATS **MEDIA GUIDE BUY TICKETS**



JEFF JACKSON HEAD COACH (574) 631-3630

2014-15 SCHEDULE

* Ho	ockey East game • All time	s Eastern
5 10 12 17 18 24	LAKE SUPERIOR	6:05PM 7:35PM 7:05PM
	VERMONT (NBCSN) *	8:05PM
1 7 9 14 15 20 21 28 29	VERMONT * at Minnesota at Minnesota at Merrimack * at Merrimack * UMASS LOWELL * UMASS LOWELL (NBCSN) * vs. Union	7:05PM 8:05PM 3:05PM 7:05PM 7:05PM 7:35PM 7:35PM 7:35PM 7:35PM
5 6 28 29	at Massachusetts * at Massachusetts * vs. Miami \$ vs. Lake Superior/Cornell 4PM	
9 10 16 18 23 24 30 31	at UConn * at Northeastern * at Northeastern * NEW HAMPSHIRE * NEW HAMPSHIRE (NBCSN) *	2:05PM 7PM 7PM 7:35PM
LEBI	KUAKY	7.0504
6 7 13 14 20 21 27 28	at Maine * PROVIDENCE (NBCSN) * PROVIDENCE (NBCSN) * at Boston University *	* /:35PM



TIM CONNOR SID (574) 631-7519 Timothy.D.Connor.21@nd.edu

Record: 23-15-2 (9-9-2 H	E - 7th)
OCTOBER 11 WESTERN MICHIGAN 12 at Western Michigan 18 MICHIGAN TECH 20 MICHIGAN TECH 25 at Minnesota Duluth 26 at Minnesota Duluth	W 4-0 W 3-0 W 3-2 W 7-3 W 3-2 L 1-4
NOVEMBER 1 at Vermont * 2 at Vermont * 8 MINNESOTA 9 MINNESOTA 15 MERRIMACK * 16 MERRIMACK * 22 at UMass Lowell * 23 at UMass Lowell * 29 ALABAMA-HUNTSVILLE ^ 30 NORTHEASTERN ^	L 1-2 W 3-2 W 4-1 L 4-5 W 4-0 T+ 2-2 L 0-1 L 1-3 W 5-2 L 2-3
DECEMBER 6 MASSACHUSETTS * 7 MASSACHUSETTS *	W 5-3 L 2-3
JANUARY 4 vs. Boston College (FP) * 10 ALABAMA-HUNTSVILLE 11 ALABAMA-HUNTSVILLE 17 LAKE SUPERIOR 18 LAKE SUPERIOR 24 NORTHEASTERN * 25 NORTHEASTERN * 31 at New Hampshire *	L 3-4 W 7-1 W 5-0 W 6-3 W 4-2 L 0-4 W 3-0 L 2-4
FEBRUARY 1 at New Hampshire * 7 MAINE * 8 MAINE * 14 at Providence * 15 at Providence * 21 BOSTON UNIVERSITY * 22 BOSTON UNIVERISTY *	L 2-5 L 1-2 W 3-2 T+ 2-2 W 3-0 W 2-0 W 2-0
MARCH 1 at Boston College * 8 BOSTON UNIVERSITY (1) 14 at Boston College (Q) 15 at Boston College (Q) 16 at Boston College (Q)	W+ 2-1 W 3-2 W 7-2 L 2-4 W 4-2

- + overtime
- Hockey East game
- ^ Shillelagh Tournament
- (FP) at Fenway Park
- (1) Hockey East 1st round playoff

vs. UMass Lowell (S)

vs. St. Cloud State (N)

- (Q) Hockey East Quarterfinal (S) Hockey East Semifinal at TD Garden (N) NCAA Regional at St. Paul, Minn.

L 0-4

2013-14 PLAYER AND TEAM STATISTICS

A player in gray completed his Fighting Irish career in 2013-14. ! - freshman

FO	RWARDS	All Games					League Games				
No	Name	GP	G	Α	Р	+/-	GP	G	Α	Р	+/-
18	T. J. Tynan	40	8	30	38	+15	20	5	7	12	+4
21	Bryan Rust	40	17	16	33	+16	20	7	5	12	+4
13	Vince Hinostroza!	34	8	24	32	+6	16	2	8	10	+2
22	Mario Lucia	40	16	15	31	+1	20	8	7	15	Ε
12	Sam Herr	40	14	13	27	+14	20	5	7	12	+4
11	Jeff Costello	40	13	9	22	+8	20	4	5	9	+3
15	Peter Schneider	39	8	8	16	+7	20	3	3	6	+3
27	Austin Wuthrich	40	6	7	13	-1	20	2	1	3	-5
26	Steven Fogarty	33	3	8	11	+1	15	0	2	2	+1
10	David Gerths	36	1	5	6	+6	17	1	2	3	E
16	Mike Voran	33	0	6	6	+2	16	0	3	3	-1
14	Thomas DiPauli	26	3	2	5	Ε	13	0	1	1	-4
17	Ali Thomas!	11	1	1	2	+1	7	1	1	2	+1
19	Garrett Peterson	18	1	0	1	-1	10	0	0	0	-1
24	Joe Aiken	5	0	0	0	Е	3	0	0	0	Ε

DEFENSEMEN All Games						Leag	ue G	ame	S		
No	Name	GP	G	Α	Р	+/-	GP	Ğ	Α	Р	+/-
28	Stephen Johns	40	8	12	20	+5	20	2	4	6	+3
3	Shayne Taker	40	4	14	18	+5	20	1	4	5	-1
5	Robbie Russo	21	4	11	15	+9	9	0	2	2	+2
25	Kevin Lind	40	3	7	10	+22	20	1	3	4	+7
6	Andy Ryan	38	2	5	7	+7	20	1	2	3	Ε
23	Eric Johnson	32	0	5	5	+6	14	0	1	1	+2
8	Ben Ostlie!	12	0	0	0	-3	6	0	0	0	-2
20	Justin Wade!	6	0	0	0	-1	4	0	0	0	Ε
29	Jared Beers	16	0	0	0	+2	10	0	0	0	+1

GOALTENDERS

No	Name	Gms	Min	W-L-T	GA	GAA	Svs	SvPct
1	Steven Summerhays	38	2233:52	21-14-2	76	2.04	912	.923
	Hockey East games	20	1175:32	9-9-2	37	1.89	502	.931
33	Chad Katunar!	5	178:03	2-1-0	7	2.36	52	.881
	Hockey East games	1	28:34	0-0-0	0	0.00	7	1.000
31	Joe Rogers	2	5:49	0-0-0	0	0.00	1	1.000

Team Offense: 3.00 GPG overall (2.15 GPG in Hockey East – ranked 8th) Team Defense: 2.15 GAPG overall (2.00 GAPG in Hockey East - ranked 1st) Power Play: 18.2% overall (12.4% in Hockey East - ranked 7th) Penalty Kill: 84.1% overall (83.5% in Hockey East - ranked 5th)

Notre Dame (History in league play since 1992-93)

Season	CCHA Record	CCHA Tourney
1992-93	5-23-2 (10th)	First Round
1993-94	9-16-5 (8th)	First Round
1994-95	7-19-1 (9th)	Quarterfinals
1995-96	6-20-4 (T-9th)	Did not qualify
1996-97	6-20-1 (T-10th)	Did not qualify
1997-98	12-14-4 (6th)	Quarterfinals
1998-99	15-11-4 (4th)	Quarterfinals
1999-00	11-10-7 (5th)	Semifinals
2000-01	7-15-6 (11th)	Did not qualify
2001-02	12-12-4 (T-7th)	Quarterfinals
2002-03	13-12-3 (T-5th)	Quarterfinals
2003-04	14-11-3 (5th)	Quarterfinals

Season	CCHA Record	CCHA Tourney
2004-05	3-20-5 (12th)	First Round
2005-06	11-13-4 (8th)	First Round
2006-07	21-4-3 (1st)	Won title
2007-08	15-9-4 (4th)	Semifinals
2008-09	21-4-3 (1st)	Won title
2009-10	9-12-7 (9th)	First Round
2010-11	18-7-3 (2nd)	Semifinals
2011-12	12-13-3 (8th)	Quarterfinals
2012-13	17-8-3 (2nd)	Won title
_		

Season	HEA Record	HEA Tourney
2013-14	9-9-2 (T-7th)	Semifinals

2014-15 PROVIDENCE COLLEGE FRIARS

1 2 3 4 5 6 7 9 10	Name Brendan Leahy Logan Day John Gilmour Mark Adams Kyle McKenzie Tom Parisi Drew Brown Trevor Mingoia Mark Jankowski Niko Rufo Stefan Demonoulos	So. Fr. Jr. Sr. So. Jr. Sr. Jr. Jr. So.	Pos. G D D F F F F	Ht. 6-2 6-1 6-0 6-3 6-0 6-0 5-11 5-11 6-3 6-0 5-8	Wt. 210 200 180 210 187 195 185 190 186 190	Hometown Reading, Massachusetts Seminole, Florida Montreal, Quebec Boxford, Massachusetts Aston, Pennsylvania Commack, New York Grass Lake, Michigan Fairport, New York Dundas, Ontario Stoneham, Massachusetts La Mesa, California
12	Stefan Demopoulos	Sr.	F F	5-8	170	La Mesa, California
13 14	Paul de Jersey Ross Mauermann	Jr. Sr.	F	6-3 5-9	205 185	West Vancouver, British Columbia Janesville, Wisconsin
15	Steven McParland	Jr.	F	5-11	192	Schreiber, Ontario
16	Anthony Florentino	So.	D	6-2	210	West Roxbury, Massachusetts
17	Brooks Behling	Jr.	F	6-1	185	Pittsburgh, Pennsylvania
18	Nick Saracino	Jr.	F	5-11	185	St. Louis, Missouri
19	Jake Walman	Fr.	D	6-1	193	Toronto, Ontario
20	Shane Luke	Sr.	F	5-11	180	Dauphin, Manitoba
21	Kevin Rooney	Jr.	F	6-2	190	Canton, Massachusetts
22	Brandon Tanev	Jr.	F	6-0	180	Toronto, Ontario
23	Truman Reed	Fr.	D	6-2	215	Anchorage, Alaska
24	Noel Acciari	Jr.	F F	5-11	205	Johnston, Rhode Island
25 26	Robbie Hennessey Brian Pinho	Fr. Fr.	F	5-10 6-1	185 186	Garnet Valley, Pennsylvania North Andover, Massachusetts
27	Josh Monk	So.	D	6-0	185	Langley, British Columbia
28	Alex Cromwell	Fr.	F	6-2	207	McKinney, Texas
29	Conor MacPhee	So.	F	6-3	200	Windham, New Hampshire
32	Jon Gillies	Jr.	Ġ	6-5	215	South Portland, Maine
35	Nick Ellis	So.	Ğ	6-1	180	Millersville, Maryland

Head Coach: Nate Leaman

Assistant Coaches: Steve Miller, Kris Mayotte Goaltending Coach: Jim McNiff (Merrimack '98)

PROVIDENCE COLLEGE

Location: Providence, Rhode Island Undergraduate Enrollment: 3,866 Home Arena: Schneider Arena Athletics Director: Robert Driscoll, Jr. First Season in Hockey East: 1984-85 Best HE Reg. Season Finish: 2nd (2000-01) Best HE Tourney Finish: 1st (1985, 1996)

FRIARS.COM

@FRIARSHOCKEY

2014-15 STATS

MEDIA GUIDE

BUY TICKETS



NATE LEAMAN HEAD COACH (401) 865-2168

2014-15 SCHEDULE

* Hockey East game • All times Eastern **OCTOBER** 10 at Ohio State 7:05PM 11 at Ohio State 7:05PM US NAT'L -U18 TEAM (Exh) 7PM 16 24 at North Dakota 8:37PM 25 at North Dakota 8:07PM **BOSTON UNIVERSITY *** 31 7PM **NOVEMBER** at Boston University ' 7:05PM MERRIMACK 3 7PM 8 at Merrimack * 7PM **VERMONT** ' 7PM 14 VERMONT * 15 7PM at New Hampshire * 21 7:30PM 22 at New Hampshire * 7PM 25 ARMY 7PM 29 **BOSTON COLLEGE *** 7PM **DECEMBER** 7PM at Northeastern * 6 NORTHEASTERN * 4PM 7PM COLGATE 28 vs. Massachusetts 4PM 29 at Vermont 7:05PM **JANUARY** COLORADO COLLEGE 7PM COLORADO COLLEGE 4PM 4 9 7PM at Brown **BROWN** 7PM 10 23 at UMass Lowell (NESN) * 7PM 24 UMASS LOWELL 7PM 7:30PM 30 at Boston College * **FEBRUARY** 7PM at UConn ' 7 UCONN ' 7PM 13 at Notre Dame (NBCSN) * 7:35PM at Notre Dame (NBCSN) * 8:05PM 14 20 MASSACHUSETTS * 7PM 7PM 21 at Massachusetts 27 MAINE 3 7PM MAINE * 28 7PM



DAN COLLERAN SID (401) 865-2201 dcollera@providence.edu

Record: 22-11-6 (11-7-2 HE - 3rd) **OCTOBER** MINNESOTA STATE 11 MINNESOTA STATE 3-0 12 19 AMERICAN INT'L W 10-4 25 MIAMI W+ 3-2 26 MIAMI T + 4 - 4

NOVEMBER at Boston University * BOSTON UNIVERSITY * W 3-1 W 8 9 at Merrimack * MERRIMACK * 1-0 4-2 3-2 3-0 15 at Vermont * at Vermont * 16 2-3 4-2 22 NEW HAMPSHIRE *

	TILIT I II WITH OTHER		20			
23	NEW HAMPSHIRE *	W	4-2			
27	at Quinnipiac	T+	3-3			
30	BROWN (Mayor's Cup)	W	3-2			
	,					
<u>DECEMBER</u>						

6	at Northeastern *	T+	3-3
20	at Army	W	4-1
29	at Dartmouth @	W	3-2
30	vs. Air Force @	L	2-3

<u>JANUARY</u>								
4	vs. Merrimack (FP)	T+	1-1					
7	NORTHEASTERN*	L	1-2					
10	at Boston College *	L	2-5					
17	at Colorado College	T+	2-2					
18	at Colorado College	W	7-2					
24	UMASS LOWELL *	W	5-4					
25	at UMass Lowell *	L	1-6					
31	BOSTON COLLEGE*	1	0-2					

FEB	RUARY	
11	UCONN	L 2-3
14	NOTRE DAME *	T+ 2-2
15	NOTRE DAME *	L 0-3
21	MASSACHUSETTS*	W 4-3
22	at Massachusetts *	W 2-1
28	at Maine *	W 4-2

MAF	RCH		
1	at Maine *	W	3-2
14	MAINE (Q)	W	3-1
15	MAINE (Q)	W	4-2
21	vs. New Hampshire (S)	L	1-3
28	vs. Quinnipiac (N)	W	4-0
29	vs. Union (N)	L	1-3

2013-14 PLAYER AND TEAM STATISTICS

A player in gray completed his Friar career in 2013-14. ! - freshman

FORWARDS		All Games					League Games					
No	Name	GP	G	Α	Р	+/-		GP	G	Α	Р	+/-
14	Ross Mauermann	39	19	17	36	+20		20	10	8	18	+8
18	Nick Saracino	39	10	18	28	+5		20	4	10	14	+3
10	Mark Jankowski	39	13	12	25	+15		20	6	5	11	+7
24	Noel Acciari	39	11	11	22	+3		20	7	3	10	-1
20	Shane Luke	34	10	10	20	+10		17	5	6	11	+6
19	Derek Army	39	8	10	18	+5		20	2	7	9	+1
22	Brandon Tanev	39	6	9	15	+7		20	4	5	9	+2
9	Trevor Mingoia	26	5	10	15	+2		12	2	2	4	Ε
15	Steven McParland	38	1	10	11	-7		20	0	6	6	-4
29	Conor MacPhee!	25	3	4	7	+2		12	1	1	2	-2
21	Kevin Rooney	36	3	4	7	-2		20	1	1	2	-3
12	Stefan Demopoulos	26	0	7	7	+7		16	0	5	5	+3
7	Drew Brown	16	2	4	6	-3		9	0	3	3	-3
17	Brooks Behling	6	1	3	4	+4		1	0	1	1	+1
11	Niko Rufo!	8	2	1	3	-3		3	0	0	0	-1
13	Paul de Jersey	14	0	3	3	-2		6	0	2	2	-2

DEFENSEMEN		All Games				League Games					
No	Name	GP	G	Α	Р	+/-	GP	Ğ	Α	Р	+/-
3	John Gilmour	39	5	13	18	Ε	20	2	4	6	-1
28	Steven Shamanski	39	6	10	16	+10	20	2	3	5	E
16	Anthony Florentino!	30	5	6	11	+12	16	2	4	6	+6
6	Tom Parisi	36	1	10	11	+9	20	1	6	7	+5
2	Kevin Hart	38	3	6	9	+2	19	1	1	2	-2
5	Kyle McKenzie!	39	0	6	6	+9	20	0	3	3	+3
27	Josh Monk!	11	0	3	3	+2	6	0	3	3	+1
4	Mark Adams	7	1	0	1	+5	3	0	0	0	+1

GOALTENDERS

No	Name	Gms	Min	W-L-T	GA	GAA	Svs	SvPct
32	Jon Gillies	34	2027:00	19-9-5	73	2.16	979	.931
	Hockey East games	20	1178:30	11-6-2	45	2.29	528	.921
35	Nick Ellis	7	331:23	3-2-1	13	2.35	123	.904
	Hockey East games	2	28:43	0-1-0	2	4.18	6	.750

Team Offense: 2.95 GPG overall (2.50 GPG in Hockey East – ranked 6th) Team Defense: 2.26 GAPG overall (2.45 GAPG in Hockey East – ranked 6th)

Power Play: 14.0% overall (8.9% in Hockey East - ranked 11th) Penalty Kill: 87.2% overall (84.3% in Hockey East - ranked 4th)

Providence (History in Hockey East play)

Season	HEA Record	HEA Tourney	Season	HEA Record	HEA Tourney
1984-85	15-14-5 (3rd)	Won title	1999-00	10-13-1 (t-5th)	Quarterfinals
1985-86	11-22-1 (4th)	4th place	2000-01	13-8-3 (t-2nd)	Runner-up
1986-87	7-22-3 (6th)	Quarterfinals	2001-02	8-13-3 (7th)	Quarterfinals
1987-88	8-13-5 (6th)	Semifinals	2002-03	12-9-3 (t-4th)	Quarterfinals
1988-89	13-11-2 (t-3rd)	3rd place	2003-04	7-11-6 (5th)	Quarterfinals
1989-90	11-7-3 (4th)	Quarterfinals	2004-05	6-14-4 (7th)	Quarterfinals
1990-91	10-9-2 (t-4th)	Semifinals	2005-06	14-10-3 (5th)	Quarterfinals
1991-92	11-8-2 (4th)	Semifinals	2006-07	9-15-3 (8th)	Quarterfinals
1992-93	9-12-3 (t-4th)	Quarterfinals	2007-08	11-11-5 (5th)	Quarterfinals
1993-94	9-13-2 (5th)	Quarterfinals	2008-09	4-18-5 (T-9th)	Did not qualify
1994-95	7-11-6 (6th)	Runner-up	2009-10	5-18-4 (10th)	Did not qualify
1995-96	12-9-3 (4th)	Won title	2010-11	4-16-7 (9th)	Did not qualify
1996-97	12-11-1 (4th)	Quarterfinals	2011-12	10-14-3 (7th)	Semifinals
1997-98	9-13-2 (7th)	Quarterfinals	2012-13	13-8-3 (T-3rd)	Semifinals
1998-99	12-11-1 (4th)	Semifinals	2013-14	11-7-2 (3rd)	Semifinals

⁺ overtime * Hockey East game @ Ledyard Bank Classic at Dartmouth (FP) at Fenway Park

⁽Q) Hockey East Quarterfinal (S) Hockey East Semifinal at TD Garden (N) NCAA Regional at Worcester, Mass.

2014-15 VERMONT CATAMOUNTS

No. 1 2 4 5 6 7 8 9 10 12 13 14	Name Mike Santaguida Michael Paliotta Trey Phillips Rob Hamilton Colin Markison Tom Forgione Jonathan Turk Kyle Reynolds Travis Blanleil Mike Stenerson Dan Senkbeil Kevin Irwin	CI. So. Sr. So. Sr. So. Jr. So. Jr. Fr.	Pos. G D D F F F F F F F F	Ht. 5-9 6-4 5-10 6-0 5-10 5-9 5-10 5-7 5-10 6-4 6-0	Wt. 175 205 174 185 185 183 188 170 152 185 218 174	Hometown Mississauga, Ontario Westport, Connecticut Okotoks, Alberta Calgary, Alberta Princeton, New Jersey South Burlington, Vermont Calgary, Alberta Sylvan Lake, Alberta Kelowna, British Columbia Surrey, British Columbia Fremont, California Akron, Ohio
7			F		183	South Burlington, Vermont
	_					
	=					
		Fr.	F	6-0		
15	Yvan Pattyn	Jr.	Ď	6-1	196	St. Anne, Manitoba
16	Mitch Ferguson	Fr.	D	6-0	170	Calgary, Alberta
17	Jake Fallon	Sr.	F	5-10	187	Southlake, Texas
18	Alexx Privitera	Jr.	D	5-11	194	Old Tappan, New Jersey
19	Jarrid Privitera	Fr.	F	5-7	161	Old Tappan, New Jersey
20	Brendan Bradley	So.	F	6-0	170	Warminster, Pennsylvania
21	Mario Puskarich	So.	F	5-9	190	Fort Walton Beach, Florida
22	Brady Shaw	So.	F	6-1	200	Ottawa, Ontario
23	Rob Darrar	Fr.	F	5-9	176	Monroe Township, New Jersey
24	Chris Muscoby	So.	D	5-9	183	Airdrie, Alberta
25	Nick Luukko	Sr.	D	6-3	210	West Chester, Pennsylvania
28	Anthony Petruzzelli	Fr.	F	5-10	179	Federal Way, Washington
29	Malcolm McKinney	So.	F	5-8	164	West Vancouver, British Columbia
30	Pat Feeley	So.	G	6-7	226	Winthrop, Massachusetts
37	Brody Hoffman	Jr.	G	6-4	195	Wilkie, Saskatchewan

Head Coach: Kevin Sneddon

Assistant Coaches: Terry Lovelette, Kevin Patrick (Notre Dame '92),

Kyle Wallack

UNIVERSITY OF VERMONT

Location: Burlington, Vermont
Undergraduate Enrollment: 10,080
Home Arena: Gutterson Fieldhouse
Athletics Director: Bob Corran
First Season in Hockey Fast: 2005-0

First Season in Hockey East: 2005-06 Best HE Reg. Season Finish: 3rd (2007-08) Best HE Tourney Finish: Runner-up (2008)



2014-15 SCHEDULE

* Hoc	key East game • All times	Eastern
ост	OBER	
5	ROYAL MILITARY (Exh)	4PM
11	at Northeastern *	7PM
17	CLARKSON	7:05PM
18	at Clarkson	7PM
25	UCONN *	7:05PM
31	at Notre Dame (NBCSN) *	8:05PM
NOV	<u>EMBER</u>	
1	at Notre Dame *	7:05PM
7	MAINE *	7:05PM
8	MAINE *	7:05PM
14	at Providence *	7PM
15	at Providence *	7PM
21	at UConn *	7PM
22	at Massachusetts *	7:05PM
25	MASSACHUSETTS (NESN) *	
28	at Maine	7PM
29	at Maine	7PM
	EMBER OT LAWDENIOE	7.0504
	ST. LAWRENCE	7:05PM 7PM
13		
28 29	vs. Air Force vs. Providence	7:05PM 7:05PM
	JARY	7:U3PW
<u> 3</u>	at Yale	7PM
3 11	at Dartmouth	4PM
16	NORTHEASTERN *	7:05PM
	NORTHEASTERN	7:05PM
23	BOSTON UNIVERSITY *	7.031 M
24	BOSTON UNIVERSITY *	7PM
31	PENN STATE	1PM
	RUARY	1
6	NEW HAMPSHIRE *	7:05PM
7	NEW HAMPSHIRE *	7:05PM
13	at Boston College *	7:30PM
14		7PM
20	MERRIMACK *	7PM
21	MERRIMACK *	7PM
27	at UMass Lowell *	7:15PM
28	at UMass Lowell *	7PM

@UVMMHOCKEY

2014-15 STATS

MEDIA GUIDE

BUY TICKETS



KEVIN SNEDDON HEAD COACH (802) 656-1414



ALASTAIR INGRAM SID (802) 656-1109 alastair.ingram@uvm.edu

2013-14 RESULTS

Record: 20-15-3 (10-10-0	HE - 7th)
OCTOBER 11 at North Dakota 12 at North Dakota 26 vs. Penn State (at Philadelphia, Pa.)	L 3-5 T+ 2-2 W 5-2
NOVEMBER 1 NOTRE DAME * 2 NOTRE DAME * 8 at Maine * 9 at Maine * 15 PROVIDENCE * 16 PROVIDENCE * 22 at Massachusetts * 24 MASSACHUSETTS * 29 MAINE 30 MAINE	W 2-1 L 2-3 L 0-2 W 4-3 L 2-3 L 0-3 W 3-2 W 2-0 W 3-2 W 5-2
DECEMBER 14 ST. LAWRENCE 17 NORTHEASTERN * 28 CLARKSON ^ 29 CANISIUS ^	W 5-1 L 0-3 W 3-2 W 6-2
JANUARY 3 DARTMOUTH 4 YALE 7 at St. Lawrence 11 at Colgate 17 at Northeastern * 18 at Northeastern 24 at Boston University * 25 at Boston University *	T+ 1-1 T+ 3-3 W 4-2 L 2-3 L 2-3 W 4-1 L 2-4 W 6-2
FEBRUARY 7 at New Hampshire * 8 at New Hampshire * 14 BOSTON COLLEGE * 15 BOSTON COLLEGE * 21 at Merrimack * 22 at Merrimack * 28 UMASS LOWELL *	W 5-2 W 2-1 L 3-4 L 3-5 W 4-1 W 4-3 L+ 0-1
MARCH 1 UMASS LOWELL * 7 MASSACHUSETTS (1) 14 at UMass Lowell (Q) 15 at UMass Lowell (Q) 16 at UMass Lowell (Q) 28 vs. Union (N)	W 3-2 W 2-1 L 2-3 W+ 3-2 L 1-2 L 2-5

- + overtime * Hockey East game
- ^ Catamount Cup
- (1) Hockey East 1st round playoff
- (Q) Hockey East Quarterfinal
- (N) NCAA Regional at Bridgeort, Conn.

2013-14 PLAYER AND TEAM STATISTICS

A player in gray completed his Catamount career in 2013-14. ! - freshman

FO	All Games						League Games					
No	Name	GP	G	Α	Р	+/-		ЭP	G	Α	Р	+/-
3	Chris McCarthy	38	18	24	42	+16	4	20	8	14	22	+7
21	Mario Puskarich!	37	19	17	36	+17	2	20	13	6	19	+8
20	Brendan Bradley!	36	8	13	21	+12	2	20	4	9	13	+10
17	Jake Fallon	37	5	15	20	-1	2	20	1	8	9	-7
23	Connor Brickley	35	5	10	15	+2		19	2	4	6	-2
11	H.T. Lenz	37	4	9	13	+4		19	2	1	3	-1
22	Brady Shaw!	34	6	5	11	Е	•	18	3	2	5	-1
6	Colin Markison	36	7	4	11	-8	•	19	5	0	5	-4
16	Pete Massar	31	6	3	9	-2		17	3	2	5	-4
7	Tom Forgione!	33	4	3	7	-7	•	18	1	1	2	-5
19	Matt White	35	1	6	7	Е	•	17	0	2	2	-1
8	Jonathan Turk	33	3	3	6	-4	•	17	0	1	1	-5
14	Anthony DeCenzo	13	1	4	5	+4		5	0	1	1	-1
18	Robert Polesello	5	2	2	4	+5		3	1	1	2	+2
12	Mike Stenerson!	15	1	1	2	Е		8	1	1	2	Ε
29	Malcolm McKinney!	4	0	0	0	+2		1	0	0	0	Е

DE	All Games					League Games					
No	Name	GP	G	Α	Р	+/-	GP	Ğ	Α	Р	+/-
2	Michael Paliotta	38	5	22	27	+6	20	1	9	10	+1
4	Nick Bruneteau	38	4	12	16	+13	20	2	6	8	-2
5	Rob Hamilton!	38	1	12	13	+1	20	0	6	6	-5
25	Nick Luukko	37	3	5	8	+2	20	1	2	3	-2
15	Yvan Pattyn	37	0	5	5	+3	19	0	4	4	+2
24	Chris Muscoby!	11	2	1	3	+2	4	1	0	1	+1
26	Caylen Walls	26	\cap	1	- 1	+3	16	\cap	1	1	+2

GOALTENDERS

No	Name	Gms	Min	W-L-T	GA	GAA	Svs	SvPct
37	Brody Hoffman	20	1165:33	10-8-1	41	2.11	505	.925
	Hockey East games	10	558:06	4-5-0	21	2.26	243	.920
1	Mike Santaguida	19	1123:45	10-7-2	46	2.46	476	.912
	Hockey East games	11	635:11	6-5-0	26	2.46	257	.908

Team Offense: 2.76 GPG overall (2.45 GPG in Hockey East – ranked 7th) Team Defense: 2.34 GAPG overall (2.40 GAPG in Hockey East – ranked 4th)

Power Play: 15.3% overall (13.7% in Hockey East - ranked 6th) Penalty Kill: 85.2% overall (87.9% in Hockey East - ranked 2nd)

Vermont (History in league play since 1990-91)

Season	ECAC Record	ECAC Tourney	Season	HEA Record	HEA Tourney
1990-91	12-8-2 (6th)	Quarterfinals	2005-06	10-11-6 (6th)	Quarterfinals
1991-92	10-9-3 (7th)	First round	2006-07	12-10-5 (6th)	Quarterfinals
1992-93	10-11-1 (7th)	First round	2007-08	13-9-5 (3rd)	Runner-up
1993-94	10-6-6 (5th)	Quarterfinals	2008-09	15-8-4 (T-3rd)	Quarterfinals
1994-95	11-9-2 (5th)	Quarterfinals	2009-10	9-11-7 (8th)	Semifinals
1995-96	17-2-3 (1st)	3rd place	2010-11	6-14-7 (7th)	Quarterfinals
1996-97	13-6-3 (3rd)	Quarterfinals	2011-12	3-23-1 (10th)	Did not qualify
1997-98	7-11-4 (T-9th)	First round	2012-13	8-13-6 (T-7th)	Quarterfinals
1998-99	7-13-2 (9th)	First round	2013-14	10-10-0 (T-7th)	Quarterfinals
1999-00	3-2-2 (N/A)	Did not qualify			•
2000-01	8-12-2 (T-9th)	5th place			
2001-02	3-18-1 (12th)	Did not qualify			
2002-03	8-14-0 (10th)	Quarterfinals			
2003-04	7-14-1 (11th)	First round			
2004-05	13-6-3 (4th)	4th place			



1987 • 1990 • 1998 • 1999 • 2001 • 2005

• 2007 • 2008 • 2010 • 2011 • 2012

BOSTON UNIVERSITY

1986 • 1991 • 1994 • 1995 • 1997 • 2006 • 2009

UNIVERSITY OF MAINE 1989 • 1992 • 1993 • 2000 • 2004

UMASS LOWELL 2013 • 2014

UNIVERSITY OF NEW HAMPSHIRE 2002 • 2003


NORTHEASTERN UNIVERSITY 1988

PROVIDENCE COLLEGE

1985 • 1996

WIHO WILL BE NEXT?...

THE 2015 HOCKEY EAST
CHAMPIONSHIP TOURNAMENT
MARCH 20-21 AT TO GARDEN



REGULAR SEASON QUICK REFERENCE

Year	Season	Player	Rookie	Coach	Scoring	GAA
	Champion	of the Year	of the Year	of the Year	Leader	Leader
1984-85	Boston College	Chris Terreri	Ken Hodge	Len Ceglarski	Tim Army, PC	Chris Terreri, PC
	24-9-1	Providence	Boston College	Boston College	60 points	3.49 GAA
1985-86	Boston College	Scott Harlow	Scott Young, BU	Jack Parker	Scott Harlow, BC	Scott Gordon, BC
	23-9-2	Boston College	Al Loring, ME	Boston University	67 points	3.42 GAA
1986-87	Boston College	Brian Leetch	Brian Leetch	Bill Riley, Jr.	Craig Janney, BC	Scott King, ME
	26-6-0	Boston College	Boston College	Lowell	74 points	3.06 GAA
1987-88	Maine	Mike McHugh	Mario Thyer	Shawn Walsh	David Capuano, ME	Scott King, ME
	20-4-2	Maine	Maine	Maine	59 points	2.97 GAA
1988-89	Boston College	Greg Brown	Rob Gaudreau, PC	Fern Flaman	Tim Sweeney, BC	David Littman, BC
	16-6-4	Boston College	Scott Pellerin, ME	Northeastern	48 points	3.04 GAA
1989-90	Boston College	Greg Brown	Scott Cashman	Shawn Walsh	David Emma, BC	Scott King, ME
	15-6-0	Boston College	Boston University	Maine	44 points	2.35 GAA
1990-91	Boston College	David Emma	Jeff Levy	Dick Umile	David Emma, BC	Scott LaGrand, BC
	16-5-0	Boston College	New Hampshire	New Hampshire	51 points	3.02 GAA
1991-92	New Hampshire	Scott Pellerin	lan Moran, BC	Jack Parker	Mike Boback, PC	Derek Herlofsky, BU
	15-4-2	Maine	Craig Darby, PC	Boston University	39 points	2.45 GAA
1992-93	Maine	Paul Kariya	Paul Kariya	Shawn Walsh	Paul Kariya, ME	Garth Snow, ME
	22-1-1	Maine	Maine	Maine	63 points	2.01 GAA
1993-94	Boston University	Dwayne Roloson	Greg Bullock	Bruce Crowder	Mike Pomichter, BU	Derek Herlofsky, BU
	21-3-0	UMass Lowell	UMass Lowell	UMass Lowell	33 points	2.27 GAA
1994-95	BU 16-5-3	Chris Imes	Mark Mowers	Shawn Walsh	Greg Bullock, UML	Blair Allison, ME
	Maine 15-3-6	Maine	New Hampshire	Maine	47 points	2.72 GAA
1995-96	Boston U.	Jay Pandolfo	Marty Reasoner	Bruce Crowder	Chris Drury, BU	Tom Noble, BU
	17-5-2	Boston University	Boston College	UMass-Lowell	42 points	2.89 GAA
1996-97	BU 16-4-4	Chris Drury	Greg Koehler	Dick Umile	Chris Drury, BU	Michel Larocque, BU
	UNH 18-6-0	Boston University	UMass Lowell	New Hampshire	41 points	2.57 GAA
1997-98	Boston University	Chris Drury	Brian Gionta	Bruce Crowder	Tom Nolan, UNH (42)	Michel Larocque, BU
	18-4-2	Boston University	Boston College	Northeastern	Marty Reasoner, BC	1.74 GAA
1998-99	New Hampshire	Jason Krog	Darren Haydar	Dick Umile	Jason Krog, UNH	Ty Conklin, UNH
	18-3-3	New Hampshire	New Hampshire	New Hampshire	53 points	1.64 GAA
1999-00	Boston University 15-3-6	Ty Conklin, UNH Mike Mottau, BC	Rick DiPietro Boston University	Jack Parker Boston University	Cory Larose, ME 33 points	Scott Clemmensen, BO
2000-01	Boston College	Brian Gionta	Chuck Kobasew	Paul Pooley	Brian Gionta, BC	Ty Conklin, UNH
	17-5-2	Boston College	Boston College	Providence	35 points	1.83 GAA
2001-02	New Hampshire	Darren Haydar	Sean Collins	Dick Umile	Darren Haydar, UNH	Mike Ayers, UNH
	17-4-3	New Hampshire	New Hampshire	New Hampshire	42 points	1.79 GAA
2002-03	BC 16-6-2	Mike Ayers, UNH	Jimmy Howard	Don Cahoon	Ben Eaves, BC	Matti Kaltiainen, BC
	UNH 15-5-4	Ben Eaves, BC	Maine	Massachusetts	42 points	2.20 GAA, .898 save?
2003-04	Boston College	Steve Saviano	Michel Léveillé	Jerry York	Ryan Shannon, BC	Jimmy Howard, ME
	17-4-3	New Hampshire	Maine	Boston College	Tony Voce, BC	1.15 GAA, .953 svae%
2004-05	Boston College 14-3-7	Patrick Eaves Boston College	Peter Vetri UMass Lowell	Jack Parker Boston University	27 points Jason Guerriero, NU 34 points	Matti Kaltiainen, BC 1.81 GAA, .921 save?
2005-06	Boston University	Chris Collins	Brandon Yip	Jack Parker	Chris Collins, BC	Cory Schneider, BC
	17-7-3	Boston College	Boston University	Boston University	39 points	1.96 GAA, .932 save?
2006-07	New Hampshire	John Curry	Teddy Purcell	Dick Umile	Brian Boyle, BC	John Curry, BU
	18-7-2	Boston University	Maine	New Hampshire	37 points	1.85 GAA, .934 save?
2007-08	New Hampshire	Kevin Regan	Colin Wilson	Kevin Sneddon	Bryan Ewing, BU	Kevin Regan, UNH
	19-5-3	New Hampshire	Boston University	Vermont	35 points	1.83 GAA, .940 save?
2008-09	Boston University	Brad Thiessen	Kieran Millan	Greg Cronin	James Marcou, UMass	Brad Thiessen, NU
	18-5-4	Northeastern	Boston University	Northeastern	Colin Wilson, BU (35)	2.09 GAA, .932 save?
2009-10	New Hampshire	Bobby Butler	Stephane Da Costa	Mark Dennehy, MC	Bobby Butler, UNH	Carter Hutton, UML
	15-6-6	New Hampshire	Merrimack	Dick Umile, UNH	Gustav Nyguist, ME (41)	2.35 GAA, .925 save?
2010-11	Boston College	Paul Thompson	Charlie Coyle	Jerry York	Paul Thompson, UNH	John Muse, BC
	20-6-1	New Hampshire	Boston University	Boston College	42 points	1.84 GAA, .933 save?
2011-12	Boston College	Spencer Abbott	Scott Wilson	Norm Bazin	Spencer Abbott, ME	Parker Milner, BC
	19-7-1	Maine	UMass-Lowell	UMass Lowell	38 points	1.85 GAA, .928 save?
2012-13	UMass Lowell	Johnny Gaudreau	Jon Gillies	Norm Bazin	Johnny Gaudreau, BC	Connor Hellebuyck
	16-9-2	Boston College	Providence	UMass Lowell	36 points	1.38 GAA, .948 save?
2013-14	Boston College	Johnny Gaudreau	Mario Puskarich	Jerry York	Johnny Gaudreau, BC	Thatcher Demko, BC

TOURNAMENT QUICK REFERENCE

	10011	WINEILI ÁO
YEAR	CHAMPIONSHIP GAME	TOURNAMENT MVP
1985	Providence 2, Boston College 1 (20T)	Chris Terreri (PC)
1986	Boston University 9, Boston College 4	Peter Marshall (BU)
1987	Boston College 4, Maine 2	Brian Leetch (BC)
1988	Northeastern 4, Maine 3	Bruce Racine (NU)
1989	Maine 5, Boston College 4	Bob Beers (Maine)
1990	Boston College 4, Maine 3	Scott LaGrand (BC)
1991	Boston University 4, Maine 3 (OT)	Shawn McEachern (BU)
1992	Maine 4, New Hampshire 1	Scott Pellerin (Maine)
1993	Maine 5, Boston University 2	Jim Montgomery (Maine)
1994	Boston University 3, UMass Lowell 2	Dwayne Roloson (UML)
1995	Boston University 3, Providence 2	Bob Bell (PC)
1996	Providence 3, Maine 2	Joe Hulbig (PC)
1997	Boston University 4, New Hampshire 2	Michel Larocque (BU)
1998	Boston College 3, Maine 2	Marty Reasoner (BC)
1999	Boston College 5, UNH 4 (OT)	Blake Bellefeuille (BC)
2000	Maine 2, Boston College 1	Niko Dimitrakos (Maine)
2001	Boston College 5, Providence 3	Chuck Kobasew (BC)
2002	New Hampshire 3, Maine 1	Darren Haydar (UNH)
2003	New Hampshire 1, Boston Univ. 0 (OT)	Sean Fields (BU)
2004	Maine 2, UMass 1 (30T)	Jimmy Howard (Maine)
2005	Boston College 3, New Hampshire 1	Brian Boyle (BC)
2006	Boston U. 2, Boston College 1 (OT)	David Van der Gulik (BU)
2007	Boston College 5, New Hampshire 2	Brock Bradford (BC)
2008	Boston College 4, Vermont 0	Nathan Gerbe (BC)
2009	Boston University 1, UMass Lowell 0	Kieran Millan (BU)
2010	Boston College 7, Maine 6 (OT)	Matt Lombardi (BC)
2011	Boston College 5, Merrimack 3	Cam Atkinson (BC)
2012	Boston College 4, Maine 1	Johnny Gaudreau (BC)
2013	UMass Lowell 1, Boston University 0	Connor Hellebuyck (UML)
2014	UMass Lowell 4, New Hampshire 0	Connor Hellebuyck (UML)

Jeff Jackson, Notre Dame

Nate Leaman, Providence

2014-

3-2-0

FOURNAMENT MVP

2014 HOCKEY EAST TOURNAMENT

FIRST ROUND

#6 Maine 2, #11 Merrimack 0 #7 Vermont 2, #10 Massachusetts 1 #8 Notre Dame 3, #9 Boston University 2

QUARTERFINALS (best-of-three series) #8 Notre Dame def. #1 Boston College, 7-2, 2-4, 4-2 #2 UMass Lowell def. #7 Vermont, 3-2, 2-3 (OT), 2-1 #3 Providence def. #6 Maine, 3-1, 4-2 #4 New Hampshire def. #5 Northeastern, 1-0, 4-5 (OT), 5-4

SEMIFINALS - TD Banknorth Garden

UMass Lowell 4, Notre Dame 0 New Hampshire 3, Providence 1

CHAMPIONSHIP (TD Garden) UMass Lowell 4, New Hampshire 0

ALL-TOURNAMENT TEAM

G: Connor Hellebuyck, UML D: Stephen Johns, ND D: Christian Folin, UML F: Kevin Goumas, UNH F: Joseph Pendenza, UML F: A.J. White, UML



MVP: Connor Hellebuyck, UML

TOURNAMENT BREAKDOWN								
Team	App.	Record	Titles	Last	2nd	Semis	MVPs	ATT
Boston College	30	62-26-2	11	2012	5	20	11	50
Boston University	30	62-36-1	7	2009	3	20	6	34
Maine	28	53-34-0	5	2004	9	19	5	38
Massachusetts (1995-)	16	9-27-0	0	_	1	3	0	6
UMass Lowell	26	35-42-3	2	2014	2	15	3	15
Merrimack (1990-)	19	8-33-0	0	_	1	2	0	3
New Hampshire	28	46-37-2	2	2003	6	16	1	18
Northeastern	23	17-39-1	1	1988	0	7	1	5
Notre Dame (2014-)	1	3-2-0	0	_	0	1	0	1
Providence	27	32-43-1	2	1996	2	12	3	11
Vermont (2006-)	8	8-16-0	0	_	1	2	0	0

TOURNAMENT CHAMPIONSHIPS BY COACH								
Coach, School	Years	Gms	Record	Pct.	Titles Won			
Jerry York, Boston College	1995-present	68	52-15-1	.772	9 ('98, '99, '01, '05, '07, '08, '10, '11, '12)			
Jack Parker, Boston University	1985-2013	98	62-35-1	.638	7 ('86, '91, '94, '95, '97, '06, '09)			
Shawn Walsh, Maine	1985-2001	49	34-15-0	.694	4 (1989, 1992, 1993, 2000)			
Dick Umile, New Hampshire	1991-present	80	45-34-1	.569	2 (2002, 2003)			
Len Ceglarski, Boston College	1985-1992	18	10-7-1	.583	2 (1987, 1990)			
Norm Bazin, UMass Lowell	2012-present	12	9-3-0	.750	2 (2013, 2014)			
Tim Whitehead, UML/Maine	1997-2013	49	24-24-1	.500	1 (2004)			
Paul Pooley, Providence	1995-2005	32	13-19-0	.406	1 (1996)			
Fern Flaman, Northeastern	1985-1989	12	5-7-0	.417	1 (1988)			
Steve Stirling, Providence	1985	4	4-0-0	1.000	1 (1985)			
Hockey East tournament records of other active coaches								
Mark Dennehy, Merrimack	2006- 5-8-0		Jim Madigan,	Northeaste	rn 2012- 1-2-0			
Red Gendron, Maine	2014- 1-2-0		John Michelet					

David Quinn, Boston University

Kevin Sneddon, Vermont

2014-

0-1-0

8-16-0

ALL-TIME TOURNAMENT RESULTS

1985

QUARTERFINALS (two games, mini-game) #5 Lowell def. #4 UNH, 7-6, 4-8, [1-0] #2 Boston U. def. #7 Maine, 7-4, 4-2 #3 Providence def. #6 Northeastern, 3-2, 3-0 **SEMIFINALS (Providence Civic Center)** #3 Providence 5, #2 Boston U. 2 #1 Boston College 6, #5 Lowell 5 **CONSOLATION (Providence Civic Center)**

Boston U. 6, Lowell 4 CHAMPIONSHIP (Providence Civic Center)
Providence 2, Boston College 1 (20T) MVP: Chris Terreri, Providence (Jr., G)

1986

QUARTERFINALS (two games, total goals) #6 Lowell def. #3 Northeastern, 4-2, 3-4 #2 Boston U. def. #7 UNH, 1-1, 4-3 #4 Providence def. #5 Maine, 5-4, 5-2 SEMIFINALS (Providence Civic Center) #2 Boston U. 3, #4 Providence 2 #1 Boston College 5, #6 Lowell 2

CONSOLATION (Providence Civic Center) Lowell 8, Providence 5 **CHAMPIONSHIP** (Providence Civic Center)

Boston U. 9, Boston College 4 MVP: Peter Marshall, Boston U. (Sr., F)

> 1987 **QUARTERFINALS**

#5 Northeastern 3, #4 Boston U. 2 #3 Maine 5, #6 Providence 2 SEMIFINALS (Boston Garden) #3 Maine 5, #2 Lowell 4 #1 Boston College 9, Northeastern 3

CHAMPIONSHIP (Boston Garden) Boston College 4, Maine 2 MVP: Brian Leetch, BC (Fr., D)

> 1988 QUARTERFINALS

(two games, total goals) #4 Lowell def. #5 BC, 3-3, 5-2 #6 Providence def. #3 Boston U., 3-2, 6-4 **SEMIFINALS (Boston Garden)**

(two games, total goals) #2 Northeastern def. #4 Lowell, 3-1, 1-2 #1 Maine def. #6 Providence, 6-5, 11-2 **CHAMPIONSHIP** (Boston Garden)

Northeastern 4, Maine 3 MVP: Bruce Racine, Northeastern (Sr., G)

> 1989 **QUARTERFINALS**

#4 Providence 3, #5 Boston U. 2 #3 Northeastern 5, #6 UNH 4 (OT) **SEMIFINALS (at Boston College)**

#1 Boston College 6, #4 Providence 5 (20T) #2 Maine 3, #3 Northeastern 2 (OT) CONSOLATION (at Boston College)

Providence 3, Northeastern 2 CHAMPIONSHIP (at Boston College)

Maine 5, Boston College 4 MVP: Bob Beers, Maine (Sr., D) 1990

QUARTERFINALS (best-of-three series) #1 BC def. #8 Merrimack, 3-1, 3-6, 8-5 #2 Maine def. #7 Lowell, 7-3, 16-0 #3 Boston U. def. #6 Northeastern, 3-4, 5-2, 5-3 #5 UNH def. #4 Providence, 1-5, 2-0, 7-4

SEMIFINALS (at campus sites) Maine 3, Boston U. 1 Boston College 5, UNH 4 (OT)

CHAMPIONSHIP (at Boston College)

Boston College 4, Maine 3 MVP: Scott LaGrand, BC (Fr., G)

> 1991 *QUARTERFINALS*

#8 Northeastern 6, #1 Boston College 5 #2 Maine 5, #7 Lowell 3 #3 Boston U. 7, #6 Merrimack 1 #4 Providence 4, #5 UNH 1

SEMIFINALS (Boston Garden) Boston U. 7, Providence 5 Maine 4, Northeastern 3 (OT)

CHAMPIONSHIP (Boston Garden) Boston U. 4, Maine 3 (OT) MVP: Shawn McEachern, Boston U. (So., F)

> 1992 *QUARTERFINALS*

#1 Maine 7, #8 Merrimack 0 #2 UNH 4, #7 Northeastern 2 #3 Providence 7, # 6 UMass Lowell 0 #5 Boston College 5, #4 Boston U. 2

SEMIFINALS (Boston Garden) Maine 7, Boston College 3 UNH 5, Providence 3

CHAMPIONSHIP (Boston Garden) Maine 4, UNH 1

MVP: Scott Pellerin, Maine (Sr., F)

1993

QUARTERFINALS (two games, total goals) #1 Maine def. #8 Northeastern 6-1, 9-5 #2 Boston U. def. #7 BC 6-2, 5-1 #3 UNH def. #6 Merrimack 5-3, 9-2 #4 UML def. #5 Providence 7-4, 3-3 (OT) **SEMIFINALS (Boston Garden)**

Maine 7, UMass Lowell 5 Boston U. 2, UNH 0

CONSOLATION (Boston Garden) UMass Lowell 5, UNH 4 (OT) **CHAMPIONSHIP** (Boston Garden)

Maine 5, Boston U. 2 MVP: Jim Montgomery, Maine (Sr., F)

1994

QUARTERFINALS (best-of-three series) #1 Boston U. def. #8 Maine, 8-5, 4-3 #2 UML def. #7 Merrimack, 7-1, 3-0 #3 UNH def. #6 BC, 4-1, 6-5 (20T) #4 Northeastern def. #5 Providence, 4-3, 2-1 (OT) **SEMIFINALS (Boston Garden)**

Boston U. 5, Northeastern 2 UMass Lowell 4, UNH 2 CONSOLATION (Boston Garden)

UNH 4, Northeastern 4
CHAMPIONSHIP (Boston Garden)

Boston U. 3, UMass Lowell 2

MVP: Dwayne Roloson, UML (Sr., G)

1995

PLAY-IN

#9 UMass 5, #8 BC 4 **QUARTERFINALS**

#1 Maine 7, #9 Massachusetts 4 #2 Boston U. 4, #7 Merrimack 3 #6 Providence 3, #3 UNH 2 (OT) #5 UMass Lowell 5, #4 Northeastern 2 SEMIFINALS (Boston Garden)

Boston U. 4, UMass Lowell 2 Providence 7, Maine 3
CONSOLATION (Boston Garden)

Maine 6, UMass Lowell 0 **CHAMPIONSHIP** (Boston Garden) Boston U. 3, Providence 2

MVP: Bob Bell, Providence (Sr., G)

1996

QUARTERFINALS (best-of-three series) #1 Boston U. def. #8 Massachusetts, 5-2, 14-1 #2 UML def. #7 Northeastern, 7-3, 4-3 #3 Maine def. #6 UNH, 4-2, 8-4 #4 Providence def. #5 BC, 5-2, 4-2

SEMIFINALS (FleetCenter) Maine 5, UMass Lowell 2 Providence 5, Boston U., 4 **CONSOLATION (FleetCenter)**

Boston U. 7, UMass Lowell 3 CHAMPIONSHIP (FleetCenter)

Providence 3, Maine 2 MVP: Joe Hulbig, Providence (Sr., F)

1997

QUARTERFINALS (best-of-three series) #1 Boston U. def. #8 Northeastern, 6-2, 7-1 #2 UNH def. #7 Massachusetts, 5-1, 8-2 #6 UML def. #3 Providence, 6-2, 6-5 #5 BC def. #4 Merrimack, 7-6, 5-3 SEMIFINALS (FleetCenter)

Boston U. 3, UMass Lowell 2 UNH 4, Boston College 0

CONSOLATION (FleetCenter) Boston College 2, UMass Lowell 2 (OT) CHAMPIONSHIP (FleetCenter)

Boston U. 4, UNH 2

MVP: Michel Larocque, Boston U. (So., G)

1998

QUARTERFINALS (best-of-three series) #8 Merrimack def. #1 Boston U., 4-1, 5-6, 5-4 #2 BC def. #7 Providence, 4-3, 6-3 #6 Maine def. #3 UNH, 3-2 (2 OT), 5-3 #5 UML def. #4 Northeastern, 8-2, 2-3, 5-1

SEMIFINALS (FleetCenter) Boston College 7, Merrimack 2 Maine 6, UMass Lowell 2

CHAMPIONSHIP (FleetCenter) Boston College 3, University of Maine 2 MVP: Marty Reasoner, BC (Jr., F)

1999

QUARTERFINALS (best-of-three series) #1 UNH def. #8 Merrimack, 3-2, 5-4 #2 Maine def. #7 Massachusetts, 3-1, 5-2 #3 BC def. #6 UMass Lowell, 5-0, 5-4 #4 Providence def. #5 Boston U., 8-2, 2-8, 5-1

SEMIFINALS (FleetCenter) Boston College 3, Maine 2

UNH 6, Providence 2

CHAMPIONSHIP (FleetCenter) Boston College 5, UNH 4 (OT) MVP: Blake Bellefeuille, BC (Jr., F)

ALL-TIME TOURNAMENT RESULTS

2000

QUARTERFINALS (best-of-three series) #1 Boston U. def. #8 Massachusetts, 4-2, 5-2 #2 UNH def. #7 Merrimack, 5-2, 3-2 (OT) #3 BC def. #6 Northeastern, 8-4, 3-2 #4 Maine def. #5 Providence, 5-3, 5-4 (OT)

SEMIFINALS (FleetCenter) Boston College 2, UNH 1 Maine 4, Boston U. 2 CHAMPIONSHIP (FleetCenter)

Maine 2, Boston College 1 MVP: Niko Dimitrakos, Maine (So., F)

2001

QUARTERFINALS (best-of-three series) #1 BC def. #8 Merrimack, 1-0, 5-1 #2 Maine def. #7 Northeastern, 2-1, 6-3 #3 PC def. #6 Boston U., 6-3, 1-2, 4-3 (20T) #5 UML def. #4 UNH, 2-4, 2-1, 2-1 SEMIFINALS (FleetCenter) Boston College 5, UMass Lowell 1

Providence 4, Maine 3

CHAMPIONSHIP (FleetCenter) Boston College 5, Providence 3 MVP: Chuck Kobasew, BC (Fr., F)

2002

QUARTERFINALS (best-of-three series) #1 UNH def. #8 Merrimack, 6-2, 5-4 (OT) #2 Boston U. def. #7 Providence, 3-2, 4-2 #3 Maine def. #6 BC, 7-3, 4-2 #4 UML def. #5 Northeastern, 5-2, 2-4, 3-1 SEMIFINALS (FleetCenter)

UNH 4, UMass Lowell 3 Maine 4, Boston U. 3
CHAMPIONSHIP (FleetCenter)

UNH 3, Maine 1 MVP: Darren Haydar, UNH (Sr., F)

2003

QUARTERFINALS (best-of-three series) #1 UNH def. #8 UMass Lowell, 8-4, 8-4 #2 BC def. #7 Merrimack, 4-1, 2-1 #6 Massachusetts def. #3 Maine, 5-3, 4-2 #5 Boston U. def. #4 Providence, 5-4 (OT), 7-1 **SEMIFINALS (FleetCenter)**

UNH 5, Massachusetts 4 Boston U. 6, Boston College 5 (20T) CHAMPIONSHIP (FleetCenter)

UNH 1, Boston U. 0 (OT) MVP: Sean Fields, Boston U. (Jr., G)

2004

QUARTERFINALS (best-of-three series) #8 Boston U. def. #1 BC, 3-2, 0-4, 4-2 #2 Maine def. #7 Merrimack, 2-1, 3-2 #3 Massachusetts def. #6 UML, 6-3, 3-1 #4 UNH def. #5 PC, 2-1, 3-4 (OT), 1-0 SEMIFINALS (FleetCenter)

Massachusetts 5, UNH 2 Maine 1, Boston U. 0

CHAMPIONSHIP (FleetCenter) Maine 2, Massachusetts 1 (30T) MVP: Jimmy Howard, Maine (So., G)

2005

OUARTERFINALS (best-of-three series) #1 BC def. #8 UMass, 3-2 (OT), 5-1 #2 Boston U. def. #7 Providence, 1-4, 2-0, 2-0 #3 UNH def. #6 Northeastern, 6-1, 4-0 #4 Maine def. #5 UMass Lowell, 7-2, 5-1

SEMIFINALS (TD Banknorth Garden) Boston College 2, Maine 1 (20T) New Hampshire 5, Boston U. 2 CHAMPIONSHIP (TD Banknorth Garden)

Boston College 3, New Hampshire 1 MVP: Brian Boyle, BC (So., F)

2006

QUARTERFINALS (best-of-three series) #1 Boston U. def. #8 UMass, 4-1, 4-1 #2 Maine def. #7 UML, 4-3 (OT), 4-3 #3 BC def. #6 Vermont, 3-2 (OT), 6-2 #4 UNH def. #5 Providence, 4-0, 2-1 (20T) SEMIFINALS (TD Banknorth Garden)

Boston College 4, Maine 1 Boston U. 9, New Hampshire 2

CHAMPIONSHIP (TD Banknorth Garden) Boston U. 2, Boston College 1 (OT) MVP: David Van der Gulik, Boston U. (Sr., F)

2007

QUARTERFINALS (best-of-three series) #1 UNH def. #8 Providence, 4-0, 6-0 #2 BC def. #7 Northeastern, 3-0, 7-1 #3 Boston U. vs. #6 Vermont, 2-3, 2-0, 3-2 (OT) #4 UMass vs. #5 Maine, 3-2, 5-2

SEMIFINALS (TD Banknorth Garden) New Hampshire 3, UMass 2 (20T) Boston College 6, Boston U. 2

CHAMPIONSHIP (TD Banknorth Garden) Boston College 5, New Hampshire 2 MVP: Brock Bradford, BC (So., F)

2008

QUARTERFINALS (best-of-three series) #1 UNH def. #8 Massachusetts, 4-1, 7-2 #2 Boston U. def. #7 UML, 5-3, 1-4, 4-2 #3 Vermont def. #6 Northeastern, 1-0, 1-2 (OT), 4-1 #4 BC def. #5 PC, 5-1, 5-1 SEMIFINALS (TD Banknorth Garden)

BC 5, UNH 4 (30T)

Vermont 3, Boston U. 1
CHAMPIONSHIP (TD Banknorth Garden) Boston College 4, Vermont 0 **MVP:** Nathan Gerbe, BC (Jr., F)

2009

QUARTERFINALS (best-of-three series) #1 Boston U. def. #8 Maine, 2-1, 3-6, 6-2 #2 NU def. #7 Massachusetts, 1-2, 4-1, 3-2 (OT) #6 BC def. #3 New Hampshire, 5-3, 1-0 #5 UMass-Lowell def. #4 Vermont, 4-3 OT, 4-2 SEMIFINALS (TD Banknorth Garden)

Boston U. 3, Boston College 2 UMass-Lowell 3, Northeastern 2 (OT) CHAMPIONSHIP (TD Banknorth Garden)
Boston U. 1, UMass-Lowell 0 MVP: Kieran Millan, Boston U. (Fr., G)

2010

QUARTERFINALS (best-of-three series) #8 Vermont def. #1 New Hampshire, 4-7, 1-0, 1-0 (OT) #2 Boston College def. #7 UMass, 6-5, 5-2 #3 BU def. #6 Merrimack, 3-2, 2-3 (OT), 3-0 #4 Maine def. #5 UML, 1-2, 2-0, 3-2 (OT)

SEMIFINALS (TD Garden) Maine 5, Boston U. 2 Boston College 3, Vermont 0
CHAMPIONSHIP (TD Garden) Boston College 7, Maine 6 (OT) MVP: Matt Lombardi, BC (Sr., F)

2011 QUARTERFINALS (best-of-three series) #1 Boston College def. #8 UMass, 4-1, 4-2 #2 New Hampshire def. #7 Vermont, 3-1, 4-3 #6 Northeastern def. #3 Boston U., 4-2, 2-5, 5-4 #4 Merrimack def. Maine, 5-4, 6-2 SEMIFINALS (TD Garden)

Boston College 5, Northeastern 4 Merrimack 4, New Hampshire 1 CHAMPIONSHIP (TD Garden) Boston College 5, Merrimack 3

MVP: Cam Atkinson, BC (Jr., F)

2012

QUARTERFINALS (best-of-three series) #1 Boston College def. #8 UMass, 2-1, 3-2 #7 Providence def. #2 UML, 5-3, 2-3 (OT), 1-0 #3 BU def. #6 UNH, 2-3 (2OT), 4-2, 5-4 (2OT) #4 Maine def. #5 Merrimack, 2-1, 2-5, 2-1

SEMIFINALS (TD Garden) Boston College 4, Providence 2 Maine 5, Boston University 3
CHAMPIONSHIP (TD Garden) Boston College 4, Maine 1 MVP: Johnny Gaudreau, BC (Fr., F)

2013

QUARTERFINALS (best-of-three series) #1 UMass-Lowell def. #8 Maine, 4-1, 2-1 (OT) #2 Boston College def. #7 Vermont, 4-2, 4-1 #3 Boston U. def. #6 Merrimack, 3-0, 5-3 #4 Providence def. #5 New Hampshire, 3-2, 1-4, 3-2 **SEMIFINALS (TD Garden)**

UMass Lowell 2, Providence 1 Boston University 6, Boston College 3 CHAMPIONSHIP (TD Garden) UMass Lowell 1, Boston University 0

MVP: Connor Hellebuyck, UML (Fr., G)

2014

FIRST ROUND

#6 Maine 2, #11 Merrimack 0 #7 Vermont 2, #10 Massachusetts 1 #8 Notre Dame 3, #9 Boston University 2 **QUARTERFINALS** (best-of-three series) #8 Notre Dame def. #1 BC, 7-2, 2-4, 4-2 #2 UMass Lowell def. #7 UVM, 3-2, 2-3 (OT), 2-1 #3 Providence def. #6 Maine, 3-1, 4-2 #4 UNH def. #5 Northeastern, 1-0, 4-5 (OT), 5-4

SEMIFINALS (TD Garden) UMass Lowell 4, Notre Dame 0 New Hampshire 3, Providence 1 CHAMPIONSHIP (TD Garden) UMass Lowell 4, New Hampshire 0 MVP: Connor Hellebuyck, UML (So., G)

@ H D C K E Y TWITTER EAST

1984-85 SEASON SNAPSHOT

Regular Season Champion

BOSTON COLLEGE

Tournament Champion

PROVIDENCE

Player of the Year CHRIS TERRERI Jr. G, Providence

Coach of the Year: **Len Ceglarski, Boston College** Rookie of the Year: **Ken Hodge, Boston College**

Hockey East All-Stars (*All-Americans)								
First Team	Position	Second Team						
Chris Terreri (PC) *	G	Bruce Racine (NU)						
Jim Averill (NU) *	D	Paul Ames (UL)						
Peter Taglianetti (PC) *	D	Scott Shaunessy (BU)						
Tim Army (PC) *	F	* Doug Brown (BC)						
John Cullen (BU)	F	Scott Harlow (BC)						
Rod Isbister (NU)	F	* Bob Sweeney (BC)						

All-Rookie Team	
Bruce Racine (NU)	G
Paul Cavallini (PC)	D
Shawn Whitham (PC)	D
Clark Donatelli (BU)	F
Ken Hodge (BC)	F
Steve Leach (UNH)	F
Jon Morris (UL)	F



	<u>Standings</u>	GP	W	L	T	Pts	GF	GPG	GA	GAPG	PP Pct.	PK Pct.	<u>Overall</u>
1.	Boston College	34	24	9	1	49	182	5.36 (1)	125	3.68 (1)	28.2 (1)	79.3 (2)	28-15-2
2.	Boston University	34	19	11	4	42	139	4.09 (t2)	132	3.89 (3)	19.8 (4)	77.5 (6)	24-14-4
3.	Providence	34	15	14	5	35	119	3.50 (6)	127	3.74 (2)	22.6 (t2)	80.4 (1)	23-17-5
4.	New Hampshire	34	12	21	1	25	139	4.09 (t2)	152	4.47 (4)	19.1 (5)	77.8 (5)	16-26-1
5.	Lowell	34	11	21	2	24	125	3.68 (4)	169	4.97 (6)	18.9 (6)	79.1 (3)	15-25-2
6.	Northeastern	34	11	22	1	23	120	3.53 (5)	155	4.56 (5)	22.6 (t2)	77.9 (4)	13-24-1
7.	Maine	34	8	26	0	16	105	3.09 (7)	185	5.45 (7)	11.9 (7)	70.7 (7)	12-29-1

LEADERS (league games)

Points 1. Tim Army (PC) 2. Scott Harlow (BC) 3. John Cullen (BU) Rod Isbister (NU) Bob Sweeney (BC)	60 57 51 51 51
Goals 1. Scott Harlow (BC) 2. Bob Sweeney (BC) 3. John Cullen (BU) Steve Rooney (PC) 5. Tim Army (PC) Doug Brown (BC) Rob Isbister (NU) Mark Lori (NU) Jon Morris (UL)	29 27 25 25 21 21 21 21 21
Goals Against Average 1. Chris Terreri (PC) 2. Scott Gordon (BC) 3. Bruce Racine (NU) 4. Bruce Gilles (UNH) 5. Dana Demole (UL)	3.49 3.67 4.09 4.34 4.77
Save Percentage 1. Chris Terreri (PC) 2. Scott Gordon (BC) 3. Bruce Gilles (UNH)	.905 .890 .887

4. Jean Lacoste (ME)

Bruce Racine (NU)

.866

.866

NCAA TOURNAMENT

Quarterfinals
Minnesota 7, at BC 5
at BC 4, Minnesota 1
(BC wins series, 9-8)
at Michigan St. 3, Providence 2
Providence 4, at Michigan St. 2
(Providence wins series, 6-5)

Semifinals Providence 3, BC 3 (30T)

Consolation
Minnesota-Duluth 7, BC 6 (OT)

<u>CHAMPIONSHIP</u> Rensselaer 2, Providence 1

Chris Terreri, Providence Most Outstanding Player

1985 HOCKEY EAST TOURNAMENT

QUARTERFINALS (two games, [mini-game]) #5 Lowell def. #4 New Hampshire, 7-6, 4-8, [1-0] #2 Boston University def. #7 Maine, 7-4, 4-2 #3 Providence def. #6 Northeastern, 3-2, 3-0

SEMIFINALS – Providence Civic Center
Providence 5, Boston University 2
#1 Boston College 6, Lowell 5

CONSOLATION – Providence Civic CenterBoston University 6, Lowell 4

CHAMPIONSHIP – Providence Civic CenterProvidence 2, Boston College 1 (20T)

ALL-TOURNAMENT TEAM
G: Chris Terreri (PC)
D: Dominic Campedelli (BC)
D: Peter Taglianetti (PC)
F: Doug Brown (BC)
F: Clark Donatelli (BU)
F: Jon Morris (UL)

MVP: Chris Terreri



1985-86 SEASON SNAPSHOT

Regular Season Champion

BOSTON COLLEGE

Tournament Champion

BOSTON UNIVERSITY

Player of the Year SCOTT HARLOW Sr. F, Boston College

Coach of the Year: Jack Parker, Boston University

Rookies of the Year: Al Loring, Maine and Scott Young, Boston University

HOCKEY EAST ALL-STARS (*All-Americans)

First Team		<u>Position</u>	Second Team
Scott Gordon	(BC)	G	Terry Taillefer (BU)
Claude Lodin	(NU)	D	Bob Emery (BC)
David Quinn (F	3U)	D	Paul Fitzsimmons (NU)
Scott Shaune	ssy (BU)	D	
John Cullen (E	3U) *	F	* Doug Brown (BC)
Scott Harlow	(BC) *	F	Gord Cruickshank (PC)
Jay Heinbuck	(NU)	F	* Clark Donatelli (BU)
Other All-Amer	cans: Chris	Terreri (PC,	G) and Jay Octeau (BU, D)

All-Rookie Team
None selected



	<u>Standings</u>	GP	W	L	T	Pts	GF	GPG	GA	GAPG	PP Pct.	PK Pct.	<u>Overall</u>
1.	Boston College	34	23	9	2	48	158	4.65 (2)	123	3.62 (1)	23.5 (1)	84.7 (1)	26-13-3
2.	Boston University	34	20	11	3	43	147	4.33 (3)	127	3.74 (2)	22.6 (2)	81.5 (3)	25-14-4
3.	Northeastern	34	18	14	2	38	165	4.87 (1)	158	4.65 (4)	21.3 (3)	84.0 (2)	20-17-2
4.	Providence	34	11	22	1	23	105	3.09 (7)	140	4.12 (3)	18.2 (4)	79.7 (4)	14-24-1
5.	Maine	34	8	25	1	17	118	3.47 (t4)	177	5.21 (6)	12.6 (7)	77.0 (5)	11-28-1
6.	Lowell	34	5	27	2	12	118	3.47(t4)	166	4.89 (5)	16.8 (6)	66.7 (7)	11-29-2
	New Hampshire	34	5	27	2	12	114	3.36 (6)	188	5.53 (7)	17.9 (5)	71.4 (6)	5-29-3

LEADERS (league games)

Points 1. Scott Harlow (BC) 2. Jay Heinbuck (NU) 3. John Cullen (BU) 4. Clark Donatelli (BU) 5. Rod Isbister (NU)	67 65 59 51 49
Goals 1. Scott Harlow (BC) 2. Gord Cruickshank (PC) 3. Jay Heinbuck (NU) 4. Rod Isbister (NU) 5. Clark Donatelli (BU)	32 29 27 23 22
Goals Against Average 1. Scott Gordon (BC) 2. Dave Littman (BC) 3. Bob Deraney (BU) 4. Terry Taillefer (BU) 5. Chris Terreri (PC)	3.42 3.46 3.48 3.50 3.87
Save Percentage 1. Chris Terreri (PC) 2. Bob Deraney (BU) 3. Scott Gordon (BC) Terry Taillefer (BU) 5. Dave Littman (BC)	.901 .894 .889 .889

NCAA TOURNAMENT

Quarterfinals
Minnesota 6, at BU 4
Minnesota 5, at BU 3
(Minnesota wins series, 11-7)
at Michigan St. 6, BC 4
at Michigan St. 4, BC 2
(Michigan St. wins series, 10-6)

1986 HOCKEY EAST TOURNAMENT

QUARTERFINALS (two games, total goals) #6 Lowell def. #3 Northeastern, 4-2, 3-4 #2 Boston University def. #7 New Hampshire, 1-1, 4-3 #4 Providence def. #5 Maine, 5-4, 5-2

SEMIFINALS - Providence Civic Center

Boston University 3, Providence 2 #1 Boston College 5, Lowell 2

CONSOLATION – Providence Civic Center Lowell 8, Providence 5

CHAMPIONSHIP – Providence Civic Center Boston University 9, Boston College 4

ALL-TOURNAMENT TEAM

G: Terry Taillefer (BU)
D: David Quinn (BU)
D: Scott Shaunessy (BU)
F: Ken Hodge (BC)
F: Peter Marshall (BU)
F: Jeff Sveen (BU)



MVP: Peter Marshall

1986-87 SEASON SNAPSHOT

Regular Season Champion

BOSTON COLLEGE

Tournament Champion

BOSTON COLLEGE

Player of the Year **BRIAN LEETCH**


BRIAN LEETCH Fr. D, Boston College

Coach of the Year: Bill Riley Jr., Lowell

Rookie of the Year: Brian Leetch, Boston College

HOCKEY EAST ALL-STARS (*All-Americans)

First Team	Position	Second Team	All-Rookie Team	
Bruce Racine (NU) *	G	Dave Delfino (UL)	Matt Merten (PC)	G
Brian Leetch (BC) *	D	Paul Ames (UL)	Greg Brown (BC)	D
Eric Weinrich (ME) *	D	Jack Capuano (ME)	Brian Leetch (BC)	D
Craig Janney (BC) *	F	Gord Cruickshank (PC)	Rick Bennett (PC)	F
Jon Morris (UL) *	F	John Cullen (BU)	David Capuano (ME)	F
Kevin Stevens (BC) *	F	Dan Shea (BC)	Randy LeBrasseur (UL)	F



	<u>Standings</u>	GP	W	L	Т	Pts	GF	GPG	GA	GAPG	PP Pct.	PK Pct.	<u>Overall</u>
1.	Boston College	32	26	6	0	52	203	6.35 (1)	121	3.79 (2)	33.3 (1)	78.8 (4)	31-8-0
2.	Lowell	32	20	10	2	42	146	4.57 (3)	136	4.25 (4)	20.6 (4)	75.2 (5)	22-12-2
3.	Maine	32	19	12	1	39	159	4.97 (2)	117	3.66 (1)	30.5 (2)	86.4 (1)	24-16-2
4.	Boston University	32	15	14	3	33	134	4.19 (4)	132	4.13 (3)	16.6 (7)	83.0 (2)	19-15-3
5.	Northeastern	32	11	18	3	25	110	3.44 (5)	139	4.35 (5)	17.5 (6)	79.9 (3)	12-21-3
6.	Providence	32	7	22	3	17	104	3.25 (7)	156	4.88 (6)	18.2 (5)	72.6 (7)	7-23-3
7.	New Hampshire	32	5	24	3	13	105	3.29 (6)	179	5.60 (7)	21.0 (3)	73.3 (6)	8-27-3

LEADERS (league games)

Points

1. Craig Janney (BC) 2. Dan Shea (BC) 3. Kevin Stevens (BC) 4. Jon Morris (UL) 5. Ken Hodge (BC)	74 60 58 55 50
Goals 1. Kevin Stevens (BC) 2. Tim Sweeney (BC) 3. Gord Cruickshank (PC) 4. Jon Morris (UL) 5. Craig Janney (BC)	30 29 27 24 23
Goals Against Average 1. Scott King (ME) 2. Dave Littman (BC) 3. Bob Deraney (BU) 4. Al Loring (ME) 5. Bruce Racine (NU)	3.06 3.32 3.78 3.89 3.99

.897

.887

.885

.884

.877

Save Percentage

1. Scott King (ME)

2. Dave Littman (BC)

3. Bob Deraney (BU)

4. Terry Taillefer (BU)

5. Al Loring (ME)

NCAA TOURNAMENT

Quarterfinals

Minnesota 4, at BC 1 at BC 3, Minnesota 2 (Minnesota wins series, 6-4) at Michigan St. 6, Maine 2 at Michigan St. 5, Maine 3 (Michigan St. wins series, 11-5)

1987 HOCKEY EAST TOURNAMENT

QUARTERFINALS

#5 Northeastern 3, #4 Boston University 2 #3 Maine 5, #6 Providence 2

SEMIFINALS


Maine 5, #2 Lowell 4 #1 Boston College 9, Northeastern 3

CHAMPIONSHIP - Boston Garden

Boston College 4, Maine 2

ALL-TOURNAMENT TEAM

G: Al Loring (ME)
D: Brian Leetch (BC)
D: Eric Weinrich (ME)
F: Ken Hodge (BC)
F: Craig Janney (BC)
F: Mike McHugh (ME)



MVP: Brian Leetch

1987-88 SEASON SNAPSHOT Tournament Champion

Regular Season Champion

MAINE

NORTHEASTERN

Player of the Year MIKE McHUGH Sr. F, Maine



Coach of the Year: Shawn Walsh, Maine Rookie of the Year: Mario Thyer, Maine

HOCKEY EAST ALL-STARS (*All-Americans)

First Team	Position	Second Team	All-Rookie Team	
Scott King (ME)	G	David Littman (BC)	Pat Morrison (UNH)	G
Jack Capuano (ME) *	D	Claude Lodin (NU)	Will Averill (NU)	D
Brian Dowd (NU) *	D	Carl Valimont (UL)	Tom Dion (BU)	D
David Capuano (ME) *	F	* Mike Golden (ME)	David Emma (BC)	F
Mike McHugh (ME) *	F	Mike Kelfer (BU)	Mario Thyer (ME)	F
David O'Brien (NU)	F	Dan Shea (BC)	Chris Winnes (UNH)	F

Other All-Americans:

Gord Cruickshank (PC, F) and Bruce Racine (NU, G)

	Standings	GP	W	L	Т	Pts	GF	GPG	GA	GAPG	PP Pct.	PK Pct.	<u>Overall</u>
1.	Maine	26	20	4	2	44	159	6.12(1)	90	3.46 (1)	28.1 (1)	77.7 (2)	34-8-2
2.	Northeastern	26	13	9	4	30	115	4.42 (3)	107	4.00 (2)	22.9 (3)	77.6 (t3)	21-13-3
3.	Boston University	26	11	12	3	25	116	4.46 (2)	117	4.50 (3)	20.7 (6)	74.6 (6)	14-17-3
4.	Lowell	26	12	14	0	24	111	4.27 (4)	119	4.58 (t4)	22.7 (5)	74.4 (7)	20-17-2
5.	Boston College	26	10	14	2	22	104	4.00 (5)	119	4.58 (t4)	21.8 (4)	77.6 (t3)	13-18-3
6.	Providence	26	8	13	5	21	97	3.73 (6)	119	4.58 (t4)	23.9 (2)	75.5 (5)	13-18-5
7.	New Hampshire	26	6	18	2	14	86	3.31 (7)	128	4.92 (7)	13.4 (7)	78.8 (1)	7-20-3

LEADERS (league games)

Points

1. David Capuano (ME)	59
2. Mike McHugh (ME)	42
3. Mike Golden (ME)	41
Mike Kelfer (BU)	41
Mario Thyer (ME)	41
-	

Goals

1. David Capuano (ME)	25
2. Jeff Flaherty (UL)	22
3. Gord Cruickshank (PC)	21
Mike Kelfer (BU)	21
Mike McHugh (ME)	21

Goale Against Avorago

Guais Agailist Average	
1. Scott King (ME)	2.97
2. Bruce Racine (NU)	3.84
3. David Littman (BC)	3.97
4. Dave Delfino (UL)	4.22
5. Mark Romaine (PC)	4.23

Save Percentage

1. Scott King (MĒ)	.902
2. Dave Littman (BC)	.889
3. Peter Fish (BU)	.887
4. Bruce Racine (NU)	.882
5. Pat Morrison (UNH)	.875

NCAA TOURNAMENT

(Merrimack competing as an Independent)

First Round

at Northeastern 5, Merrimack 3 Merrimack 7, at Northeastern 3 (Merrimack wins series, 10-8) at Wisconsin 7, Lowell 1 Lowell 4, at Wisconsin 4 (Wisconsin wins series, 11-5)

Quarterfinals

Merrimack 4, at Lake Superior 3 at Lake Superior 5, Merrimack 0 (LSSU wins series, 8-4) at Maine 5, Bowling Green 1 at Maine 4, Bowling Green 3 (Maine wins series, 9-4)

Semifinals

Lake Superior 6, Maine 3

Consolation Maine 5, Minnesota 2

1988 HOCKEY EAST TOURNAMENT

QUARTERFINALS (two games, total goals) #4 Lowell def. #5 Boston College, 3-3, 5-2 #6 Providence def. #3 Boston University, 3-2, 6-4


> SEMIFINALS (two games, total goals) #2 Northeastern def. Lowell, 3-1, 1-2 #1 Maine def. Providence, 6-5, 11-2

CHAMPIONSHIP - Boston Garden Northeastern 4, Maine 3

ALL-TOURNAMENT TEAM

G: Bruce Racine (NU) D: Jack Capuano (ME) D: Brian Dowd (NU) F: Mike McHugh (ME) F: Harry Mews (NU) F: Rico Rossi (NU) F: Mario Thyer (ME)

MVP: Bruce Racine



1988-89 SEASON SNAPSHOT

Regular Season Champion **BOSTON COLLEGE**

Tournament Champion

MAINE

Player of the Year GREG BROWN So. D, Boston College

Coach of the Year: Fern Flaman, Northeastern

Rookies of the Year: Rob Gaudreau, Providence, and Scott Pellerin, Maine

HOCKEY EAST ALL-STARS (*All-Americans)

First Team	Position	Second Team	All-Rookie Team	
David Littman (BC) *	G	Scott King (ME)	Mark Richards (UL)	G
Greg Brown (BC) *	D	* Bob Beers (ME)	Keith Carney (ME)	D
Jim Hughes (PC)	D	Rob Cowie (NU)	Shaun Kane (PC)	D
Dave Buda (NU)	F	David Emma (BC)	Rob Gaudreau (PC)	F
David Capuano (ME) *	F	Mike Kelfer (BU)	Steve Heinze (BC)	F
Tim Sweeney (BC) *	F	Harry Mews (NU)	Scott Pellerin (ME)	F

Other All-American: Rick Bennett (PC, F)



	Standings	GP	W	L	Т	Pts	GF	GPG	GA	GAPG	PP Pct.	PK Pct.	Overall
1.	Boston College	26	16	6	4	36	122	4.69 (3)	89	3.23 (1)	28.8 (1)	85.8 (1)	25-11-4
2.	Maine	26	17	9	0	34	127	4.88 (1)	97	3.73 (2)	26.4 (2)	79.6 (3)	31-14-0
3.	Northeastern	26	13	11	2	28	126	4.84 (2)	120	4.61 (t5)	23.2 (5)	81.5 (2)	18-16-2
	Providence	26	13	11	2	28	106	4.07 (5)	112	4.30 (3)	23.9 (3)	76.1 (5)	22-18-2
5.	Boston University	26	10	15	1	21	114	4.38 (4)	116	4.46 (4)	23.5 (4)	79.0 (4)	14-21-1
6.	New Hampshire	26	9	17	0	18	75	2.88 (7)	120	4.61 (t5)	16.5 (7)	75.8 (6)	12-22-0
7.	Lowell	26	4	21	1	9	82	3.14 (6)	156	6.00 (7)	20.4 (6)	70.9 (7)	8-24-2

LEADERS (league games)

Points 1. Tim Sweeney (BC) 2. David Capuano (ME) 3. Mike Kelfer (BU) 4. David Emma (BC) 5. David Tomlinson (BU)	48 43 41 38 37
Goals 1. David Capuano (ME) 2. Steve Heinze (BC) 3. Dave Buda (NU) 4. Rob Gaudreau (PC) Mike Kelfer (BU) Joe Sacco (BU) Tim Sweeney (BC)	24 19 18 16 16 16
Goals Against Average 1. David Littman (BC) 2. Peter Fish (BU) 3. Matt DelGuidice (ME) 4. Scott King (ME) 5. Matt Merten (PC)	3.04 3.38 3.46 3.60 3.98
Save Percentage 1. David Littman (BC)	.903

.888

.884

.871

.863

2. Peter Fish (BU)

4. Scott King (ME)

5. Matt Merten (PC)

3. Matt DelGuidice (ME)

NCAA TOURNAMENT

First Round
at No. Michigan 9, Providence 5
Providence 4, at No. Michigan 2
Providence 2, at No. Michigan 0
at BC 8, Bowling Green 5
at BC 4, Bowling Green 2

Quarterfinals
Providence 8, at Maine 6
at Maine 3, Providence 2
at Maine 4, Providence 3 (20T)
BC 6, at Michigan St. 3
at Michigan St. 7, BC 2
at Michigan St. 5, BC 4 (0T)

<u>Semifinals</u> Minnesota 7, Maine 4

Consolation
Michigan St. 7, Maine 4

1989 HOCKEY EAST TOURNAMENT

QUARTERFINALS

#4 Providence 3, #5 Boston University 2 #3 Northeastern 5, #6 New Hampshire 4 (OT)

SEMIFINALS – Boston College

#1 Boston College 6, Providence 5 (2 OT) #2 Maine 3, Northeastern 2 (OT)

CONSOLATION - Boston College

Providence 3, Northeastern 2


CHAMPIONSHIP - Boston College

Maine 5, Boston College 4

ALL-TOURNAMENT TEAM

G: Matt DelGuidice (ME)
D: Bob Beers (ME)
D: Greg Brown (BC)
F: Tim Sweeney (BC)
F: Steve Heinze (BC)
F: Guy Perron (ME)

MVP: Bob Beers



1989-90 SEASON SNAPSHOT

Regular Season Champion

BOSTON COLLEGE

Tournament Champion **BOSTON COLLEGE**

Player of the Year

GREG BROWN Jr. D, Boston College

Coach of the Year: Shawn Walsh, Maine

Rookie of the Year: Scott Cashman, Boston University

HOCKEY EAST ALL-STARS (*All-Americans)

First leam	<u>Position</u>	Second leam
Scott King (ME)	G	Scott Cashman (BU)
Greg Brown (BC) *	D	* Keith Carney (ME)
Rob Cowie (NU) *	D	Jeff Serowik (PC)
Mike Boback (PC)	F	Rick Bennett (PC)
David Emma (BC) *	F	Shawn McEachern (BU)
Steve Heinze (BC) *	F	Harry Mews (NU)
011 411 4		D (ME E)

Other All-American: Jean Yves-Roy (ME, F)

All-Rookie Team	
Scott Cashman (BU)	G
Peter Ahola (BU)	D
Ted Crowley (BC)	D
Tony Amonte (BU)	F
Jim Montgomery (ME)	F
Jean-Yves Roy (ME)	F



	<u>Standings</u>	GP	W	L	Т	Pts	GF	GPG	GA	GAPG	PP Pct.	PK Pct.	<u>Overall</u>
1.	Boston College	21	15	6	0	30	101	4.81 (1)	69	3.29 (t 3)	17.8 (6)	84.6 (1)	28-13-1
2.	Maine	21	14	6	1	29	88	4.19 (t4)	57	2.71(1)	18.3 (5)	83.0 (2)	33-11-2
3.	Boston University	21	12	7	2	26	88	4.19 (t4)	63	3.00 (2)	21.4 (3)	81.6 (4)	25-17-2
4.	Providence	21	11	7	3	25	90	4.28 (3)	69	3.29 (t 3)	20.7 (4)	80.0 (5)	22-10-3
5.	New Hampshire	21	8	9	4	20	86	4.09 (6)	86	4.09 (5)	23.9 (2)	76.2 (6)	17-17-5
	Northeastern	21	9	10	2	20	96	4.57 (2)	100	4.76 (6)	31.4(1)	82.2 (3)	16-19-2
7.	Lowell	21	5	14	2	12	65	3.09 (7)	106	5.04 (7)	17.7 (7)	73.8 (7)	13-20-2
8.	Merrimack	21	3	18	0	6	64	3.04 (8)	128	6.09 (8)	16.1 (8)	64.2 (8)	10-24-1

LEADERS (league games)

Points

1. David Emma (BC)	44
2. Steve Heinze (BC)	37
3. Rob Cowie (NU)	30
Harry Mews (NU)	30
Marty McInnis (BC)	30
,	

Goals

1. David Emma (BC)	21
2. Steve Heinze (BC)	20
3. Jean-Yves Roy (ME)	14
Brian Sullivan (NU)	14
5. Rob Gaudreau (PC)	13

Goals Against Average

1. Scott King (ME)	2.35
2. Scott LaGrand (BC)	2.47
3. Matt Merten (PC)	2.83
4. Scott Cashman (BU)	2.92
5. Matt DelGuidice (ME)	3.05

Save Percentage

Save Percentage	
1. Scott LaGrand (BC)	.909
2. Pat Szturm (UNH)	.907
3. Scott King (ME)	.906
4. Scott Cashman (BU)	.903
5. Matt DelGuidice (ME)	.901

NCAA TOURNAMENT

First Round

at Maine 8, Bowling Green 4 at Maine 5, Bowling Green 2 North Dakota 8, at BU 5 at Boston U. 5, North Dakota 3 at Boston U. 5, North Dakota 0

Quarterfinals

at BC 4, Minnesota 2
Minnesota 2, at BC 1
at BC 6, Minnesota 1
at Wisconsin 7, Maine 3
at Wisconsin 4, Maine 3 (OT)
at Michigan St. 6, Boston U. 3
Boston U. 5, at Michigan St. 3
Boston U. 5, at Michigan St. 3

Semifinals

Wisconsin 2, Boston College 1 Colgate 3, Boston U. 2

1990 HOCKEY EAST TOURNAMENT

QUARTERFINALS (best-of-three series)

#1 Boston College def. #8 Merrimack, 3-1, 3-6, 8-5 #2 Maine def. #7 Lowell, 7-3, 16-0 #3 Boston University def. #6 Northeastern, 3-4, 5-2, 5-3 #5 New Hampshire def. #4 Providence, 1-5, 2-0, 7-4

SEMIFINALS

Maine 3, Boston University 1 Boston College 5, New Hampshire 4 (OT)


CHAMPIONSHIP - Boston College

Boston College 4, Maine 3

ALL-TOURNAMENT TEAM

G: Scott LaGrand (BC)
D: Greg Brown (BC)
D: Claudio Scremin (ME)
F: David Emma (BC)
F: Martin Robitaille (ME)
F: Jean-Yves Roy (ME)

MVP: Scott LaGrand



1990-91 SEASON SNAPSHOT

Regular Season Champion

BOSTON COLLEGE

Tournament Champion

BOSTON UNIVERSITY

Player of the Year DAVID EMMA Sr. F, Boston College

Coach of the Year: Richard Umile, New Hampshire Rookie of the Year: Jeff Levy, New Hampshire



HOCKEY EAST ALL-STARS (*All-Americans)

Other All-American: Peter Ahola (BU, D)

21

3 16 2

First Team	Position	Second Team	All-Rookie Team	
Scott LaGrand (BC)	G	* Jeff Levy (UNH)	Jeff Levy (UNH)	G
Keith Carney (ME) *	D	Rob Cowie (NU)	Scott Lachance (BU)	D
Ted Crowley (BC) *	D	Shaun Kane (PC)	Chris Therien (PC)	D
David Emma (BC) *	F	Tony Amonte (BU)	Keith Tkachuk (BU)	F
Shawn McEachern (BU)	* F	Rob Gaudreau (PC)	Mike Taylor (NU)	F
Jean-Yves Roy (ME) *	F	* Jim Montgomery (ME)	Patrice Tardif (ME)	F

	Standings	GP	W	L	Т	Pts	GF	GPG	GA	GAPG	PP Pct.	PK Pct.	<u>Overall</u>
1.	Boston College	21	16	5	0	32	106	5.05 (2)	77	3.67 (3)	25.6 (t2)	75.9 (5)	27-12-0
2.	Maine	21	15	5	1	31	110	5.23(1)	73	3.47 (2)	33.9 (1)	85.8 (1)	32-9-2
3.	Boston University	21	13	6	2	28	104	4.95 (3)	69	3.28 (1)	23.7 (3)	81.0 (2)	28-11-2
4.	Providence	21	10	9	2	22	94	4.47 (4)	84	4.00 (5)	21.5 (4)	77.0 (3)	22-12-2
	New Hampshire	21	10	9	2	22	79	3.76 (6)	78	3.71 (4)	18.2 (8)	71.4 (7)	22-11-2
6.	Merrimack	21	7	14	0	14	71	3.38 (7)	103	4.90 (6)	20.2 (7)	67.4 (8)	13-19-1
7.	Lowell	21	5	15	1	11	69	3.28 (8)	108	5.14 (7)	20.6 (6)	74.3 (6)	10-23-1

4.09(5)

127 6.05 (8)

LEADERS (league games)

8. Northeastern

Points 1. David Emma (BC) 2. Jean-Yves Roy (ME) 3. Jim Montgomery (ME) 4. Shawn McEachern (BU) 5. Brian Downey (ME)	51 43 42 39 37
Goals 1. Bill Guerin (BC) 2. David Emma (BC) 3. Brian Downey (ME) Rob Gaudreau (PC) Jean-Yves Roy (ME)	22 20 19 19
Goals Against Average 1. Scott LaGrand (BC) 2. Scott Cashman (BU) 3. Mike Dunham (ME) Brad Mullahy (PC) 5. John Bradley (BU)	3.02 3.23 3.27 3.27 3.31
Save Percentage 1. Jeff Levy (UNH) 2. Mike Dunham (ME) 3. John Bradley (BU) Brad Mullahy (PC) 5. Garth Snow (ME)	.906 .890 .885 .885

NCAA TOURNAMENT

8

86

First Round

Providence 4, at Minnesota 3 at Minnesota 8, Providence 4 at Minnesota 8, Providence 3 (Minnesota wins series, 2-1) Alaska-Anchorage 3, at BC 2 Alaska-Anchorage 3, at BC 1 (UAA wins series, 2-0)

Quarterfinals

at Maine 4, Minnesota 0 at Maine 5, Minnesota 3 (Maine wins series, 2-0) at Boston U. 4, Michigan 1 at Boston U. 8, Michigan 1 (Boston U. wins series, 2-0)

Semifinals

No. Michigan 5, Maine 3 Boston U. 7, Clarkson 3

CHAMPIONSHIP

No. Mich. 8, Boston U. 7 (30T)

1991 HOCKEY EAST TOURNAMENT

25.6 (t2)

76.4 (4)

8-25-2

QUARTERFINALS

#8 Northeastern 6, #1 Boston College 5 #2 Maine 5, #7 Lowell 3 #3 Boston University 7, #6 Merrimack 1 #4 Providence 4, #5 New Hampshire 1

SEMIFINALS - Boston Garden

Boston University 7, Providence 5 Maine 4, Northeastern 3 (OT)

CHAMPIONSHIP - Boston Garden


Boston University 4, Maine 3 (OT)

ALL-TOURNAMENT TEAM G: John Bradley (BU)

D: Peter Ahola (BU) D: Keith Carney (ME) F: Sebastien Laplante (NU) F: Shawn McEachern (BU)

F: Steve Tepper (ME)

MVP: Shawn McEachern



1991-92 SEASON SNAPSHOT Tournament Champion

Regular Season Champion **NEW HAMPSHIRE**

MAINE

Player of the Year **SCOTT PELLERIN** Sr. F, Maine



Rookies of the Year: Craig Darby, Providence, and Ian Moran, Boston College

Sportsmanship Award: Joe Flanagan, New Hampshire

Team Sportsmanship Award: Merrimack



HOCKEY EAST ALL-STARS (*All-Americans)

First Team	Position	Second Team	All-Rookie Team	
Mark Richards (UML)	G	Garth Snow (ME)	Todd Reynolds (NU)	G
Tom Dion (BU) *	D	Chris Imes (ME)	Rich Brennan (BU)	D
Rob Gaudreau (PC) *	D	Kevin O'Sullivan (BU)	lan Moran (BC)	D
Mike Boback (PC)	F	Jim Montgomery (ME)	Craig Darby (PC)	F
Scott Pellerin (ME) *	F	Scott Morrow (UNH)	John Lilley (BU)	F
David Sacco (BU) *	F	* Jean-Yves Roy (ME)	Mike Prendergast (BU)	F

Other All-Americans:

Domenic Amodeo (UNH, F) and Scott LaGrand (BC,G)

	Standings	GP	W	L	Т	Pts	GF	GPG	GA	GAPG	PP Pct.	PK Pct.	<u>Overall</u>
1.	New Hampshire	21	15	4	2	32	94	4.48 (3)	75	3.57 (2)	22.5 (3)	71.8 (7)	24-11-2
2.	Boston University	21	11	6	4	26	92	4.38 (4)	88	4.19 (5)	17.9 (5)	71.6 (8)	23-8-4
	Maine	21	12	7	2	26	115	5.48 (1)	54	2.55 (1)	27.1 (2)	90.0 (1)	17-16-2
4.	Providence	21	11	8	2	24	99	4.71 (2)	79	3.76 (4)	33.3 (1)	84.7 (2)	21-13-2
5.	Boston College	21	10	9	2	22	68	3.24 (7)	76	3.62 (3)	21.2 (4)	78.3 (t3)	15-17-3
6.	UMass Lowell	21	6	11	4	16	75	3.57 (5)	91	4.33 (6)	17.0 (t6)	78.3 (t3)	11-19-4
7.	Northeastern	21	7	14	0	14	70	3.33 (6)	103	4.90 (8)	14.0 (8)	74.0 (6)	16-19-0
8.	Merrimack	21	4	17	0	8	60	2.86 (8)	102	4.86 (7)	17.0 (t6)	77.9 (5)	13-21-0

LEADERS (league games)

Points 1. Mike Boback (PC) 2. Domenic Amodeo (UNH) 36 36 Jean-Yves Roy (ME) 4. David Franzosa (BC) 34 Jim Montgomery (ME) 34 Goals 1. Scott Pellerin (ME) 23

2. Jean-Yves Roy (ME) 20 3. Joe Flanagan (UNH) 17 Scott Morrow (UNH) 16 5. Mike Boback (PC) 14

Goals Against Average 1. Derek Herlofsky (BU) 2.45 2.53 2. Garth Snow (ME) 2.58 3. Mike Dunham (ME) 4. Scott LaGrand (BC) 3.54

5. Brad Mullahy (PC)

Save Percentage	
1. Jeff Levy (UNH)	.893
2. Garth Snow (ME)	.892
3. Scott LaGrand (BC)	.888
4. Mark Richards (UML)	.886
5. Brad Mullahy (PC)	.882

NCAA TOURNAMENT

First Round Michigan St. 4, Boston U. 2 Wisconsin 4, New Hampshire 2

> **Quarterfinals** Michigan St. 3, Maine 2

Following the 1991-92 season, Maine was required to retroactively forfeit 13 games due to the use of a player later deemed ineligible. For continuity purposes, all other statistics (including tournament seedings) reflect team and player performance prior to the forfeiture of those games.

1992 HOCKEY EAST TOURNAMENT

QUARTERFINALS

#1 Maine 7, #8 Merrimack 0 #2 New Hampshire 4, #7 Northeastern 2 #3 Providence 7, #6 UMass Lowell 0 #5 Boston College 5, #4 Boston University 2

SEMIFINALS - Boston Garden

Maine 7, Boston College 3 New Hampshire 5, Providence 3

CHAMPIONSHIP - Boston Garden

Maine 4, New Hampshire 1

ALL-TOURNAMENT TEAM

G: Jeff Levy (UNH) D: Rob Gaudreau (PC) D: Chris Imes (ME) F: Domenic Amodeo (UNH) F: Jim Montgomery (ME) F: Scott Pellerin (ME)

MVP: Scott Pellerin



3.67

1992-93 SEASON SNAPSHOT Tournament Champion

Regular Season Champion

MAINE

MAINE

Player of the Year **PAUL KARIYA** Fr. F, Maine

Coach of the Year: Shawn Walsh, Maine Rookie of the Year: Paul Kariya, Maine

Sportsmanship Award: Shane Henry, UMass Lowell

Team Sportsmanship Award: Boston College





First Team	Position	Second Team	All-Rookie Team									
Mike Dunham (ME) *	G	Garth Snow (ME)	Mike Veisor (NU)									
Chris Imes (ME) *	D	* Kaj Linna (BU)	Dave MacIsaac (ME)									
Kevin O'Sullivan (BU)	D	Chris Therien (PC)	Dan McGillis (NU)									
Paul Kariya (ME) *	F	Rob Donovan (UNH)	Chris Ferraro (ME)									
Jim Montgomery (ME) *	F	Shane Henry (UML)	Mark Goble (MC)									
David Sacco (BU) *	F	Mike Murray (UML)	Paul Kariya (ME)									
Other All-Amer	ican: Cal Ingra	aham (ME, F)										

	Standings	GP	W	L	Т	Pts	GF	GPG	GA	GAPG	PP Pct.	PK Pct.	Overall
1.	Maine	24	22	1	1	45	162	6.75 (1)	56	2.33(1)	22.2(1)	87.4 (1)	42-1-2
2.	Boston University	24	18	5	1	37	126	5.25 (2)	84	3.50 (2)	21.8 (2)	81.5 (2)	29-9-2
3.	New Hampshire	24	11	11	2	24	102	4.25 (3)	99	4.13 (3)	17.0 (5)	78.8 (4)	18-17-3
4.	UMass Lowell	24	10	13	1	21	100	4.17 (4)	100	4.17 (4)	15.0 (8)	79.9 (3)	20-17-2
	Providence	24	9	12	3	21	91	3.79 (5)	109	4.54 (5)	15.4 (7)	77.6 (5)	16-16-4
6.	Merrimack	24	8	16	0	16	85	3.54 (7)	141	5.88 (8)	19.8 (3)	72.9 (7)	14-20-2
7.	Boston College	24	6	15	3	15	80	3.33 (8)	120	5.00 (6)	16.5 (6)	75.2 (6)	9-24-5
8.	Northeastern	24	6	17	1	13	89	3.71 (6)	127	5.29 (7)	17.9 (4)	70.1 (8)	10-24-1

LEADERS (league games)

Points 1. Paul Kariya (ME) 2. Jim Montgomery (ME) 3. Cal Ingraham (ME) 4. Shane Henry (UML) Mike Murray (UML)	63 49 45 38 38
Goals 1. Cal Ingraham (ME) 2. Chris Ferraro (ME) 3. Jim Montgomery (ME) Brian Ridolfi (PC) David Sacco (BU)	26 21 17 17
Goals Against Average 1. Garth Snow (ME) 2. Mike Dunham (ME) 3. Scott Cashman (BU) 4. Derek Herlofsky (BU) 5. Brett Abel (UNH)	2.01 2.64 3.00 3.22 3.64
Save Percentage 1. Garth Snow (ME) 2. Scott Cashman (BU) 3. Mike Dunham (ME) 4. Brett Abel (UNH) 5. Derek Herlofsky (BU)	.924 .903 .893 .889

Dwayne Roloson (UML)

.881

NCAA TOURNAMENT

Quarterfinals Maine 6, Minnesota 2 Boston U. 4, No. Michigan 1

Semifinals Lake Superior 6, Boston U. 1 Maine 4, Michigan 3 (OT)

CHAMPIONSHIP Maine 5, Lake Superior 4

Jim Montgomery, Maine Most Outstanding Player

See page 94 for more on the 1993 NCAA championship

1993 HOCKEY EAST TOURNAMENT

G

D D F F F

QUARTERFINALS (two games, total goals) #1 Maine def. #8 Northeastern, 6-1, 9-5 #2 Boston University def. #7 Boston College, 6-2, 5-1 #3 New Hampshire def. #6 Merrimack, 5-3, 9-2 #4 UMass Lowell def. #5 Providence, 7-4, 3-3 (OT)

SEMIFINALS – Boston Garden

Maine 7, UMass Lowell 5 Boston University 2, New Hampshire 0

CONSOLATION - Boston Garden UMass Lowell 5. New Hampshire 4 (OT)

CHAMPIONSHIP - Boston Garden Maine 5, Boston University 2

ALL-TOURNAMENT TEAM

G: Garth Snow (ME) D: Rich Brennan (BU) D: Chris Imes (ME) F: Jim Montgomery (ME) F: Mike Murray (UML) F: David Sacco (BU)



MVP: Jim Montgomery

1993-94 SEASON SNAPSHOT

Regular Season Champion

BOSTON UNIVERSITY

Tournament Champion **BOSTON UNIVERSITY**

Player of the Year **DWAYNE ROLOSON** Sr. G, UMass Lowell

Coach of the Year: Bruce Crowder, UMass Lowell Rookie of the Year: Greg Bullock, UMass Lowell Sportsmanship Award: Michael Spalla, Boston College

Team Sportsmanship Award: Northeastern



HOCKEY EAST ALL-STARS (*All-Americans)

First Team	Position	Second Team	All-Rookie Team
Dwayne Roloson (UML) *	' G	Derek Herlofsky (BU)	Greg Taylor (BC)
Rich Brennan (BU) *	D	Scott Malone (UNH)	John Jakopin (MC)
Francois Bouchard (NU)	D	Michael Spalla (BC)	Tim Murray (UNH)
Shane Henry (UML) *	F	J.F. Aube (NU)	Shawn Bates (BU)
Jacques Joubert (BU) *	F	Greg Bullock (UML)	Eric Boguniecki (UNH)
Mike Taylor (NU)	F	Mike Latendresse (ME)	Greg Bullock (UML)

Other All-Americans: J.P. McKersie (BU, G), Mike Pomichter (BU, F) and Chad Quenneville (PC, F)

	Standings	GP	W	L	Т	Pts	GF	GPG	GA	GAPG	PP Pct.	PK Pct.	Overall
1.	Boston University	24	21	3	0	42	120	5.00(1)	63	2.63(1)	21.8 (2)	81.6 (6)	34-7-0
2.	UMass Lowell	24	14	6	4	32	91	3.79 (4)	91	3.79 (t2)	22.2(1)	89.1 (1)	25-10-5
3.	New Hampshire	24	13	9	2	28	90	3.75 (5)	91	3.79 (t2)	17.0 (5)	82.2 (5)	25-12-3
4.	Northeastern	24	10	8	6	26	94	3.91 (2)	95	3.95 (4)	17.9 (4)	82.4 (4)	19-13-7
5.	Providence	24	9	13	2	20	74	3.08 (8)	111	4.63 (7)	15.0 (8)	76.4 (7)	14-19-3
6.	Boston College	24	7	12	5	19	85	3.54 (6)	96	4.00 (5)	15.4 (7)	83.5 (3)	15-16-5
7.	Merrimack	24	8	14	2	18	77	3.21 (7)	110	4.58 (6)	19.8 (3)	74.4 (8)	16-19-2
8.	Maine	24	3	20	1	7	92	3.83 (3)	130	5.41 (8)	16.5 (6)	83.9 (2)	6-29-1

LEADERS (league games)

Points 1. Mike Pomichter (BU) 2. Greg Bullock (UML) Jacques Joubert (BU) 4. J.F. Aube (NU) lan Hebert (UML) Jay Pandolfo (BU) Chad Quenneville (PC)	33 31 31 27 27 27 27
Goals 1. J.F. Aube (NU) 2. Mike Pomichter (BU) Chad Quenneville (PC) 4. Jacques Joubert (BU) 5. Greg Bullock (UML) Jay Pandolfo (BU)	18 16 16 14 11
Goals Against Average 1. Derek Herlofsky (BU) 2. J.P. McKersie (BU) 3. Dwayne Roloson (UML) 4. Blair Allison (ME) 5. Trent Cavicchi (UNH)	2.27 2.58 2.99 3.17 3.24
Save Percentage 1. Derek Herlofsky (BU)	.915

2. J.P. McKersie (BU)

3. Dwayne Roloson (UML)

4. Trent Cavicchi (UNH)

Greg Taylor (BC)

NCAA TOURNAMENT

First Round New Hampshire 2, RPI 0

UMass Lowell 4, Michigan St. 3 LSSU 6, Northeastern 5 (OT)

Quarterfinals

Boston U. 4, Wisconsin 1 Harvard 7, New Hampshire 1 Minnesota 2, UML 1(20T)

<u>Semifinals</u> Boston U. 4, Minnesota 1

CHAMPIONSHIP Lake Superior 9. Boston U. 1

Near the close of the 1993-94 season, Maine was required to forfeit 14 games due to the use of a player deemed ineligible. For continuity purposes, all other statistics reflect team and player performance prior to the forfeiture of those games.

1994 HOCKEY EAST TOURNAMENT

G

D

D

F F

OUARTERFINALS (best-of-three series) #1 Boston University def. #8 Maine, 8-5, 4-3 #2 UMass Lowell def. #7 Merrimack, 7-1, 3-0

#3 New Hampshire def. #6 Boston College, 4-1, 6-5 (OT) #4 Northeastern def. #5 Providence, 4-3, 2-1 (OT)

SEMIFINALS – Boston Garden

Boston University 5, Northeastern 2 UMass Lowell 4, New Hampshire 2

CONSOLATION - Boston Garden

New Hampshire 4, Northeastern 4 (OT)

CHAMPIONSHIP - Boston Garden Boston University 3, UMass Lowell 2

ALL-TOURNAMENT TEAM

G: Dwayne Roloson (UML) D: Rich Brennan (BU) D: Kaj Linna (BU) F: Eric Boguniecki (UNH) F: Greg Bullock (UML) F: Jacques Joubert (BU)

MVP: Dwayne Roloson



.906

.904

.891

.891

1994-95 SEASON SNAPSHOT

Regular Season Champions

BOSTON UNIVERSITY MAINE

BOSTON UNIVERSITY

Coach of the Year: Shawn Walsh, Maine

Rookie of the Year: Mark Mowers, New Hampshire

Sportsmanship Award: Steven Thornton, Boston University

Team Sportsmanship Award: New Hampshire



Player of the Year

CHRIS IMES

HOCKEY EAST ALL-STARS (*All-Americans)

	<u>Position</u>	
Blair Allison (ME) *	G	Martin Legault (MC)
Chris Imes (ME) *	D	Dan McGillis (NU)
Kaj Linna (BU) *	D	*Jeff Tory (ME)
Greg Bullock (UML) *	F	* Chris O'Sullivan (BU)
Eric Flinton (UNH)	F	* Chad Quenneville (PC)
Mike Grier (BU) *	F	Jordon Shields (NU)

All-Rookie Team	
Brian Regan (UMA)	G
Chris Kelleher (BU)	D
Jeff Tory (ME)	D
Casey Kesselring (MC)	F
Mark Mowers (UNH)	F
Shawn Wansborough (ME)	F

	Standings	GP	W	L	Т	SW	Pts^	GF	GPG	GA	GAPG	PP Pct.	PK Pct.	Overall
1.	Boston University	24	16	5	3	2	88	131	5.46(1)	82	3.42 (2)	23.9 (3)	81.8 (4)	31-6-3
	Maine	24	15	3	6	1	88	104	4.33 (4)	63	2.63(1)	28.9 (1)	84.8 (2)	32-6-6
3.	New Hampshire	24	14	6	4	0	78	113	4.71 (2)	85	3.54 (3)	22.8 (4)	90.7 (1)	22-10-4
4.	Northeastern	24	11	8	5	5	70	98	4.08 (6)	89	3.70 (4)	20.0 (7)	84.5 (3)	16-14-5
5.	UMass Lowell	24	11	12	1	1	58	105	4.38 (3)	116	4.83 (7)	22.7 (5)	81.1 (5)	17-19-4
6.	Providence	24	7	11	6	3	50	102	4.25 (5)	103	4.29 (6)	24.1 (2)	77.6 (6)	14-17-6
7.	Merrimack	24	7	12	5	3	48	74	3.08 (8)	91	3.79 (5)	21.1 (6)	76.9 (7)	14-18-5
8.	Boston College	24	8	14	2	1	45	86	3.58 (7)	119	4.96 (8)	15.6 (8)	74.8 (8)	11-22-2
9.	Massachusetts	24	3	21	0	0	15	64	2.67 (9)	129	5.38 (9)	7.9 (9)	70.1 (9)	6-28-2

LEADERS (league games)

Points 1. Greg Bullock (UML) 2. Mike Grier (BU) 3. Chad Quenneville (PC) 4. Jeff Tory (ME) 5. Ryan Haggerty (BC) Chris O'Sullivan (BU)	47 38 36 35 34 34
Goals 1. Mike Grier (BU) 2. Greg Bullock (UML) Jeff Daw (UML) Chad Quenneville (PC) 5. Ryan Haggerty (BC)	21 18 18 18 17
Goals Against Average 1. Blair Allison (ME) 2. Derek Herlofsky (BU) 3. Martin Legault (MC) Tom Noble (BU) 5. Mike Veisor (NU)	2.72 3.20 3.32 3.32 3.33
Save Percentage 1. Martin Legault (MC) 2. Bob Bell (PC) 3. Mike Veisor (NU) 4. Mike Heinke (UNH) 5. Blair Allison (ME) Todd Reynolds (NU)	.902 .897 .895 .894 .883

NCAA TOURNAMENT

First Round Denver 9, New Hampshire 2

Quarterfinals

Boston U. 6, Lake Superior 2 Maine 4, Denver 2

Semifinals

Boston U. 7, Minnesota 3 Maine 4, Michigan 3 (30T)

CHAMPIONSHIP Boston U. 6, Maine 2

Chris O'Sullivan, Boston U.

Most Outstanding Player

See page 95 for more on the 1995 NCAA championship

^ In the 1994-95 and 1995-96 seasons, teams were awarded five points for a win. In the event of a tie, each team was given two points with an additional point to the winner of a shootout.

1995 HOCKEY EAST TOURNAMENT

PLAY-IN

#9 Massachusetts 5, #8 Boston College 4

QUARTERFINALS

#1 Maine 7, Massachusetts 4 #2 Boston University 4, #7 Merrimack 3 #6 Providence 3, #3 New Hampshire 2 (OT) #5 UMass Lowell 5, #4 Northeastern 2

SEMIFINALS – Boston Garden

Boston University 4, UMass Lowell 2 Providence 7, Maine 3

CONSOLATION - Boston Garden Maine 6. UMass Lowell 0

CHAMPIONSHIP - Boston Garden Boston University 3, Providence 2

ALL-TOURNAMENT TEAM

G: Bob Bell (PC) D: Jon Coleman (BU) D: Chris Imes (ME) F: Shawn Bates (BU) F: Brady Kramer (PC) F: Chad Quenneville (PC)

MVP: Bob Bell



1995-96 SEASON SNAPSHOT Tournament Champion

Regular Season Champion

BOSTON UNIVERSITY

PROVIDENCE

Player of the Year JAY PANDOLFO Sr. F, Boston University

Coach of the Year: Bruce Crowder, UMass Lowell Rookie of the Year: Marty Reasoner, Boston College Sportsmanship Award: Todd Hall, New Hampshire Team Sportsmanship Award: New Hampshire



HOCKEY EAST ALL-STARS (*All-Americans)

	Position	
Blair Allison (ME)	G	Dan Dennis (PC)
Jon Coleman (BU) *	D	* Dan McGillis (NU)
Todd Hall (UNH)	D	* Jeff Tory (ME)
Chris Drury (BU) *	F	Mark Mowers (UNH)
David Hymovitz (BC)	F	* Jay Pandolfo (BU)
Tim Lovell (ME)	F	Christian Sbrocca (UML)

All-Rookie Team	
Michel Larocque (BU)	G
Brett Clark (ME)	D
Darrel Scoville (MC)	D
Derek Bekar (UNH)	F
Steve Kariya (ME)	F
Marty Reasoner (BC)	F

	Standings	GP	W	L	Т	SW	Pts^	GF	GPG	GA	GAPG	PP Pct.	PK Pct.	Overall
1.	Boston University	24	17	5	2	1	90	132	5.50(1)	79	3.29 (2)	27.4(1)	83.0 (2)	30-7-3
2.	UMass Lowell	24	16	6	2	1	85	114	4.75 (2)	96	4.00 (5)	24.3 (3)	79.6 (4)	26-10-4
3.	Maine	24	14	6	4	2	80	102	4.25 (3)	75	3.13(1)	23.8 (4)	87.8 (1)	26-9-4
4.	Providence	24	12	9	3	0	66	83	3.46 (t6)	83	3.46 (3)	19.5 (5)	80.3 (3)	21-15-3
5.	Boston College	24	12	10	2	1	65	89	3.71 (5)	102	4.25 (6)	15.8 (8)	77.7 (7)	16-17-3
6.	New Hampshire	24	8	12	4	1	49	99	4.13 (4)	103	4.29 (7)	26.2 (2)	78.9 (6)	12-18-4
7.	Northeastern	24	6	13	5	5	45	79	3.29 (9)	93	3.93 (4)	19.0 (6)	79.1 (5)	10-21-5
8.	Massachusetts	24	4	14	6	4	36	81	3.38 (8)	120	5.00 (9)	15.2 (9)	70.6 (9)	10-19-6
9.	Merrimack	24	4	18	2	0	24	83	3.46 (t6)	111	4.63 (8)	17.2 (7)	76.9 (8)	10-19-5

LEADERS (league games)

Points 1. Chris Drury (BU) 2. Eric Boguniecki (UNH) Jay Pandolfo (BU) 4. Brendan Concannon (UML) 5. Mark Mowers (UNH) Christian Sbrocca (UML)	42 40 40 34 33 33
Goals 1. Chris Drury (BU) Jay Pandolfo (BU) 3. Eric Boguniecki (UNH) 4. Shawn Wansborough (ME) 5. Shawn Bates (BU) Sal Manganaro (UMA) Eric Nickulas (UNH)	22 22 20 18 17 17
Goals Against Average 1. Tom Noble (BU) 2. Blair Allison (UME) 3. Todd Reynolds (NU) 4. Dan Dennis (PC) 5. Martin Legault (MC)	2.89 3.09 3.13 3.30 3.58
Save Percentage 1. Todd Reynolds (NU) 2. Dan Dennis (PC) 3. Tom Noble (BU) 4. Martin Legault (MC)	.903 .901 .895 .888

5. Mike Veisor (NU)

.884

NCAA TOURNAMENT

First Round Minnesota 5, Providence 1 UMass Lowell 6, Michigan St. 2

Quarterfinals Boston U. 3, Clarkson 2 Colo. College 5, UMass Lowell 3

> **Semifinals** Michigan 4, Boston U. 0

^ In the 1994-95 and 1995-96 seasons, teams were awarded five points for a win. In the event of a tie, each team was given two points with an additional point to the winner of a shootout.

1996 HOCKEY EAST TOURNAMENT

QUARTERFINALS (best-of-three series) #1 Boston University def. #8 Massachusetts, 5-2, 14-1 #2 UMass Lowell def. #7 Northeastern, 7-3, 4-3 #3 Maine def. #6 New Hampshire, 4-2, 8-4 #4 Providence def. #5 Boston College, 5-2, 4-2

SEMIFINALS - FleetCenter

Maine 5, UMass Lowell 2 Providence 5, Boston University 4

CONSOLATION - FleetCenter Boston University 7, UMass Lowell 3

CHAMPIONSHIP - FleetCenter Providence 3, Maine 2

ALL-TOURNAMENT TEAM

G: Dan Dennis (PC) D: Justin Gould (PC) D: Jeff Tory (ME) F: Joe Hulbig (PC) F: Mike Omicioli (PC) F: Jay Pandolfo (BU)

MVP: Joe Hulbig

1996-97 SEASON SNAPSHOT

Regular Season Champions

Tournament Champion

Player of the Year

BOSTON UNIVERSITY NEW HAMPSHIRE

BOSTON UNIVERSITY

CHRIS DRURY Jr. F, Boston University

Coach of the Year: Richard Umile, New Hampshire Rookie of the Year: Greg Koehler, UMass Lowell Best Defensive Forward: Travis Dillabough, Providence

Sportsmanship Award: Steve Kariya, Maine

Team Sportsmanship Award: Maine

G

D

D

F F

HOCKEY EAST ALL-STARS (*All-Americans)

	<u>Position</u>	<u> </u>	<u>All-Rookie Team</u>
Martin Legault (MC)	G	Tom Noble (BU)	Sean Matile (UNH)
Jon Coleman (BU) *	D	* Tim Murray (UNH)	Mike Mottau (BC)
Jason Mansoff (ME)	D	Mike Nicholishen (UML)	Tom Poti (BU)
Eric Boguniecki (UNH)	F	* Jason Krog (UNH)	Greg Koehler (UML)
Neil Donovan (UML)	F	Mark Mowers (UNH)	Cory Larose (ME)
Chris Drury (BU) *	F	Marty Reasoner (BC)	Mike Souza (UNH)

Other All-American: Chris Kelleher (BU, D)

	Standings	GP	W	L	Т	Pts	GF	GPG	GA	GAPG	PP Pct.	PK Pct.	<u>Overall</u>
1.	Boston University	24	16	4	4	36	116	4.83 (3)	71	2.96(1)	26.0 (4)	83.6 (1)	26-9-6
	New Hampshire	24	18	6	0	36	130	5.42(1)	76	3.17 (t2)	27.1 (2)	78.9 (4)	28-11-0
3.	Maine ^	24	16	7	1	33	120	5.00 (2)	76	3.17 (t2)	32.1 (1)	82.9 (2)	24-10-1
4.	Providence	24	12	11	1	25	101	4.21 (4)	88	3.67 (4)	17.9 (7)	80.3 (3)	15-20-1
5.	Merrimack	24	11	11	2	24	88	3.67 (6)	98	4.08 (5)	16.7 (8)	75.2 (7)	15-19-2
6.	Boston College	24	9	12	3	21	96	4.00 (5)	112	4.67 (6)	26.7 (3)	71.2 (8)	15-19-4
7.	UMass Lowell	24	9	14	1	19	83	3.46 (7)	113	4.71 (7)	21.2 (5)	77.9 (5)	15-21-2
8.	Massachusetts	24	7	17	0	14	69	2.88 (8)	117	4.88 (8)	13.5 (9)	65.5 (9)	12-23-0
9.	Northeastern	24	3	19	2	8	66	2.75 (9)	118	4.92 (9)	19.5 (6)	75.6 (6)	8-25-3

LEADERS (league games)

Points 1. Chris Drury (BU) 2. Jason Krog (UNH) 3. Steve Kariya (ME) Mark Mowers (UNH) 5. Eric Nickulas (UNH)	41 40 36 36 36
Goals 1. Chris Drury (BU) 2. Eric Nickulas (UNH) 3. Tom Nolan (UNH) 4. Marty Reasoner (BC) 5. Mark Mowers (UNH) Mike Sylvia (BU)	27 22 17 16 15
Goals Against Average 1. Michel Larocque (BU) 2. Alfie Michaud (ME) 3. Tom Noble (BU) 4. Sean Matile (UNH) 5. Brian Larochelle (UNH)	2.57 2.86 3.19 3.20 3.37
Save Percentage 1. Sean Matile (UNH) 2. Michel Larocque (BU) 3. Eric Thibeault (MC) 4. Dan Dennis (PC)	.913 .903 .895 .890

5. Brian Larochelle (UNH)

.883

NCAA TOURNAMENT

First Round Colorado College 3, UNH 2

Quarterfinals
Boston U. 4, Denver 3 (OT)

<u>Semifinals</u> Boston U. 3, Michigan 2

<u>CHAMPIONSHIP</u> North Dakota 6, Boston U. 4

^ Maine was not eligible to compete in

the 1997 Hockey East tournament.

1997 HOCKEY EAST TOURNAMENT

QUARTERFINALS (best-of-three series)

#1 Boston University def. #8 Northeastern, 6-2, 7-1 #2 New Hampshire def. #7 Massachusetts, 5-1, 8-2 #6 UMass Lowell def. #3 Providence 6-2, 6-5 #5 Boston College def. #4 Merrimack, 7-6, 5-3

SEMIFINALS - FleetCenter

Boston University 3, UMass Lowell 2 New Hampshire 4, Boston College 0

CONSOLATION - FleetCenter

Boston College 2, UMass Lowell 2 (OT)

CHAMPIONSHIP – FleetCenter

Boston University 4, New Hampshire 2

ALL-TOURNAMENT TEAM

G: Michel Larocque (BU)
D: Shane Johnson (BU)
D: Chris Kelleher (BU)
F: Shawn Bates (BU)
F: Chris Bell (UML)
F: Mark Mowers (UNH)

MVP: Michel Larocque



1997-98 SEASON SNAPSHOT

Regular Season Champion

BOSTON UNIVERSITY

Tournament Champion **BOSTON COLLEGE**

Player of the Year **CHRIS DRURY** Sr. F, Boston University

Coach of the Year: Bruce Crowder, Northeastern Rookie of the Year: Brian Gionta, Boston College Best Defensive Forward: Chris Drury, Boston University

Sportsmanship Award: Steve Kariya, Maine

Team Sportsmanship Award: Maine



First Team	Position	Second Team
Marc Robitaille (NU) *	G	Michel Larocque (BU)
Mike Mottau (BC) *	D	* Chris Kelleher (BU)
Tom Poti (BU) *	D	Mike Nicholishen (UML)
Chris Drury (BU) *	F	Derek Bekar (UNH)
Jason Krog (UNH)	F	* Brian Gionta (BC)
Marty Reasoner (BC) *	F	* Mark Mowers (UNH)

All-	Rookie	Team
		1.700

Boyd Ballard (PC)	G
Scott Clemmensen (BC)	G
Bobby Allen (BC)	D
Rob Scuderi (BC)	D
Carl Corazzini (BU)	F
Brian Cummings (NU)	F
Brian Gionta (BC)	F
Matthias Trattnig (ME)	F

	Standings	GP	W	L	Т	Pts	GF	GPG	GA	GAPG	PP Pct.	PK Pct.	Overall
1.	Boston University	24	18	4	2	38	95	3.96 (4)	52	2.17(1)	17.9 (6)	89.8 (1)	28-8-2
2.	Boston College	24	15	5	4	34	107	4.46 (1)	78	3.25 (t3)	26.9 (1)	79.3 (5)	28-9-5
3.	New Hampshire	24	15	8	1	31	104	4.33 (2)	62	2.67 (2)	23.5 (3)	87.3 (2)	25-12-1
4.	Northeastern	24	13	8	3	29	77	3.21 (7)	78	3.25 (t3)	15.5 (9)	82.5 (3)	21-15-3
5.	UMass Lowell	24	11	10	3	25	88	3.67 (5)	89	3.71 (t6)	22.5 (4)	80.0 (4)	16-16-3
6.	Maine	24	10	11	3	23	98	4.08 (3)	89	3.71 (t6)	25.0 (2)	78.6 (6)	17-15-4
7.	Providence	24	9	13	2	20	65	2.71 (8)	82	3.42 (5)	16.0 (8)	76.3 (7)	15-18-3
8.	Merrimack	24	4	20	0	8	78	3.25 (6)	128	5.33 (9)	20.0 (5)	70.6 (9)	11-26-1
	Massachusetts	24	3	19	2	8	62	2.58 (9)	116	4.83 (8)	17.4(7)	71.7 (8)	6-24-3

LEADERS (league games)

<u>Points</u>

1. Iom Nolan (UNH)	42
Marty Reasoner (BC)	42
3. Brian Gionta (BC)	38
Jason Krog (UNH)	38
5. Mark Mowers (UNH)	37
Goals	
1. Brian Gionta (BC)	22
2. Derek Bekar (UNH)	21
3. Jason Krog (UNH)	20

20

20

17

Goals Against Average

Kris Porter (MC)

5. Marty Reasoner (BC)

1. Michel Larocque (DO)	1./4
2. Sean Matile (UNH)	2.55
3. Tom Noble (BU)	2.64
4. Mark Kane (PC)	2.94
5. Scott Clemmensen (BC)	3.06
Marc Robitaille (NU)	3.06

Save Percentage	
1. Michel Larocque (BU)	.929
2. Sean Matile (UNH)	.909
Marc Robitaille (NU)	.909
4. Mark Kane (PC)	.900
5. Tom Noble (BU)	.890

NCAA TOURNAMENT

First Round New Hampshire 7, Wisconsin 4

Quarterfinals BC 6, Colorado College 1

UNH 4, Boston U. 3 (OT)

Semifinals

Michigan 4, New Hampshire 0 Boston College 5, Ohio St. 2

> **CHAMPIONSHIP** Michigan 3, BC 2 (OT)

1998 HOCKEY EAST TOURNAMENT

QUARTERFINALS (best-of-three series)

#8 Merrimack def. #1 Boston University, 4-1, 5-6, 5-4 #2 Boston College def. #7 Providence, 4-3, 6-3 #6 Maine def. #3 New Hampshire, 3-2 (20T), 5-3 #5 UMass Lowell def. #4 Northeastern, 8-2, 2-3, 5-1

SEMIFINALS – FleetCenter

Boston College 7, Merrimack 2 Maine 6, UMass Lowell 2

CHAMPIONSHIP - FleetCenter

Boston College 3, Maine 2

ALL-TOURNAMENT TEAM

G: Alfie Michaud (ME) D: Mike Mottau (BC) D: Darrel Scoville (MC) F: Jeff Farkas (BC) F: Steve Kariya (ME) F: Marty Reasoner (BC)

MVP: Marty Reasoner



1998-99 SEASON SNAPSHOT

Regular Season Champion

NEW HAMPSHIRE

Tournament Champion

BOSTON COLLEGE

Player of the Year JASON KROG Sr. F, New Hampshire

Coach of the Year: **Richard Umile, New Hampshire**Rookie of the Year: **Darren Haydar, New Hampshire**Best Defensive Forward: **Doug Nolan, UMass Lowell**

Best Defensive Defenseman: Steve O'Brien, New Hampshire

Sportsmanship Award: Steve Kariya, Maine

Team Sportsmanship Award: Merrimack and New Hampshire



HOCKEY LAST	<u> All-Rookie Team</u>			
First Team	Position	n Second Team	Ty Conklin (UNH)	G
Michel Larocque (BU) *	G	Ty Conklin (UNH)	Jim Fahey (NU)	D
David Cullen (ME) *	D	Anthony Cappelletti (UML)	Peter Metcalf (ME)	D
Jayme Filipowicz (UNH)	* D	* Mike Mottau (BC)	Greg Classen (MC)	F
Brian Gionta (BC) *	F	Darren Haydar (UNH)	Darren Haydar (UNH)	F
Steve Kariya (ME) *	F	Mike Omicioli (PC)	Barrett Heisten (ME)	F
Jason Krog (UNH) *	F	* Rejean Stringer (MC)	Willie Levesque (NU)	F

	Standings	GP	W	L	Т	Pts	GF	GPG	GA	GAPG	PP Pct.	PK Pct.	Overall
1.	New Hampshire	24	18	3	3	39	100	4.12 (2)	49	2.02(1)	21.4 (3)	88.6 (1)	31-7-3
2.	Maine	24	17	5	2	36	96	3.97 (3)	64	2.65 (2)	18.2 (5)	81.8 (t4)	31-6-4
3.	Boston College	24	15	7	2	32	99	4.15(1)	73	3.06 (3)	20.5 (4)	81.8 (t4)	27-12-4
4.	Providence	24	12	11	1	25	90	3.72 (4)	81	3.35 (4)	26.0 (1)	86.1 (2)	20-17-1
5.	Boston University	24	8	13	3	19	72	2.97 (6)	86	3.52 (5)	17.0 (7)	76.5 (9)	14-20-3
6.	UMass Lowell	24	9	15	0	18	65	2.69 (8)	85	3.55 (t6)	14.4 (8)	82.0 (3)	17-19-0
	Massachusetts	24	8	14	2	18	56	2.31 (9)	86	3.55 (t6)	10.3 (9)	77.0 (8)	12-21-2
8.	Merrimack	24	7	16	1	15	67	2.79 (7)	94	3.91 (8)	17.5 (6)	79.1 (7)	11-24-1
9.	Northeastern	24	6	16	2	14	74	3.06 (5)	101	4.14 (9)	21.8 (2)	79.8 (6)	11-20-3

LEADERS (league games)

Points 1. Jason Krog (UNH) 2. Brian Gionta (BC) 3. Mike Souza (UNH) 4. Darren Haydar (UNH) 5. Steve Kariya (ME)	53 41 39 38 37
Goals 1. Darren Haydar (UNH) Jason Krog (UNH) 3. Jeff Farkas (BC) Brian Gionta (BC) 5. Blake Bellefeuille (BC) Kris Porter (MC)	20 20 16 16 15
Goals Against Average 1. Ty Conklin (UNH) 2. Sean Matile (UNH) 3. Alfie Michaud (ME) 4. Scott Clemmensen (BC) 5. Scott Fankhouser (UML)	
Save Percentage 1. Ty Conklin (UNH) 2. Sean Matile (UNH) 3. Markus Helanen (UMA) 4. Michel Larocque (BU) 5. Alfie Michaud (ME)	.926 .903 .898 .895

NCAA TOURNAMENT

First Round Maine 4, Ohio St. 2 BC 2, No. Michigan 1

Quarterfinals Maine 7, Clarkson 2 UNH 2, Michigan 1 (OT) BC 3, North Dakota 1

Semifinals
UNH 5, Michigan St. 3
Maine 2, Boston College 1 (OT)

CHAMPIONSHIP
Maine 3, UNH 2 (OT)

Alfie Michaud, Maine Most Outstanding Player

See page 96 for more on the 1999 NCAA championship

1999 HOCKEY EAST TOURNAMENT

QUARTERFINALS (best-of-three series)
#1 New Hampshire def. #8 Merrimack, 3-2, 5-4
#2 Maine def. #7 Massachusetts, 3-1, 5-2
#3 Boston College def. #6 UMass Lowell, 5-0, 5-4
#4 Providence def. #5 Boston University, 8-2, 2-8, 5-1


SEMIFINALS – FleetCenter New Hampshire 6, Providence 2


New Hampshire 6, Providence 2 Boston College 3, Maine 2

CHAMPIONSHIP - FleetCenter
Boston College 5, New Hampshire 4 (OT)

ALL-TOURNAMENT TEAM

G: Scott Clemmensen (BC)
D: Bobby Allen (BC)
D: Jayme Filipowicz (UNH)
F: Blake Bellefeuille (BC)
F: Jeff Farkas (BC)
F: Jason Krog (UNH)





1999-2000 SEASON SNAPSHOT

Regular Season Champion

BOSTON UNIVERSITY

Tournament Champion

MAINE

Players of the Year TY CONKLIN, So. G, UNH MIKE MOTTAU, Sr. D, BC



Sportsmanship Award: **Cory Larose, Maine** Team Sportsmanship Award: **New Hampshire**





Hockey East	· All-Star	All-Rookie Team		
First Team	Position	Second Team	Rick DiPietro (BU)	G
Ty Conklin (UNH) *	G	Rick DiPietro (BU)	Ron Hainsey (UML)	D
Chris Dyment (BU) *	D	Bobby Allen (BC)	Freddy Meyer (BU)	D
Mike Mottau (BC) *	D	Pat Aufiero (BU)	Anthony Aquino (MC)	F
Jeff Farkas (BC) *	F	Blake Bellefeuille (BC)	Brian Collins (BU)	F
Brian Gionta (BC) *	F	Darren Haydar (UNH)	Peter Fregoe (PC)	F
Cory Larose (ME) *	F	Mike Souza (UNH)	Krys Kolanos (BC)	F

	Standings	GP	W	L	Т	Pts	GF	GPG	GA	GAPG	PP Pct.	PK Pct.	Overall
1.	Boston University	24	15	3	6	36	85	3.54 (3)	69	2.88 (4)	20.6 (1)	84.8 (4)	25-10-7
2.	New Hampshire	24	13	5	6	32	75	3.12 (4)	68	2.63 (2)	11.7 (t7)	82.1 (7)	23-9-6
3.	Boston College	24	15	8	1	31	91	3.79 (1)	50	2.08(1)	18.0 (3)	91.9 (1)	29-12-1
4.	Maine	24	13	7	4	30	88	3.67 (2)	67	2.79 (3)	19.9 (2)	83.6 (6)	27-8-5
5.	Providence	24	10	13	1	21	65	2.71 (6)	79	3.29 (8)	12.8 (6)	88.1 (2)	18-18-2
	Northeastern	24	8	11	5	21	67	2.79 (5)	76	3.17 (6)	15.9 (4)	86.8 (3)	12-19-5
7.	Merrimack	24	6	12	6	18	58	2.42 (8)	81	3.38 (9)	13.4 (5)	81.8 (8)	11-19-6
8.	Massachusetts	24	5	15	4	14	50	2.08 (9)	71	2.96 (5)	8.3 (9)	83.7 (5)	11-20-5
9.	UMass Lowell	24	5	16	3	13	60	2.50 (7)	78	3.25 (7)	11.7 (t7)	81.6 (9)	9-22-3

LEADERS (league games)

Points 1. Cory Larose (ME) 33 2. Brian Gionta (BC) 30 29 3. Jeff Farkas (BC) Mike Souza (UNH) 29 5. Blake Bellefeuille (BC) 28 Tommi Degerman (BU) 28 Chris Heron (BU) 28 **Goals** 1. Brian Gionta (BC) 20 17 2. Jeff Farkas (BC) 3. Darren Haydar (UNH) 14 4. Tommi Degerman (BU) 13 **Goals Against Average** 1.98 1. Scott Clemmensen (BC) 2. Tim Kelleher (BC) 2.13 3. Ty Conklin (UNH) 2.60 4. Matt Yeats (ME) 2.72 5. Cris Classen (MC) 2.80 Save Percentage 1. Scott Clemmensen (BC) .918

Tim Kelleher (BC)

3. Cris Classen (MC)

4. Matt Yeats (ME)

5. Ty Conklin (UNH)

.918

.916

.906

.902

NCAA TOURNAMENT

First Round Niagara 4, UNH 1 BC 6, Michigan St. 5 (OT) Boston U. 5, St. Cloud St. 3

Quarterfinals Maine 5, Michigan 2 Boston College 4, Wisconsin 1 St. Lawrence 3, BU 2 (40T)

Semifinals North Dakota 2, Maine 0 BC 4, St. Lawrence 2

CHAMPIONSHIP North Dakota 4, BC 2

2000 HOCKEY EAST TOURNAMENT

QUARTERFINALS (best-of-three series)
#1 Boston University def. #8 Massachusetts, 4-2, 5-2
#2 New Hampshire def. #7 Merrimack, 5-2, 3-2 (OT)
#3 Boston College def. #6 Northeastern, 8-4, 3-2
#4 Maine def. #5 Providence, 5-3, 5-4 (OT)


SEMIFINALS - FleetCenter

Boston College 2, New Hampshire 1 Maine 4, Boston University 2

CHAMPIONSHIP - FleetCenter Maine 2, Boston College 1

ALL-TOURNAMENT TEAM

G: Matt Yeats (ME)
D: Robert Ek (ME)
D: Mike Mottau (BC)
F: Blake Bellefeuille (BC)
F: Niko Dimitrakos (ME)
F: Cory Larose (ME)



MVP: Niko Dimitrakos

2000-01 SEASON SNAPSHOT

Regular Season Champion

BOSTON COLLEGE

Tournament Champion

BOSTON COLLEGE


Player of the Year BRIAN GIONTA
Sr. F, Boston College

Coach of the Year: Paul Pooley, Providence

Rookie of the Year: Chuck Kobasew, Boston College Best Defensive Forward: Mike Lephart, Boston College Best Defensive Defenseman: Bobby Allen, Boston College

Three Stars Award: **Brian Gionta, Boston College**Sportsmanship Award: **Mike Jozefowicz, Northeastern**

Team Sportsmanship Award: Maine



HOCKEY EAST ALL-STARS (*All-Americans)

First Team	Position	Second Team	All-Rookie Team	
Ty Conklin (UNH) *	G	* Nolan Schaefer (PC)	Joe Exter (MC)	G
Bobby Allen (BC) *	D	Jim Fahey (NU)	J.D. Forrest (BC)	D
Ron Hainsey (UML) *	D	Matt Libby (PC)	Regan Kelly (PC)	D
Carl Corazzini (BU) *	F	Anthony Aquino (MC)	Ben Eaves (BC)	F
Brian Gionta (BC) *	F	Chuck Kobasew (BC)	Chuck Kobasew (BC)	F
Devin Rask (PC) *	F	* Krys Kolanos (BC)	Laurent Meunier (UML)	F

	<u>Standings</u>	GP	W	L	T	Pts	GF	GPG	GA	GAPG	PP Pct.	PK Pct.	<u>Overall</u>
1.	Boston College	24	17	5	2	36	103	4.29 (1)	57	2.38 (2)	22.4(1)	90.5 (1)	33-8-2
2.	Maine	24	12	7	5	29	70	2.92 (3)	62	2.58 (3)	15.2 (6)	85.7 (3)	20-12-7
	Providence	24	13	8	3	29	76	3.17 (2)	71	2.96 (t5)	16.4 (5)	83.7 (5)	22-13-5
4.	New Hampshire	24	11	8	5	27	61	2.54 (6)	47	1.96 (1)	11.8 (8)	93.5 (2)	21-12-6
5.	UMass Lowell	24	10	11	3	23	67	2.79 (4)	66	2.75 (4)	17.9 (3)	82.1 (6)	19-16-3
6.	Boston University	24	9	12	3	21	66	2.75 (5)	77	2.96 (t5)	20.8 (2)	81.6 (7)	14-20-3
7.	Northeastern	24	7	13	4	18	58	2.42 (8)	73	3.04 (7)	17.2 (4)	84.7 (4)	13-19-4
8.	Merrimack	24	7	14	3	17	60	2.50 (7)	86	3.58 (9)	08.6 (9)	76.4 (9)	14-20-4
9.	Massachusetts	24	7	15	2	16	53	2.21 (9)	81	3.38 (8)	12.0 (7)	77.1 (8)	8-22-4

LEADERS (league games)

Points

1. Brian Gionta (BC) 2. Devin Rask (PC) 3. Chuck Kobasew (BC) 4. Krys Kolanos (BC) 5. Anthony Aquino (MC)	35 33 29 28 27
Goals 1. Brian Gionta (BC) 2. Devin Rask (PC) 3. Chuck Kobasew (BC) Krys Kolanos (BC) 5. Nick Parillo (MC)	25 15 14 14 12
Goals Against Average 1. Ty Conklin (UNH) 2. Scott Clemmensen (BC) 3. Matt Yeats (ME) 4. Sean Fields (BU) 5. Jimi St. John (UML)	1.83 2.19 2.37 2.58 2.59
Save Percentage 1. Ty Conklin (UNH) 2. Nolan Schaefer (PC) 3. Boyd Ballard (PC)	.930 .912 .909

4. Mike Gilhooly (NU)

5. Scott Clemmensen (BC)

.907

.904

NCAA TOURNAMENT

First Round Maine 4, Minnesota 4 (OT) Wisconsin 4, Providence 1

<u>Quarterfinals</u>
Boston College 3, Maine 1

<u>Semifinals</u> Boston College 4, Michigan 2

CHAMPIONSHIP
BC 3, North Dakota 2 (OT)

Chuck Kobasew, BC Most Outstanding Player

See page 97 for more on the 2001 NCAA championship

2001 HOCKEY EAST TOURNAMENT

QUARTERFINALS (best-of-three series) #1 Boston College def. #8 Merrimack, 1-0, 5-1

#2 Maine def. #7 Northeastern, 2-1, 6-3 #3 Providence def. #6 Boston U., 6-3, 1-2, 4-3 (20T) #5 UMass Lowell def. #4 New Hampshire, 2-4, 2-1, 2-1

SEMIFINALS - FleetCenter

Boston College 5, UMass Lowell 1 Providence 4, Maine 3


CHAMPIONSHIP - FleetCenter

Boston College 5, Providence 3

ALL-TOURNAMENT TEAM

G: Scott Clemmensen (BC)
D: Bobby Allen (BC)
D: Regan Kelly (PC)
F: Chuck Kobasew (BC)
F: Mike Pandolfo (BU)
F: Tony Voce (BC)

MVP: Chuck Kobasew



2001-02 SEASON SNAPSHOT

Regular Season Champion

NEW HAMPSHIRE

NEW HAMPSHIRE

Player of the Year **DARREN HAYDAR** Sr. F. New Hampshire

Coach of the Year: Richard Umile, New Hampshire Rookie of the Year: Sean Collins, New Hampshire

Best Defensive Forward: Mike Pandolfo, Boston University Best Defensive Defenseman: Chris Dyment, Boston University

Three Stars Award: Colin Hemingway, New Hampshire Sportsmanship Award: Jon DiSalvatore, Providence

Team Sportsmanship Award: Massachusetts



HOCKEY EAST ALL-STARS (*All-Americans)

First Team	Position	Second Team	All-Rookie Team	
Mike Morrison (ME)	G	Mike Ayers (UNH)	Keni Gibson (NU)	G
Jim Fahey (NU) *	D	* Chris Dyment (BU)	Ryan Whitney (BU)	D
Peter Metcalf (ME) *	D	Garrett Stafford (UNH)	Sean Collins (UNH)	F
Darren Haydar (UNH) *	F	* Niko Dimitrakos (ME)	Brian McConnell (BU)	F
Colin Hemingway (UNH)	* F	* Ben Eaves (BC)	Colin Shields (ME)	F
Tony Voce (BC)	F	Ed McGrane (UML)	Dave Spina (BC)	F

	<u>Standings</u>	GP	W	L	Т	Pts	GF	GPG	GA	GAPG	PP Pct.	PK Pct.	Overall
1.	New Hampshire	24	17	4	3	37	103	4.29(1)	49	2.04(1)	28.3 (1)	87.6 (1)	30-7-3
2.	Boston University	24	15	6	3	33	80	3.33 (3)	65	2.71 (3)	16.4 (5)	85.5 (2)	25-10-3
	Maine	24	14	5	5	33	99	4.12 (2)	62	2.58 (2)	22.4 (2)	81.7 (5)	26-11-7
4.	UMass Lowell	24	12	9	3	27	70	2.92 (5)	67	2.79 (4)	20.7 (4)	84.7 (3)	26-11-7
5.	Northeastern	24	11	11	2	24	69	2.88 (6)	74	3.08 (5)	21.0 (3)	81.0 (6)	19-17-3
6.	Boston College	24	10	13	1	21	73	3.04 (4)	81	3.38 (6)	15.2 (6)	83.2 (4)	18-18-2
7.	Providence	24	8	13	3	19	68	2.83 (7)	82	3.42 (7)	12.7 (7)	80.0 (7)	13-20-5
8.	Merrimack	24	6	16	2	14	54	2.25 (8)	87	3.62 (8)	12.4 (8)	76.0 (9)	11-23-2
9.	Massachusetts	24	3	19	2	8	45	1.88 (9)	94	3.92 (9)	10.0 (9)	79.2 (8)	8-24-2

LEADERS (league games)

Points

1. Darren Haydar (UNH)	42
2. Colin Hemingway (UNH)	36
3. Niko Dimitrakos (ME)	30
Jim Fahey (NU)	30
Martin Kariya (ME)	30
Peter Metcalf (ME)	30

Gnale

acaic	
1. Colin Hemingway (UNH)	23
2. Anthony Aquino (MC)	16
Ed McGrane (UML)	16
4. Darren Haydar (UNH)	15
Tony Voce (BC)	15

Goals Against Average 1. Mike Ayers (UNH)

2.09
2.30
2.47 2.53
.938

1.79

2. Matt Carney (UNH) .920 .915 3. Mike Morrison (ME) 4. Keni Gibson (NU)

.911 5. Sean Fields (BU) .909

NCAA TOURNAMENT

First Round Maine 4, Harvard 3 (OT)

Quarterfinals Maine 4, Boston U. 3 New Hampshire 4, Cornell 3

Semifinals Maine 7, New Hampshire 2

CHAMPIONSHIP Minnesota 4, Maine 3 (OT)

2002 HOCKEY EAST TOURNAMENT

OUARTERFINALS (best-of-three series)

#1 New Hampshire def. #8 Merrimack, 6-2, 5-4 (OT) #2 Boston U. def. #7 Providence, 3-2, 4-2 #3 Maine def. #6 Boston College, 7-3, 4-2 #4 UMass Lowell def. #5 Northeastern, 5-2, 2-4, 3-1

SEMIFINALS - FleetCenter

New Hampshire 4, UMass Lowell 3 Maine 4, Boston University 3

CHAMPIONSHIP - FleetCenter

New Hampshire 3, Maine 1

ALL-TOURNAMENT TEAM

G: Matt Yeats (ME) D: Peter Metcalf (ME) D: Garrett Stafford (UNH) F: Mark Concannon (UML) F: Darren Haydar (UNH) F: Colin Hemingway (UNH)

MVP: Darren Haydar



2002-03 SEASON SNAPSHOT

Regular Season Champions

Tournament Champion

Players of the Year

BOSTON COLLEGE NEW HAMPSHIRE

NEW HAMPSHIRE

MIKE AYERS, Jr. G, UNH BEN EAVES, Jr. F, BC



Rookie of the Year: **Jimmy Howard, University of Maine**Best Defensive Forward: **Mark Mullen, Boston University**

Best Defensive Defenseman: Cliff Loya, Maine

Three Stars Award: Ben Eaves, BC, and Joe Exter, Merrimack

Sportsmanship Award: **Martin Kariya, Maine** Team Sportsmanship Award: **UMass Lowell**





HOCKEY EAST ALL-STARS (*All-Americans)

First Team	Position	Second Team	All-Rookie Team	
Mike Ayers (UNH) *	G	Joe Exter (MC)	Jimmy Howard (ME)	G
Freddy Meyer (BU) *	D	* J.D. Forrest (BC)	Jekabs Redlihs (BU)	D
Francis Nault (ME)	D	Thomas Pöck (UMA)	Bryan Schmidt (MC)	D
	D	Stephen Wood (PC)	Chris Collins (BC)	F
Ben Eaves (BC) *	F	* Colin Hemingway (UNH)	Mike Morris (NU)	F
Lanny Gare (UNH) *	F	Lucas Lawson (ME)	David Van der Gulik (BU)	F
Martin Kariya (ME)	F	Ed McGrane (UML)	Stephen Werner (UMA)	F

	<u>Standings</u>	GP	W	L	<u>T</u>	Pts	GF	GPG	GA	GAPG	PP Pct.	PK Pct.	<u>Overall</u>
1.	New Hampshire	24	15	5	4	34	84	3.50 (2)	55	2.29 (t1)	21.1 (2)	87.0 (2)	28-8-6
	Boston College	24	16	6	2	34	97	4.04(1)	55	2.29 (t1)	22.0(1)	87.1 (1)	24-11-4
3.	Maine	24	14	6	4	32	81	3.38 (3)	61	2.54 (4)	20.2 (3)	83.0 (3)	24-10-5
4.	Providence	24	12	9	3	27	76	3.17 (5)	71	2.96 (5)	18.0 (5)	80.7 (4)	19-14-3
	Boston University	24	13	10	1	27	78	3.25 (4)	66	2.75 (4)	17.9 (6)	80.6 (5)	25-14-3
6.	Massachusetts	24	10	14	0	20	60	2.50 (7)	80	3.33 (t6)	19.4 (4)	77.6 (8)	19-17-1
7.	Merrimack	24	7	13	4	18	59	2.46 (8)	80	3.33 (t6)	16.3 (8)	78.4 (7)	12-18-6
8.	UMass Lowell	24	4	16	4	12	63	2.62 (6)	95	3.96 (9)	17.2 (7)	76.1 (9)	11-20-5
	Northeastern	24	5	17	2	12	54	2.25 (9)	89	3.71 (8)	15.0 (9)	80.2 (6)	10-21-3

LEADERS (league games)

Points 1. Ben Eaves (BC) 2. Tony Voce (BC) 3. Lanny Gare (UNH) Martin Kariya (ME) 5. Colin Hemingway (UNH)	42 32 31 31 30
Goals 1. Lucas Lawson (ME) 2. Peter Fregoe (PC) 3. Lanny Gare (UNH) Tony Voce (BC) 5. Ben Eaves (BC) Colin Hemingway (UNH)	17 16 15 15 14 14

Goals Against Average	
1. Matti Kaltiainen (BC)	2.20

Save Percentage	
5. Sean Fields (BU)	2.77
4. Jimmy Howard (ME)	2.55
3. Frank Doyle (ME)	2.39
2. Mike Ayers (UNH)	2.22

1. Mike Ayers (UNH) .926 2. Jimmy Howard (ME) .918 3. Frank Doyle (ME) .912 4. Joe Exter (MC) .911 5. Nolan Schaefer (PC) .910

NCAA Tournament

First Round
Boston U. 6, Harvard 4
New Hampshire 5, St. Cloud St. 2
Boston College 1, Ohio St. 0
Michigan 2, Maine 1

Regional Finals
New Hampshire 3, Boston U. 0
Cornell 2, BC 1 (20T)

<u>Semifinals</u> New Hampshire 3, Cornell 2

<u>CHAMPIONSHIP</u> Minnesota 5, New Hampshire 1

2003 HOCKEY EAST TOURNAMENT

QUARTERFINALS (best-of-three series)
#1 New Hampshire def. #8 UMass Lowell, 8-4, 8-4
#2 Boston College def. #7 Merrimack, 4-1, 2-1
#6 Massachusetts def. #3 Maine, 5-3, 4-2
#5 Boston University def. #4 Providence, 5-4 (OT), 7-1

SEMIFINALS - FleetCenter

New Hampshire 5, Massachusetts 4 Boston University 6, Boston College 5 (20T)

CHAMPIONSHIP - FleetCenter

New Hampshire 1, Boston University 0 (OT)

ALL-TOURNAMENT TEAM

G: Sean Fields (BU)
D: Thomas Pöck (UMA)
D: Garrett Stafford (UNH)
F: Justin Maiser (BU)
F: Steve Saviano (UNH)
F: Stephen Werner (UMA)

MVP: Sean Fields



2003-04 SEASON SNAPSHOT Tournament Champion

Regular Season Champion

BOSTON COLLEGE

MAINE

Player of the Year **STEVE SAVIANO** Sr. F, New Hampshire

Coach of the Year: Jerry York, Boston College Rookie of the Year: Michel Léveillé, Maine Best Defensive Forward: Todd Jackson, Maine

Best Defensive Defenseman: Andrew Alberts, BC, and Prestin Ryan, Maine

Three Stars Award: Keni Gibson, Northeastern

Sportsmanship Award: Steve Saviano, New Hampshire

Team Sportsmanship Award: Northeastern



HOCKEY EAST ALL-STARS (*All-Americans)

First Team	Position	Second Team	All-Rookie Team	
Jimmy Howard (ME) *	G	Matti Kaltiainen (BC)	Jim Healey (MC)	G
Thomas Pöck (UMA) *	D	* Andrew Alberts (BC)	Cleve Kinley (UML)	D
Stephen Wood (PC) *	D	* Prestin Ryan (ME)	Kevin Schaeffer (BU)	D
Steve Saviano (UNH) *	F	* Patrick Eaves (BC)	Brett Hemingway (UNH)	F
Ryan Shannon (BC) *	F	* Todd Jackson (ME)	Michel Léveillé (ME)	F
Tony Voce (BC) *	F	* Colin Shields (ME)	Colin McDonald (PC)	F
•			Jason Tejchma (UML)	F

	<u>Standings</u>	GP	W	L	Т	Pts	GF	GPG	GA	GAPG	PP Pct.	PK Pct.	<u>Overall</u>
1.	Boston College	24	17	4	3	37	88	3.67 (1)	45	1.88 (2)	17.5 (4)	88.5 (1)	29-9-4
2.	Maine	24	17	5	2	36	77	3.21 (3)	42	1.75(1)	15.7 (6)	87.2 (2)	33-8-3
3.	Massachusetts	24	12	9	3	27	47	1.96 (9)	63	2.62 (3)	15.0 (7)	81.4 (t4)	19-12-6
4.	New Hampshire	24	10	8	6	26	82	3.42 (2)	76	3.17 (8)	22.0 (1)	79.4 (9)	20-15-6
5.	Providence	24	7	11	6	20	63	2.62 (4)	66	2.75 (5)	20.6 (2)	79.8 (t7)	16-14-7
6.	UMass Lowell	24	7	12	5	19	56	2.33 (t6)	65	2.71 (4)	17.4 (5)	80.6 (6)	10-23-7
7.	Merrimack	24	6	12	6	18	53	2.21 (8)	79	3.29 (9)	18.2 (3)	84.6 (3)	11-19-6
8.	Boston University	24	6	13	5	17	57	2.38 (5)	71	2.96 (6)	14.5 (8)	79.8 (t7)	12-17-9
9.	Northeastern	24	5	13	6	16	56	2.33 (t6)	72	3.00 (7)	14.0 (9)	81.4 (t4)	11-16-7

LEADERS (league games)

Points

1. Tony Voce (BC)	27
Ryan Shannon (BC)	27
3. Patrick Eaves (BC)	26
Colin Shields (ME)	26
5. Steve Saviano (UNH)	25
Justin Aikins (UNH)	25

Goals

1. Tony Voce (BC)	18
2. Steve Saviano (UNH)	14
3. Patrick Eaves (BC)	12
Elias Godoy (UML)	12
Jason Guerriero (NU)	12
David Van der Gulik (BU)	12

Goals Against Average

1. Jimmy Howard (ME)	1.15
2. Matti Kaltiainen (BC)	1.60
3. Frank Doyle (ME)	2.26
4. Chris Davidson (UML)	2.43
5. Gabe Winer (UMA)	2.59

Save Percentage	
1. Jimmy Howard (ME)	.953
2. Chris Davidson (UML)	.921
3. Matti Kaltiainen (BC)	.918
4. Bobby Goepfert (PC)	.917
5. Frank Dovle (ME)	.915

NCAA TOURNAMENT

First Round Maine 5, Harvard 4 Boston College 5, Niagara 2 Michigan 4, New Hampshire 1

Regional Finals Maine 2, Wisconsin 1 (OT) BC 3, Michigan 2 (OT)

<u>Semifinals</u> Maine 2, Boston College 1

> **CHAMPIONSHIP** Denver 1, Maine 0

2004 HOCKEY EAST TOURNAMENT

QUARTERFINALS (best-of-three series) #8 Boston U. def. #1 Boston College, 3-2, 0-4, 4-2 #2 Maine def. #7 Merrimack, 2-1, 3-2 #3 Massachusetts def. #6 UMass Lowell, 6-3, 3-1 #4 UNH def. #5 Providence, 2-1, 3-4 (OT), 1-0

SEMIFINALS - FleetCenter


Maine 1. Boston University 0 Massachusetts 5, New Hampshire 2

CHAMPIONSHIP - FleetCenter Maine 2, Massachusetts 1 (30T)

ALL-TOURNAMENT TEAM

G: Jimmy Howard (ME) D: Thomas Pöck (UMA) D: Prestin Ryan (ME) F: Greg Mauldin (UMA) F: Colin Shields (ME) F: Mike Warner (UMA)

MVP: Jimmy Howard



2004-05 SEASON SNAPSHOT

Regular Season Champion

BOSTON COLLEGE

Tournament Champion

BOSTON COLLEGE

Player of the Year
PATRICK EAVES
Jr. F, Boston College

Coach of the Year: **Jack Parker, Boston University** Rookie of the Year: **Peter Vetri, UMass Lowell**

Best Defensive Forward: Preston Callander, New Hampshire

Best Defensive Defenseman: Tim Judy, Northeastern

Three Stars Award: Patrick Eaves and Ryan Shannon, Boston College

Sportsmanship Award: Jason Guerriero, Northeastern

Team Sportsmanship Award: Northeastern



r A ll- S tars	(*All-Americans)	All-Rookie Team	_
Position	Second Team	_	G
G	John Curry (BU)		G
D	Bryan Schmidt (MC)		G
D	* Brian Yandle (UNH)		D
F	* Sean Collins (UNH)		D
F	Mike Morris (NU)	•	F _
F	Ben Walter (UML)	P.J. Fenton (UMA) Peter MacArthur (BU)	F F
	Position	G John Curry (BU) D Bryan Schmidt (MC) D * Brian Yandle (UNH) F * Sean Collins (UNH) F Mike Morris (NU)	Position G John Curry (BU) D Bryan Schmidt (MC) D * Brian Yandle (UNH) F * Sean Collins (INH) F Mike Morris (NU) F Ben Walter (UML) Kevin Regan (UNH) Cory Schneider (BC) Peter Vetri (UML) David Leaderer (UMA) Bret Tyler (ME) Chris Bourque (BU) P.J. Fenton (UMA)

	Standings	GP	W	L	T	Pts	GF	GPG	GA	GAPG	PP Pct.	PK Pct.	<u>Overall</u>
1.	Boston College	24	14	3	7	35	78	3.25 (2)	47	1.96 (1t)	18.2 (3)	87.2 (2)	26-7-7
2.	Boston University	24	15	5	4	34	76	3.17 (3t)	54	2.25 (23)	17.7 (5)	81.1 (7)	23-14-4
	New Hampshire	24	15	5	4	34	90	3.75 (1)	59	2.46 (5)	23.4(1)	84.5 (4)	26-11-5
4.	Maine	24	13	6	5	31	75	3.12 (5)	47	1.96 (1t)	16.2 (6)	90.3 (1)	20-13-7
5.	UMass Lowell	24	11	10	3	25	76	3.17 (3t)	66	2.75 (6)	20.8 (2)	81.3 (6)	20-12-4
6.	Northeastern	24	10	10	4	24	66	2.75 (6)	58	2.42 (4)	19.8 (4)	83.8 (5)	15-18-5
7.	Providence	24	6	14	4	16	54	2.25 (7)	73	3.04 (7)	13.3 (7)	80.6 (8)	12-20-4
8.	Massachusetts	24	6	16	2	14	48	2.00 (8)	96	4.00 (8)	10.8 (9)	74.6 (9)	13-23-2
9.	Merrimack	24	1	22	1	3	41	1.71 (9)	104	4.33 (9)	12.5 (8)	84.6 (3)	8-26-2

LEADERS (league games)

Po	oints	
1.	Jason Guerriero (NU)	34
2.	Patrick Eaves (BC)	30
	Jacob Micflikier (UNH)	30
	Ryan Shannon (BC)	30
5.	Preston Callander (UNH)	28
	Sean Collins (UNH)	28
Go	<u>als</u>	

1. Pat

Ι.	Patrick Eaves (BC)	14
	Jacob Micflikier (UNH)	14
	Mike Morris (NU)	14
	Ben Walter (UML)	14
5.	David Van der Gulik (BU)	1.3

Goals Against Average

Ι.	Matti Kaitiainen (BC)	1.81
2.	Cory Schneider (BC)	1.83
3.	Jimmy Howard (ME)	1.96
4.	John Curry (BU)	2.12
5.	Keni Gibson (NU)	2.26

Save Percentage

1.	Keni Gibson (NU)	.929
2.	Kevin Regan (UNH)	.925
3.	Cory Schneider (BC)	.924
4.	John Curry (BU)	.922
5.	Jimmy Howard (ME)	.921
	Matti Kaltiainen (BC)	.921

NCAA TOURNAMENT

First Round
Boston College 5, Mercyhurst 4
North Dakota 4, Boston Univ. 0
UNH 3, Harvard 2 (OT)
Minnesota 1, Maine 0 (OT)

Regional Finals

North Dakota 6, Boston College 3 Denver 4, New Hampshire 2

2005 HOCKEY EAST TOURNAMENT

QUARTERFINALS (best-of-three series) #1 Boston College def. #8 Massachusetts, 3-2 (OT), 5-1

#2 Boston Univ. def. #7 Providence, 1-4, 2-0, 2-0 #3 UNH def. #6 Northeastern, 6-1, 4-0 #4 Maine def. #5 UMass Lowell, 7-2, 5-1

SEMIFINALS - FleetCenter

Boston College 2, Maine 1 (20T) New Hampshire 5, Boston University 2

CHAMPIONSHIP - FleetCenter

Boston College 3, New Hampshire 1

ALL-TOURNAMENT TEAM

G: Cory Schneider (BC)
D: Andrew Alberts (BC)
D: Brian Yandle (UNH)
F: Brian Boyle (BC)
F: Preston Callander (UNH)
F: Daniel Winnik (UNH)

MVP: Brian Boyle



2005-06 SEASON SNAPSHOT

Regular Season Champion

BOSTON UNIVERSITY

Tournament Champion **BOSTON UNIVERSITY**

Player of the Year CHRIS COLLINS Sr. F, Boston College

Coach of the Year: **Jack Parker, Boston University** Rookie of the Year: **Brandon Yip, Boston University**

Best Defensive Forward: **Brad Zancanaro**, **Boston University** Best Defensive Defenseman: **Peter Harrold**, **Boston College**

Three Stars Award: Chris Collins and Cory Schneider, Boston College

Sportsmanship Award: Danny O'Brien, UMass Lowell

Team Sportsmanship Award: Vermont



HOCKEY EAST ALL-STARS (*All-Americans)

First Team	Position	Second Team	All-Rookie Team	
John Curry (BU) *	G	* Cory Schneider (BC)	Ben Bishop (ME)	G
Peter Harrold (BC) *	D	Marvin Degon (UMA)	Brett Motherwell (BC)	D
Dan Spang (BU) *	D	* Brian Yandle (UNH)	Cody Wild (PC)	D
Brian Boyle (BC) *	F	* Michel Léveillé (ME)	Benn Ferriero (BC)	F
Chris Collins (BC) *	F	Pete MacArthur (BU)	Rob Ricci (MC)	F
Greg Moore (ME) *	F	Daniel Winnik (UNH)	Brandon Yip (BU)	F

	<u>Standings</u>	GP	W	L	T	Pts	GF	GPG	GA	GAPG	PP Pct.	PK Pct.	Overall
1.	Boston University	27	17	7	3	37	89	3.40 (2)	67	2.48 (t5)	15.6 (6)	81.9 (t6)	26-10-4
2.	Boston College	27	17	8	2	36	86	3.19 (3)	58	2.15(1)	13.7 (9)	89.0 (1)	26-13-3
	Maine	27	17	8	2	36	93	3.44(1)	60	2.22 (2)	23.0(1)	86.6 (2)	28-12-2
4.	New Hampshire	27	14	7	6	34	85	3.15 (4)	63	2.33 (4)	20.7 (2)	85.0 (4)	20-13-7
5.	Providence	27	14	10	3	31	78	2.89 (5)	67	2.48 (t5)	17.2 (4)	85.8 (3)	17-16-3
6.	Vermont	27	10	11	6	26	65	2.41 (7)	62	2.30 (3)	18.8 (3)	83.2 (5)	18-14-6
7.	UMass Lowell	27	11	14	2	24	74	2.74 (6)	96	3.56 (9)	15.9 (5)	80.1 (9)	14-20-2
8.	Massachusetts	27	10	15	2	22	60	2.22 (8)	77	2.85 (7)	15.5 (7)	79.2 (10)	13-21-2
9.	Northeastern	27	3	17	7	13	57	2.11 (9)	88	3.26 (8)	14.6 (8)	81.9 (t6)	3-24-7
10.	Merrimack	27	3	19	5	11	43	1.59 (10)	92	3.41 (10)	12.9 (10)	80.6 (8)	6-23-5

LEADERS (league games)

Points

1. Chris Collins (BC)	39
2. Brian Boyle (BC)	33
3. Pete MacArthur (BU)	29
4. Brett Hemingway (UNH)	28
Jacob Micflikier (UNH)	28
Greg Moore (Maine)	28
Daniel Winnik (UNH)	28

Goals

Goals	
1. Brian Boyle (BC)	18
Chris Collins (BC)	18
Greg Moore (Maine)	18
4. Jon Rheault (PC)	15
5. Kenny Roche (BU)	14

Goals Against Average

1. Cory Schneider (BC)	1.96
2. John Curry (BU)	2.12
3. Joe Fallon (UVM)	2.20
4. Jeff Pietrasiak (UNH)	2.22
5. Ben Bishop (Maine)	2.24
Tyler Sims (PC)	2.24
-	
Save Percentage	
1. Cory Schneider (BC)	.932

1. Our y our moraci (Do)	.552
2. Jeff Pietrasiak (UNH)	.928
3. Jon Quick (UMass)	.927
4. Kevin Regan (UNH)	.925
5. John Curry (BU)	.922
Patrick Watson (MC)	.922

NCAA TOURNAMENT

First Round Boston U. 9, Nebraska-Omaha 2 Boston College 5, Miami 0 Maine 6, Harvard 1 Michigan St. 1, UNH 0

Regional Finals
Boston College 5, Boston U. 0
Maine 5, Michigan St. 4

Semifinals

Boston College 6, North Dakota 5 Wisconsin 5, Maine 2

<u>CHAMPIONSHIP</u> Wisconsin 2, Boston College 1

2006 HOCKEY EAST TOURNAMENT

QUARTERFINALS (best-of-three series)

#1 Boston University def. #8 Massachusetts, 4-1, 4-1 #2 Maine def. #7 UMass Lowell, 4-3 (OT), 4-3 #3 Boston College def. #6 Vermont, 3-2 (OT), 6-2 #4 UNH def. #5 Providence, 4-0, 2-1 (2OT)

SEMIFINALS - TD Banknorth Garden

Boston College 4, Maine 1
Boston University 9, New Hampshire 2

CHAMPIONSHIP – TD Banknorth Garden

Boston University 2, Boston College 1 (OT)

ALL-TOURNAMENT TEAM

G: Cory Schneider (BC)
D: Peter Harrold (BC)
D: Dan Spang (BU)
F: Brian Boyle (BC)
F: Jacob Micflikier (UNH)
F: David Van der Gulik (BU)

MVP: David Van der Gulik, BU



2006-07 SEASON SNAPSHOT

Regular Season Champion

NEW HAMPSHIRE

Tournament Champion

BOSTON COLLEGE

Player of the Year
JOHN CURRY
Sr. G, Boston University

Coach of the Year: Richard Umile, New Hampshire

Rookie of the Year: Teddy Purcell, Maine

Best Defensive Forward: Joe Rooney, Boston College

Best Defensive Defenseman: Sean Sullivan, Boston University

Three Stars Award: **John Curry, Boston University** Sportsmanship Award: **Mike Lundin, Maine** Team Sportsmanship Award: **Massachusetts**

HOCKEY EAST ALL-STARS (*All-Americans)

110011-1											
First Team	Position	Second Team	All-Rookie Team								
John Curry (BU) *	G	* Jon Quick (UMA)	Brad Thiessen (NU)	G							
Sean Sullivan (BU) *	D	Chris Murray (UNH)	Mark Fayne (PC)	D							
Matt Gilroy (BU) *	D	Mike Lundin (ME)	Justin Braun (UMA)	D							
Brian Boyle (BC) *	F	Peter MacArthur (BU)	Brayden Irwin (UVM)	F							
Trevor Smith (UNH) *	F	Josh Soares (ME)	Chad Costello (NU)	F							
Michel Léveillé (ME) *	F	Nathan Gerbe (BC)	Teddy Purcell (ME)	F							

	<u>Standings</u>	GP	W	L	Т	Pts	GF	GPG	GA	GAPG	PP Pct.	PK Pct.	<u>Overall</u>
1.	New Hampshire	27	18	7	2	38	96	3.56(1)	62	2.30 (3)	21.5 (2)	86.1 (4)	26-11-2
2.	Boston College	27	18	8	1	37	89	3.30 (2)	65	2.41 (5)	17.4 (3)	86.8 (3)	29-12-1
3.	Boston University	27	13	6	8	34	69	2.56 (5)	51	1.89(1)	15.1 (6)	84.9 (6)	20-10-9
4.	Massachusetts	27	15	9	3	33	71	2.63 (4)	63	2.33 (4)	16.1 (5)	84.1 (8)	21-13-5
5.	Maine	27	14	12	1	29	80	2.96 (3)	69	2.56 (7)	21.7(1)	84.1 (7)	23-15-2
	Vermont	27	12	10	5	29	55	2.04 (8)	56	2.07 (2)	16.9 (3)	88.4 (2)	18-16-5
7.	Northeastern	27	9	13	5	23	60	2.22 (7)	66	2.44 (6)	9.5 (8)	89.1 (1)	13-18-5
8.	Providence	27	9	15	3	21	66	2.44 (6)	71	2.63 (8)	11.6 (7)	85.6 (5)	10-23-3
9.	UMass Lowell	27	7	16	4	18	51	1.89 (9)	76	2.81 (9)	9.1 (9)	82.6 (9)	8-21-7
10.	Merrimack	27	3	22	2	8	28	1.04 (10)	86	3.19 (10)	7.6 (10)	81.7 (10)	3-27-4

LEADERS (league games)

Points	
1. Brian Boyle, BC	37
2. Josh Soares, Maine	32
2. Trevor Smith, UNH	32
4. Matt Fornataro, UNH	30
•	
5. Nathan Gerbe, BC	28
5. Pete MacArthur, BU	28
Goals	
1. Josh Soares, Maine	16
1. Nathan Gerbe, BC	16
3. Trevor Smith, UNH	15
4. Michel Leveille, Maine	14
4. Michel Levelle, Maine	14
Goals Against Average	
1. John Curry, BU	1.85
2. Joe Fallon, UVM	1.90
3. Kevin Regan, UNH	2.02
4. Brad Thiessen, NU	2.15
5. Jon Quick, UMass	2.20
5. Joh Quick, Olilass	2.20
Save Percentage	
1. John Curry, BU	.934
2. Kevin Regan, UNH	.933
3. Brad Thiessen, NU	.930
4. Jon Quick, UMass	.927
T. John Quick, Olylass	.521

5. Ben Bishop, Maine

5. Cory Schneider, BC

.919

.919

NCAA TOURNAMENT

First Round

Boston College 4, St. Lawrence 1 Massachusetts 1, Clarkson 0 (OT) Maine 4, St. Cloud State 1 Michigan State 5, Boston Univ. 1 Miami 2, New Hampshire 1

Regional Finals
Boston College 4, Miami 0
Maine 3, Massachusetts 1

<u>Semifinals</u>

Boston College 6, North Dakota 4 Michigan State 4, Maine 2

CHAMPIONSHIP
Michigan State 3, Boston College 1

2007 HOCKEY EAST TOURNAMENT

QUARTERFINALS (best-of-three series)
#1 New Hampshire def. #8 Providence, 4-0, 6-0
#2 Boston College def. #7Northeastern, 3-0, 7-1
#3 Boston Univ. def. #6 Vermont, 2-3,2-0,3-2 (OT)
#4 Massachusetts def. #5 Maine, 3-2, 5-2

SEMIFINALS – TD Banknorth GardenBoston College 6, Boston University 2

New Hampshire 3, Massachusetts 2 (20T)

CHAMPIONSHIP – TD Banknorth GardenBoston College 5, New Hampshire 2

ALL-TOURNAMENT TEAM

G: Cory Schneider (BC)
D: Brian Boyle (BC)
D: Chris Murray (UNH)
F: Brock Bradford (BC)
F: Chris Capraro (UMA)
F: Benn Ferriero (BC)

MVP: Brock Bradford



2007-08 SEASON SNAPSHOT

Regular Season Champion

NEW HAMPSHIRE

Tournament Champion **BOSTON COLLEGE**

Player of the Year KEVIN REGAN Sr. G, New Hampshire

Coach of the Year: **Kevin Sneddon, Vermont**Rookie of the Year: **Colin Wilson, Boston University**Best Defensive Forward: **Matt Greene, Boston College**

Old Time Hockey Best Defensive Defenseman: Joe Charlebois, New Hampshire

Three Stars Award: **Bryan Ewing, Boston University**Sportsmanship Award: **Chris Higgins, Boston University**

Team Sportsmanship Award: UMass Lowell



HOCKEY EAST ALL-STARS (*All-Americans)

First Team		Second Team	All-Rookie Team	
Kevin Regan (UNH) *	G	Ben Bishop (ME)	Paul Dainton (UMA)	G
Brad Flaishans (UNH) *	D	Mike Kostka (UMA)	Maury Edwards (UML)	D
Matt Gilroy (BU) *	D	Craig Switzer (UNH)	Kevin Shattenkirk (BU)	D
Bryan Ewing (BU) *	F D	Matt Taormina (PC)	James Marcou (UMA)	F
Nathan Gerbe (BC) *	F	Kory Falite (UML)	Joe Whitney (BC)	F
Pete MacArthur (BU) *	F	* Matt Fornataro (UNH)	James van Riemsdyk (UNH)	F
Mike Radja (UNH) *	F	Joe Vitale (NU)	•	

	Standings	GP	W	L	Т	Pts	GF	GPG	GA	GAPG	PP Pct.	PK Pct.	<u>Overall</u>
1.	New Hampshire	27	19	5	3	41	84	3.11 (2)	54	2.00(1)	16.3 (3)	88.6 (1)	25-10-3
2.	Boston University	27	15	9	3	33	97	3.59(1)	72	2.67 (5)	22.4(1)	80.8 (10)	19-17-4
3.	Vermont	27	13	9	5	31	67	2.48 (7)	78	2.89 (7)	15.6 (5)	85.1 (4)	16-15-7
4.	Boston College	27	11	9	7	29	82	3.04 (3)	67	2.48 (3)	20.3 (2)	81.3 (9)	23-11-8
5.	Providence	27	11	11	5	27	66	2.44 (8)	66	2.44 (2)	15.9 (4)	85.8 (2)	14-15-5
6.	Northeastern	27	12	13	2	26	73	2.70 (t4)	80	2.96 (9)	13.6 (t9)	81.9 (7)	15-16-3
7.	UMass Lowell	27	10	13	4	24	70	2.59 (6)	76	2.81 (8)	15.5 (6)	81.6 (8)	15-15-4
8.	Massachusetts	27	9	13	5	23	73	2.70 (t4)	71	2.63 (4)	14.6 (7)	82.1 (6)	14-14-6
9.	Maine	27	9	15	3	21	59	2.19 (9)	73	2.70 (6)	14.4 (8)	85.3 (3)	13-18-3
10.	Merrimack	27	6	18	3	15	48	1.78 (10)	82	3.04 (10)	13.6 (t9)	83.8 (5)	12-18-4

LEADERS (league games)

Points 1. Bryan Ewing (BU) 2. Pete MacArthur (BU) 3. Joe Vitale (NU) 4. Nathan Gerbe (BC) 5. Mike Radja (UNH)	35 34 33 31 30
Goals	
1. Kory Falite (UML)	15
2. Nathan Gerbe (BC)	14
Mike Radja (UNH)	14
Pete MacArthur (BU)	14
5. Bryan Ewing (BU)	13
Ben Smith (BC)	13
Matt Jones (MC)	13

Goals Against Average

1. Kevin Regan (UNH)	1.83
2. Tyler Sims (PC)	2.30
3. John Muse (BC)	2.39
4. Ben Bishop (Maine)	2.41
5. Paul Dainton (UMass)	2.47
Save Percentage	
1. Kevin Regan (ŪNH)	.940
2. Ben Bishop (Maine)	.923

3. Andrew Braithwaite (MC) .918

.916

4. Tyler Sims (PC)

5. Paul Dainton (UMass)

NCAA TOURNAMENT

First Round
Boston College 5, Minnesota 2
Notre Dame 7, UNH 3

Regional Finals
Boston College 4, Miami 3 OT

<u>Semifinals</u> Boston College 6, North Dakota 1

CHAMPIONSHIP
Boston College 4, Notre Dame 1

Nathan Gerbe, BC Most Outstanding Player

See page 98 for more on the 2008 NCAA Championship

2008 HOCKEY EAST TOURNAMENT

QUARTERFINALS (best-of-three series) #1 New Hampshire def. #8 Massachusetts, 4-1, 7-2 #2 Boston Univ. def. #7 UMass-Lowell, 5-3, 1-4, 4-2 #3 Vermont def. #6 Northeastern, 1-0, 1-2 OT, 4-1 #4 Boston College def. #5 Providence, 5-1, 5-1

SEMIFINALS - TD Banknorth Garden

Boston College 5, New Hampshire 4 (30T) Vermont 3, Boston University 1

CHAMPIONSHIP – TD Banknorth GardenBoston College 4, Vermont 0

ALL-TOURNAMENT TEAM

G: John Muse (BC)
D: Mike Brennan (BC)
D: Carl Sneep (BC)
F: Bobby Butler (UNH)
F: Benn Ferriero (BC)
F: Nathan Gerbe (BC)

MVP: Nathan Gerbe, BC



2008-09 SEASON SNAPSHOT

Regular Season Champion

BOSTON UNIVERSITY

Tournament Champion

BOSTON UNIVERSITY

Player of the Year BRAD THEISSEN Jr. G, Northeastern

Coach of the Year: Greg Cronin, Northeastern
Rookie of the Year: Kieran Millan, Boston University
Best Defensive Forward: Joe Vitale, Northeastern
Best Defensive Defenseman: Louis Liotti, Northeastern
Three Stars Award: Brad Thiessen, Northeastern
Sportsmanship Award: Dean Strong, Vermont
Team Sportsmanship Award: Providence



LIUUKET LASI ALI-SIJAKS (Ali-Alijendans)	HOCKEY	EAST	A11-	STARS	(*All-Americans)
--	--------	------	------	-------	------------------

First Team	Position	Second Team
Brad Theissen (NU) *	G	Kieran Millan (BU)
Maury Edwards (UML) *	D	Justin Braun (UMA)
Matt Gilroy (BU) *	D	* Kevin Shattenkirk (BU)
James Marcou (UMA) *	F	Brock Bradford (BC)
Viktor Stålberg (UVM) *	F	Ryan Ginand (NU)
Colin Wilson (BU) *	F	James van Riemsdyk (UML)

All-Rookie Team	
Kieran Millan (BU)	G
Karl Stollery (MC)	D
Chris Connolly (BU)	F
Peter MacArthur (BU)	F
Gustav Nyquist (ME)	F
Steve Quailer (NU)	F
David Vallorani (UML)	F
Casev Wellman (UMA)	F

	Standings	GP	W	L	Т	Pts	GF	GPG	GA	GAPG	PP Pct.	PK Pct.	<u>Overall</u>
1.	Boston University	27	18	5	4	40	103	3.81(1)	54	2.00(1)	23.4(1)	89.1 (1)	35-6-4
2.	Northeastern	27	15	6	3	39	78	2.89 (t5)	59	2.19 (2)	15.4 (7)	85.2 (3)	25-12-4
3.	New Hampshire	27	15	8	4	34	80	2.96 (4)	78	2.89 (7)	11.9 (9)	84.1 (5)	20-13-5
	Vermont	27	15	8	4	34	78	2.89 (t5)	69	2.56 (4)	17.7 (4)	78.6 (9)	22-12-5
5.	UMass Lowell	27	14	11	2	30	84	3.11 (2)	66	2.44 (3)	19.7 (2)	88.5 (2)	20-16-2
6.	Boston College	27	11	11	5	27	81	3.00 (3)	77	2.85 (6)	18.2 (3)	85.1 (4)	18-14-5
7.	Massachusetts	27	10	14	3	23	77	2.85 (7)	75	2.78 (5)	17.6 (5)	83.9 (6)	16-20-3
8.	Maine	27	7	17	3	17	52	1.93 (10)	82	3.04 (9)	16.1 (6)	82.6 (7)	13-22-4
9.	Merrimack	27	5	19	3	13	57	2.11 (8)	80	2.96 (8)	14.7 (8)	81.5 (8)	9-21-4
	Providence	27	4	18	5	13	56	2.07 (9)	106	3.93 (10)	11.4 (10)	70.6 (10)	7-22-5

LEADERS (league games)

Points

1.	Jason Guerriero (NU)	34
2.	Patrick Eaves (BC)	30
	Jacob Micflikier (UNH)	30
	Ryan Shannon (BC)	30
5.	Preston Callander (UNH)	28
	Sean Collins (UNH)	28

Goals

1.	Patrick Eaves (BC)	14
	Jacob Micflikier (UNH)	14
	Mike Morris (NU)	14
	Ben Walter (UML)	14
5.	David Van der Gulik (BU)	13

Goals Against Average

1.	Matti Kaltiainen (BC)	1.81
2.	Cory Schneider (BC)	1.83
3.	Jimmy Howard (ME)	1.96
4.	John Curry (BU)	2.12
5.	Keni Gibson (NU)	2.26

Save Percentage

 Keni Gibson (NU) 	.929
2. Kevin Regan (UNH)	.925
3. Cory Schneider (BC)	.924
4. John Curry (BU)	.922
5. Jimmy Howard (ME)	.921
Matti Kaltiainen (BC)	.921

NCAA TOURNAMENT

First Round
Boston U. 8, Ohio State 3
UNH 6, North Dakota 5 (OT)
Vermont 4, Yale 1
Cornell 3, NU 2

Regional Finals Boston U. 2, UNH 1 Vermont 3, Air Force 2 (20T)

<u>Semifinals</u> Boston U. 5, Vermont 4

CHAMPIONSHIP
Boston U. 4, Miami 3 (OT)

Colby Cohen, BU Most Outstanding Player

See page 99 for more on the 2009 NCAA Championship

2009 HOCKEY EAST TOURNAMENT

QUARTERFINALS (best-of-three series)
#1 Boston U. def. #8 Maine, 2-1, 3-6, 6-2
#2 Northeastern def. #7 Massachusetts, 1-2, 4-1, 3-2 (OT)
#6 Boston College def. #3 New Hampshire, 5-3, 1-0
#5 UMass Lowell def. #4 Vermont, 4-3 (OT), 4-2

SEMIFINALS - TD Banknorth Garden

Boston University 3, Boston College 2 UMass Lowell 3, Northeastern 2 (OT)

CHAMPIONSHIP - TD Banknorth Garden

Boston University 1, UMass Lowell 0

ALL-TOURNAMENT TEAM

G: Kieran Millan (BU)
D: Maury Edwards (UML)
D: Matt Gilroy (BU)
F: Scott Campbell (UML)
F: John McCarthy (BU)
F: Colin Wilson (BU)



MVP: Kieran Millan, BU

2009-10 SEASON SNAPSHOT

Regular Season Champion

NEW HAMPSHIRE

Tournament Champion

BOSTON COLLEGE

Player of the Year BOBBY BUTLER Sr. F. New Hampshire

Coach of the Year: Mark Dennehy, Merrimack and Dick Umile, New Hampshire

Rookie of the Year: **Stephane Da Costa, Merrimack**Best Defensive Forward: **Ben Holmstrom, UMass Lowell**Best Defensive Defenseman: **Justin Braun, Massachusetts**

Three Stars Award: **Bobby Butler, New Hampshire** Sportsmanship Award: **Ben Smith, Boston College** Team Sportsmanship Award: **New Hampshire**



HOCKEY EAST ALL-STARS (*All-Americans)

11001121 = 101	TIOURE I MILE OF THE CONTROL OF THE											
First Team	Position	Second Team	All-Rookie Team									
Brian Foster (UNH) *	G	Carter Hutton (UML)	Chris Rawlings (NU)	G								
Justin Braun (UMA) *	D	Jeremy Dehner (UML)	Brian Dumoulin (BC)	D								
Colby Cohen (BU) *	D	Jeff Dimmen (ME)	Jake Newton (NU)	D								
Blake Kessel (UNH) *	D		Max Nicastro (BU)	D								
Bobby Butler (UNH) *	F	Cam Atkinson (BC)	Stephane Da Costa (MC)	F								
Brian Gibbons (BC)	F	Stephane Da Costa (MC)	Chris Kreider (BC)	F								
Gustav Nyquist (ME) *	F	James Marcou (UMA)	Sebastian Stalberg (UVM)	F								
austav ryguist (IVIL)	'	James Marcoa (OM)	ochastian otalbeig (ovivi)									

	Standings	GP	W	L	T	Pts	GF	GPG	GA	GAPG	PP Pct.	PK Pct.	<u>Overall</u>
1.	New Hampshire	27	15	6	6	36	98	3.63 (2)	77	2.85 (3)	17.0 (8)	78.1 (8)	18-14-7
2.	Boston College	27	16	8	3	35	99	3.67 (1)	61	2.26(1)	20.2 (3)	84.8 (1)	29-10-3
3.	Boston University	27	13	12	2	28	93	3.44 (4)	91	3.37 (t9)	19.6 (4)	78.2 (7)	18-17-3
	Maine	27	13	12	2	28	95	3.52 (3)	90	3.33 (8)	27.8 (1)	81.8 (3)	19-17-3
	UMass Lowell	27	12	11	4	28	82	3.04 (t5)	72	2.67 (2)	19.0 (t5)	80.3 (4)	19-16-4
6.	Merrimack	27	12	13	2	26	82	3.04 (t5)	85	3.15 (5)	23.5 (2)	80.1 (5)	16-19-2
	Massachusetts	27	13	14	0	26	72	2.67 (8)	86	3.19 (6)	19.0 (t5)	76.8 (10)	18-18-0
8.	Vermont	27	9	11	7	25	78	2.89 (7)	82	3.04 (4)	16.5 (10)	79.1 (6)	17-15-7
9.	Northeastern	27	11	14	2	24	70	2.59 (9)	87	3.22 (7)	16.9 (9)	78.0 (9)	16-16-2
10.	Providence	27	5	18	4	14	46	1.70 (10)	84	3.37 (t9)	17.6 (7)	83.7 (2)	10-20-4

LEADERS (league games)

Points

1.	Bobby Butler (UNH)	41
	Gustav Nyquist (ME)	41
3.	Stephane Da Costa (MC)	36
4.	Cam Atkinson (BC)	34
	Brian Flynn (ME)	34
	Brian Gibbons (BC)	34

<u>Goals</u>

1.	Bobby Butler (UNH)	21
2.	Cam Atkinson (BC)	18
3.	Brian Flynn (ME)	15
	Kyle Kraemer (NU)	15

Goals Against Average

1. Patrick Milner (BC)	1.93
2. John Muse (BC)	2.27
3. Carter Hutton (UML)	2.35
4. Rob Madore (UVM)	2.67
5. Brian Foster (UNH)	2.75
,	

Save Percentage

1. Parker Milner (BC)	.921
2. Carter Hutton (UML)	.920
3. Alex Beaudry (PC)	.914
4. Brian Foster (UNH)	.913
5. John Muse (BC)	.912

NCAA TOURNAMENT

First Round
Boston College 3, Alaska 1
UNH 6, Cornell 2
Wisconsin 3, Vermont 2

Regional Finals RIT 6, UNH 2 Boston College 9, Yale 7

<u>Semifinals</u> Boston College 7, Miami 1

<u>CHAMPIONSHIP</u> Boston College 5, Wisconsin 0

Ben Smith, Boston College Most Outstanding Player

See page 100 for more on the 2010 NCAA Championship

2010 HOCKEY EAST TOURNAMENT

QUARTERFINALS (best-of-three series) #8 Vermont def. New Hampshire, 4-7, 1-0, 1-0 #2 Boston College def. Massachusetts, 6-5, 5-2 #3 BU def. #6 Merrimack, 3-2, 2-3 (OT), 3-0 #4 Maine def. #5 UML, 1-2, 2-0, 3-2 OT

SEMIFINALS - TD Garden

Boston College 3, Vermont 0 Maine 5, Boston University 2

CHAMPIONSHIP – TD GardenBoston College 7, Maine 6 (OT)

ALL-TOURNAMENT TEAM

G: John Muse (BC)
D: Will O'Neill (ME)

D: Carl Sneep (BC)

D. Call Sileep (BC)

F: Joey Diamond (ME) F: Matt Lombardi (BC)

F: Gustav Nyguist (ME)

MVP: Matt Lombardi, BC



2010-11 SEASON SNAPSHOT

Regular Season Champion

BOSTON COLLEGE

Tournament Champion

All Dealtie Team

Brodie Reid (NU)

BOSTON COLLEGE

Player of the Year

PAUL THOMPSON Sr. F, New Hampshire



Best Defensive Defenseman: Brian Dumoulin, Boston College

Three Stars Award: Paul Thompson, New Hampshire

Sportsmanship Award: **Brian Flynn, Maine** Turfer Athletic Award: **Jeff Dimmen, Maine** Team Sportsmanship Award: **New Hampshire**



HOCKEY LAST	· ALL-STA	<u>All-Rookle leam</u>		
First Team	Position	Second Team	Dan Sullivan (ME)	G
John Muse (BC) *	G	Kieran Millan (BU)	Anthony Bitetto (NU)	D
Brian Dumoulin (BC) *	D	Josh Van Dyk (ME)	Adam Clendening (BU)	D
Blake Kessel (UNH) *	D	David Warsofsky (BU)	Bill Arnold (BC)	F
Cam Atkinson (BC) *	F	* Stephane Da Costa (MC)	Mike Collins (MC)	F
Gustav Nyguist (ME) *	F	Brian Gibbons (BC)	Charlie Coyle (BU)	F
Paul Thompson(LINH) *	F	Wade MacLend (NII)	Michael Pereira (UMA)	F

	<u>Standings</u>	GP	W	L	T	Pts	GF	GPG	GA	GAPG	PP Pct.	PK Pct.	<u>Overall</u>
1.	Boston College	27	20	6	1	41	101	3.74(1)	58	2.15(1)	24.2(1)	86.7 (2)	30-8-1
2.	New Hampshire	27	17	6	4	38	90	3.33 (3)	59	2.19 (2)	22.0 (2)	83.8 (5)	22-11-6
3.	Boston University	27	15	6	6	36	76	2.81 (5)	67	2.48 (t3)	12.8 (8)	89.6 (1)	19-12-8
4.	Merrimack	27	16	8	3	35	89	3.30 (4)	67	2.48 (t3)	20.8 (3)	84.0 (4)	25-10-4
5.	Maine	27	14	8	5	33	92	3.41 (2)	73	2.70 (6)	17.6 (t4)	85.0 (3)	17-12-7
6.	Northeastern	27	10	10	7	27	73	2.70 (6)	69	2.56 (5)	17.6 (t4)	81.6 (6)	14-16-8
7.	Vermont	27	6	14	7	19	60	2.22 (t8)	85	3.15 (7)	14.0 (7)	80.8 (8)	8-20-8
8.	Massachusetts	27	5	16	6	16	68	2.52 (7)	88	3.26 (8)	12.2 (9)	78.4 (10)	6-23-6
9.	Providence	27	4	16	7	15	53	1.96 (10)	94	3.48 (9)	9.3 (10)	81.2 (7)	8-18-8
10.	UMass Lowell	27	4	21	2	10	60	2.22 (t8)	102	3.78 (10)	16.9 (6)	79.2 (9)	5-25-4

LEADERS (league games)

Cam AtkBrian Git	bons (BC) lyquist (ME)	42 38 36 36 36 33
Goals 1. Bobby B 2. Cam Atk 3. Brian Fly Kyle Kra	inson (BC)	21 18 15 15
 John Mu Matt DiO Dan Sull Kieran M Joe Can 	Girolamo (UNH) livan (ME) Millan (BU)	1.84 2.16 2.28 2.34 2.46 2.46
Save Perc 1. John Mu 2. Kieran M 3. Matt DiO	ise (BC)	.933 .932 .931

4. Chris Rawlings (NU)

5. Joe Cannata (MC)

.925

NCAA TOURNAMENT

First Round Colorado College 8, BC 4 UNH 3, Miami 1 Notre Dame 4, Merrimack 3 (OT)

> Regional Finals Notre Dame 2, UNH 1

2011 HOCKEY EAST TOURNAMENT

F

QUARTERFINALS (best-of-three series) #1 Boston College def. #8 UMass, 4-1, 4-2 #2 New Hampshire def. #7 Vermont, 3-1, 4-3 #6 Northeastern def. #3 BU, 4-2, 2-5, 5-4 #4 Merrimack def. Maine, 5-4, 6-2

SEMIFINALS - TD Garden

Boston College 5, Northeastern 4 Merrimack 4, New Hampshire 1

CHAMPIONSHIP – TD GardenBoston College 5, Merrimack 3

ALL-TOURNAMENT TEAM

G: John Muse (BC) D: Tommy Cross (BC)

D: Karl Stollery (MC)

F: Cam Atkinson (BC) F: Ryan Flanigan (MC)

F: Brian Gibbons (BC)

MVP: Cam Atkinson, BC



2011-12 SEASON SNAPSHOT

Regular Season Champion

BOSTON COLLEGE

Tournament Champion

BOSTON COLLEGE

Player of the Year SPENCER ABBOTT Sr. F, Maine

Coach of the Year: Norm Bazin, UMass Lowell Rookie of the Year: Scott Wilson, UMass Lowell

Best Defensive Forward: Chris Connolly, Boston University
Best Defensive Defenseman: Brian Dumoulin, Boston College

Three Stars Award: **Kieran Millan, Boston University**Sportsmanship Award: **Chris Connolly, Boston University**Turfer Athletic Award: **Matt Ferreira, UMass Lowell**Team Sportsmanship Award: **New Hampshire**



First Team	Position	Second Team
Joe Cannata (MC) *	G	Doug Carr (UML)
Adam Clendening (BU)	D	Garrett Noonan (BU)
Brian Dumoulin (BC) *	D	Karl Stollery (MC)
Spencer Abbott (ME) *	F	Chris Connolly (BU)
Barry Almeida (BC) *	F	Joey Diamond (ME)
Brian Flynn (ME)	F	Chris Kreider (BC)

All Pookie Team

All-Rookie lealli	
Casey DeSmith (UNH)	G
Zach Kamrass (UML)	D
Alexx Privitera (BU)	D
Trevor van Riemsdyk (UNH)	D
Johnny Gaudreau (BC)	F
Ross Mauermann (PC)	F
Ludwig Karlsson (NU)	F
Kyle Reynolds (UVM)	F
Scott Wilson (UML)	F



	Standings	GP	W	L	Т	Pts	GF	GPG	GA	GAPG	PP Pct.	PK Pct.	Overall
1.	Boston College	27	19	7	1	39	96	3.56 (2)	60	2.22(1)	22.7 (3)	87.1 (1)	33-10-1
2.	UMass Lowell	27	17	9	1	35	90	3.33 (4)	68	2.52 (3)	22.5 (4)	79.4 (7)	24-13-1
	Boston University	27	17	9	1	35	101	3.74(1)	70	2.59 (4)	25.7 (1)	85.9 (2)	23-15-1
4.	Maine	27	15	10	2	32	91	3.37 (3)	80	2.96 (6)	25.6 (2)	76.9 (9)	23-14-3
5.	Merrimack	27	13	9	5	31	70	2.59 (7)	65	2.41 (2)	19.3 (5)	79.9 (6)	18-12-7
6.	New Hampshire	27	11	14	2	24	68	2.52 (t8)	74	2.74 (5)	16.1 (8)	85.4 (3)	15-19-3
7.	Providence	27	10	14	3	23	68	2.52 (t8)	89	3.30 (8)	16.9 (7)	81.1 (t4)	14-20-4
8.	Massachusetts	27	9	14	4	22	83	3.07 (5)	92	3.41 (9)	17.6 (6)	78.3 (8)	13-18-5
	Northeastern	27	9	14	4	22	73	2.70 (6)	82	3.04 (7)	13.2 (10)	81.1 (t4)	13-16-5
10.	Vermont	27	3	23	1	7	54	2.00 (10)	114	4.22 (10)	14.4 (9)	68.3 (10)	6-27-1

LEADERS (league games)

P	oi	'n	ts

1. Spencer Abbott (ME)	38
2. Joey Diamond (ME)	37
3. Brian Flynn (ME)	35
4. Chris Connolly (BU)	32
Matt Nieto (BU)	32
Gnals	

1 loev Diamond (MF)

1. Judy Diamond (ML)	20
2. Barry Almeida (BC)	17
3. Spencer Abbott (ME)	15
4. Chris Kreider (BC)	14
Bill Arnold (BC)	14
Wade Megan (BU)	14
Derek Arnold (UML)	14

Goals Against Average

 Parker Milner (BC) 	1.85
2. Doug Carr (UML)	2.17
3. Joe Cannata (MC)	2.28
4. Casey DeSmith (UNH)	2.29
5. Kieran Millan (BU)	2.39
0 D	

Save Percentage

1. Casey DeSmith (UNH)	.928
Parker Milner (BC)	.928
3. Doug Carr (UML)	.927
Kieran Millan (BU)	.927
5. Joe Cannata (MC)	.923

NCAA TOURNAMENT

First Round
UMass Lowell 4, Miami 3 (OT)
BC 2, Air Force 0
Minnesota 7, BU 3
Minnesota-Duluth 5, Maine 2

Regional Finals
BC 4, Minnesota-Duluth 0
Union 4, UMass Lowell 2

Semifinals BC 6, North Dakota 1

CHAMPIONSHIP
BC 4, Ferris State 1

Parker Milner, Boston College Most Outstanding Player

See page 101 for more on the 2012 NCAA Championship

2012 HOCKEY EAST TOURNAMENT

QUARTERFINALS (best-of-three series) #1 Boston College def. #8 UMass, 2-1, 3-2

#7 Providence def. #2 UML, 5-3, 2-3 (OT), 1-0 #3 Boston U. def. #6 UNH, 2-3 (2OT), 4-2, 5-4 (2OT) #4 Maine def. #5 Merrimack, 2-1, 2-5, 2-1

SEMIFINALS - TD Garden

Boston College 4, Providence 2 Maine 5, Boston University 3

CHAMPIONSHIP - TD Garden

Boston College 4, Maine 1

ALL-TOURNAMENT TEAM

G: Parker Milner (BC)
D: Brian Dumoulin (BC)
D: Will O'Neill (MC)
F: Alex Chiasson (BU)
F: Joey Diamond (ME)
F: Johnny Gaudreau (BC)

MVP: Johnny Gaudreau, BC



2012-13 SEASON SNAPSHOT

Regular Season Champion

UMASS LOWELL

Tournament Champion

UMASS LOWELL

Player of the Year

JOHNNY GAUDREAU So. F, Boston College

Coach of the Year: **Norm Bazin, UMass Lowell**Rookie of the Year: **Jon Gillies, Providence**Best Defensive Forward: **Tim Schaller, Providence**

Best Defensive Defenseman: Patrick Wey, Boston College

Three Stars Award: John Henrion, UNH and Martin Ouellette, Maine

Sportsmanship Award: **Chris McCarthy, Vermont** Team Sportsmanship Award: **New Hampshire**



HOCKEY EAST ALL-STARS (*All-Americans)

First Team	Position	Second Team	All-Rookie Team	
Jon Gillies (PC) *	G	Connor Hellebuyck (UML)	Jon Gillies (PC)	G
Chad Ruhwedel (UML) *	D	Jordan Heywood (MC)	Connor Hellebuyck (UML)	G
Trevor van Riemsdyk (UNH)	* D	Patrick Wey (BC)	Matt Grzelcyk (BU)	D
Mike Collins (MC) *	F	Joseph Pendenza (UML)	Michael Matheson (BC)	D
Johnny Gaudreau (BC) *	F	Evan Rodrigues (BU)	Danny O'Regan (BU)	F
Steven Whitney (BC) *	F	Riley Wetmore (UML)	Kevin Roy (NU)	F

	Standings	GP	W	L	Τ	Pts	GF	GPG	GA	GAPG	PP Pct.	PK Pct.	Overall
1.	UMass Lowell	27	16	9	2	34	81	3.00 (t3)	63	2.33 (t2)	16.7 (4)	85.1 (4)	28-11-2
2.	Boston College	27	15	9	3	33	88	3.26(1)	72	2.67 (t5)	24.8 (1)	87.3 (3)	22-12-4
3.	Boston University	27	15	10	2	32	82	3.04 (2)	73	2.70 (7)	17.9 (3)	85.0 (5)	21-16-2
	Providence	27	13	8	6	32	75	2.78 (5)	63	2.33 (t2)	13.0 (9)	82.3 (7)	17-14-7
	New Hampshire	27	13	8	6	32	81	3.00 (t3)	58	2.15(1)	19.5 (2)	92.3 (1)	20-12-7
6.	Merrimack	27	13	11	3	29	68	2.52 (7)	66	2.44 (4)	15.0 (t6)	87.7 (2)	15-17-6
7.	Vermont	27	8	13	6	22	60	2.22 (8)	80	2.96 (9)	11.0 (10)	77.0 (10)	11-19-6
	Maine	27	7	12	8	22	57	2.11 (10)	72	2.67 (t5)	14.0 (8)	79.5 (8)	11-19-8
9.	Massachusetts	27	9	16	2	20	72	2.67 (6)	79	2.93 (8)	16.5 (5)	84.8 (6)	12-19-3
10	Northeastern	27	5	18	4	14	59	2.19 (9)	97	3.59 (10)	15.0 (t6)	78.4 (9)	9-21-4

LEADERS (league games)

D - !-- 4 -

Points	
1. Johnny Gaudreau (BC) 2. Mike Collins (MC)	36 32
3. Steven Whitney (BC)	31
4. Pat Mullane (BC)	29
Joseph Pendenza (UML)	29
Goals	
1. Steven Whitney (BC)	18
2. Bill Arnold (BC)	13
Matt Nieto (BU)	13
Riley Wetmore (UML)	13
GAA	
1. C. Hellebuyck (UML)	1.38
2. Casey DeSmith (UNH)	2.04
3. Jon Gillies (PC)	2.17

2.23

2.43

.948

.933

.929

.926

.923

4. Sam Marotta (MC)

Save Percentage

3. Jon Gillies (PC)

4. Sam Marotta (MC)

5. Sean Maguire (BU)

5. Martin Ouellette (ME)

1. C. Hellebuyck (UML)

2. Casey DeSmith (UNH)

NCAA TOURNAMENT

First Round
UMass Lowell 6, Wisconsin 1
New Hampshire 5, Denver 2
Union 5, Boston College 1

Regional Finals
UMass Lowell 2, New Hampshire 0

Semifinals
Yale 3, UMass Lowell 2 (OT)

2013 HOCKEY EAST TOURNAMENT

QUARTERFINALS (best-of-three series)
#1 UMass-Lowell def. #8 Maine, 4-1, 2-1 (OT)
#2 Boston College def. #7 Vermont, 4-2, 4-1
#3 Boston U. def. #6 Merrimack, 3-0, 5-3
#4 Providence def. #5 New Hampshire, 3-2, 1-4, 3-2

SEMIFINALS - TD Garden

UMass Lowell 2, Providence 1 Boston University 6, Boston College 3

CHAMPIONSHIP – TD GardenUMass Lowell 1, Boston University 0

ALL-TOURNAMENT TEAM

G: Connor Hellebuyck (UML)
D: Matt Grzelcyk (BU)
D: Chad Ruhwedel (UML)
F: Danny O'Regan (BU)
F: Evan Rodrigues (BU)
F: Scott Wilson (UML)



MVP: Connor Hellebuyck, UML

2013-14 SEASON SNAPSHOT

Regular Season Champion

BOSTON COLLEGE

Tournament Champion

UMASS LOWELL

Player of the Year JOHNNY GAUDREAU Jr. F, Boston College

Bauer Coach of the Year (Bob Kullen Award): Jerry York, Boston College

Pro Ambitions Rookie of the Year: Mario Puskarich, Vermont

Gladiator Best Defensive Forward: Bill Arnold, Boston College and Ross Mauermann, Providence

Old Time Hockey Best Defensive Defenseman: **Josh Manson, Northeastern** Squad Locker Scoring Champion: **Johnny Gaudreau, Boston College** (36 pts.)

Stop It Goaltending Champion: **Thatcher Demko, Boston College** (9-1-1, 1.35 GAA, .948 SP)

Three Stars Award: Clay Witt, Northeastern

Len Ceglarski Sportsmanship Award: Ross Mauermann, Providence

Charlie Holt Team Sportsmanship Award: **New Hampshire**

HOCKEY EAST ALL-STARS (*All-Americans)

First Team	Position	Second Team	All-Rookie Team	
Connor Hellebuyck (UML)	G	Clay Witt (NU)	Thatcher Demko (BC)	G
Ben Hutton (ME)	D	Stephen Johns (UND)	Michael Kapla (UML)	G
Michael Matheson (BC)	D	Eric Knodel (UNH)	Steve Santini (BC)	D
	D	Josh Manson (NU)	Robbie Baillargeon (BU)	F
Johnny Gaudreau (BC)	F	Kevin Goumas (UNH)	Vince Hinostroza (UND)	F
Kevin Hayes (BC)	F	Chris McCarthy (UVM)	Mario Puskarich (UVM)	F
Devin Shore (ME)	F	Kevin Roy (NU)	Mike Szmatula (NU)	F

	Standings	GP	W	L	Τ	Pts	GF	GPG	GA	GAPG	PP Pct.	PK Pct.	Overall
1.	Boston College	20	16	2	2	34	75	3.75(1)	40	2.00 (t1)	24.7 (1)	91.7 (1)	28-8-4
2.	UMass Lowell	20	11	6	3	25	54	2.70 (4)	43	2.15 (3)	21.3 (3)	81.0 (10)	26-11-4
3.	Providence	20	11	7	2	24	50	2.50 (6)	49	2.45 (6)	8.9 (11)	84.3 (4)	22-11-6
4.	New Hampshire	20	11	9	0	22	64	3.20 (2)	51	2.55 (t7)	24.0 (2)	82.8 (6)	22-18-1
	Northeastern	20	10	8	2	22	52	2.60 (5)	51	2.55 (t7)	9.1 (10)	86.8 (3)	19-14-4
6.	Maine	20	9	8	3	20	59	2.95 (3)	48	2.40 (t4)	18.7 (5)	82.5 (8)	16-15-4
7.	Vermont	20	10	10	0	20	49	2.45 (7)	48	2.40 (t4)	13.7 (6)	87.9 (2)	20-15-3
	Notre Dame	20	9	9	2	20	43	2.15 (t8)	40	2.00 (t1)	12.4 (7)	83.5 (5)	23-15-2
9.	Boston University	20	5	12	3	13	43	2.15 (t8)	66	3.30 (t10)	12.0 (8)	82.2 (9)	10-21-4
10.	Massachusetts	20	4	13	3	11	42	2.10 (10)	61	3.05 (9)	19.3 (4)	82.6 (7)	8-22-4
11.	Merrimack	20	3	15	2	8	32	1.60 (11)	66	3.30 (t10)	11.8 (9)	80.0 (11)	8-22-3

LEADERS (league games)

Points

1. Johnny Gaudreau (BC)	36
2. Kevin Hayes (BC)	27
3. Kevin Goumas (UNH)	26
Devin Shore (ME)	26
5. Bill Arnold (BC)	22
Chris McCarthy (UVM)	22
Kevin Roy (NU)	22

Goals

dodio	
1. Johnny Gaudreau (BC)	18
2. Mario Puskarich (UVM)	13
3. Ben Hutton (ME)	12
4. Kevin Hayes (BC)	11

GAA

1. Thatcher Demko (BC)	1.35
2. S. Summerhays (ND)	1.89
3. C. Hellebuyck (UML)	1.99
4. Brody Hoffman (UVM)	2.26
5. Jon Gillies (PC)	2.29
A B .	

Save Percentage

1. Thatcher Demko (BC)

2. Clay Witt (NU)	.938
3. C. Hellebuyck (UML)	.935
4. S. Summerhays (ND)	.931
5. Sean Maguire (BU)	.928

NCAA TOURNAMENT

First Round Boston College 6, Denver 2 UMass Lowell 2, Minnesota State 1 Providence 4, Quinnipiac 0 Union 5, Vermont 2 St. Cloud 4, Notre Dame 3 (OT)

Regional Finals
BC 4, UMass Lowell 3
Union 3, Providence 1

Semifinals
Union 5, Boston College 4

2014 HOCKEY EAST TOURNAMENT

FIRST ROUND

#6 Maine 2, #11 Merrimack 0 #7 Vermont 2, #10 Massachusetts 1 #8 Notre Dame 3, #9 Boston University 2

QUARTERFINALS (best-of-three series)
#8 Notre Dame def. #1 Boston College, 7-2, 2-4, 4-2
#2 UMass Lowell def. #7 Vermont, 3-2, 2-3 (OT), 2-1
#3 Providence def. #6 Maine, 3-1, 4-2
#4 New Hampshire def. #5 Northeastern, 1-0, 4-5 (OT), 5-4

SEMIFINALS - TD Banknorth Garden

UMass Lowell 4, Notre Dame 0 New Hampshire 3, Providence 1

CHAMPIONSHIP (TD Garden) UMass Lowell 4, New Hampshire 0

ALL-TOURNAMENT TEAM

G: Connor Hellebuyck, UML D: Stephen Johns, ND D: Christian Folin, UML F: Kevin Goumas, UNH F: Joseph Pendenza, UML F: A.J. White, UML

MVP: Connor Hellebuyck, UML

2013-14 LEAGUE STATISTICS LEADERS

2014-2015 RETURNERS IN **BOLD**

l e/	ADING SCORERS (HOCKE								RERS (A	LL GAME	·c1			
	Player, School	CI/Pos	-	PPG	G-A-P		Player		-		್ರ I/Pos	GP	PPG	G-A-P
1.	Johnny Gaudreau, BC	Jr/F	20	1.80	18-18-36	1.			lreau, BC		/F	40	2.00	36-44-80
2.	Kevin Hayes, BC	Sr/F	20	1.35	11-16-27	2.	Kevin F				/	40	1.62	27-38-65
3.	Devin Shore, ME	So/F	20	1.30	8-18-26	3.	Bill Arn				•			
0.	Kevin Goumas, UNH	Sr/F	20	1.30	6-20-26			,			r/F	40	1.32	14-39-53
5.	Bill Arnold, BC	Sr/F	20	1.10	9-13-22	4.			as, UNH		/F	40	1.30	19-33-52
0.	Kevin Roy, NU	So/F	20	1.10	8-14-22	5.	Kevin	•			o/F	37		19-27-46
	Chris McCarthy, UVM	Sr/F	20	1.10	8-14-22	6.	Devin				o/F	35		14-29-43
8.	Matt Willows, UNH	Jr/F	20		10-11-21	7.	Chris N	/lcCar	thy, UVM	Sı	r/F	38	1.11	18-24-42
9.	Mario Puskarich, UVM	Fr/F	20	0.95	13-6-19	8.	Nick S	orkin,	UNH	Sı	r/F	41	1.00	20-21-41
	Ben Hutton, ME	So/D	20	0.95	12-7-19	9.	Mike S	Szma	tula, NU	Fı	r/F	37	1.05	15-24-39
11.	Ross Mauermann, PC	Jr/F	20	0.90	10-8-18		Matt V	Villow	s, UNH	Jı	′/F	41	0.95	18-21-39
	Patrick Brown, BC	Sr/F	20	0.90	8-10-18	11.	T.J. Tyr	nan, N	ID	Sı	/F	40	0.95	8-30-38
13.	Nick Sorkin, UNH	Sr/F	20	0.85	10-7-17	12.	Braden	Pimn	n, NU	Sı	/F	37	1.00	20-17-37
	Mike Szmatula, NU	Fr/F	20	0.85	7-10-17	13.	Mario	Pusk	arich, U\	/M Fi	r/F	37	0.97	19-17-36
	Conor Sheary, UMA	Sr/F	20	0.85	6-11-17				rmann, F		/ ·/F	39		19-17-36
16.	Adam Chapie, UML	So/F	20	0.80	6-10-16	15	Bryan I				/F	40	0.82	
	Mario Lucia, ND	So/F	20	0.75	8-7-15		-		stroza, N		/· r/F	34	0.94	
	Brett Pesce, UNH	So/D	20	0.75	6-9-15		Mario		,		0/F	40		16-15-31
19.	Braden Pimm, NU	Sr/F	20	0.70	10-4-14				•		•			15-15-31
	Joseph Pendenza, UML	Sr/F	20	0.70	6-8-14	10.	Patrick		,		r/F	40	0.75	
	Nick Saracino, PC	So/F	20	0.70	4-10-14				lenza, UM		/F	41	0.73	
	Robbie Baillargeon, BU	Fr/F	20	0.70	3-11-14	20.	Ben H				o/D	35		15-14-29
	Eric Knodel, UNH	Sr/D	20	0.70	3-11-14		Ryan I	Fitzge	erald, BC	; Fı	r/F	40	0.72	13-16-29
	ading Goaltenders (F	OCKEY					_	_			_			
Rk.			CI.	GP	Minutes	W		<u>T</u>	GA	GAA		VS		Save%
1.	Thatcher Demko, BC	,	Fr.	11	666:56	9		1	15	1.35		71	2	.948
2. 3.	Clay Witt, NU	/ 11	Jr. So.	19 16	1143:02 967:00	10		2 2	44 32	2.31 1.99		62 64	3 3	. 938 .935
3. 4.	Connor Hellebuyck, UN Steven Summerhays, N		Sr.	20	1175:32	9		2	32 37	1.89		04 02	3 4	.933
5.	Sean Maguire, BU	ND	So.	11	605:06	3		Ó	27	2.68		4 9	0	.931 .928
6.	Martin Ouellette, ME		Sr.	20	1143:20	9		3	45	2.36		51	2	.924
7.	Jon Gillies, PC		So.	20	1178:30	11	-	2	45	2.29		28	2	.921
8.	Brody Hoffman, UVN	1	So.	10	558:06	4		0	21	2.26		43	0	.920
9.	Casey DeSmith, UNF		Jr.	20	1157:39	11	9	0	47	2.44	5	35	1	.919
10.	Brian Billett, BC		Jr.	9	526:31	7	1	1	24	2.73	2	51	0	.913
L _F 4	ADING GOALTENDERS (A	Ан Бам	FS)											
Rk.	•	TEL GAM	CI.	GP	Minutes	W	/ L	Т	GA	GAA	S	vs	SO	Save%
1.	Connor Hellebuyck, UN	1L	So.	29	1747:49	18		2	52	1.79		33	6	.941
2.	Clay Witt, NU		Jr.	32	1925:53	17		3	76	2.37	10	43	4	.932
3.	Jon Gillies, PC		So.	34	2027:00	19	9	5	73	2.16	9	79	4	.931
4.	Martin Ouellette, ME		Sr.	34	1967:04	15		4	75	2.29		26	4	.925
5.	Brody Hoffman, UVN		So.	20	1165:33	10		1	41	2.11		05	0	.925
6.	Steven Summerhays, N	ND	Sr.	38	2233:52	21		2	76	2.04		12	7	.923
7.	Brian Billett, BC		Jr.	17	916:22	12		1	37	2.42		27 70	1	.920
8. o	Matt O'Connor, BU		So.	22 37	1224:49	7 20		4 0	59 86	2.89 2.40		78 84	0	.920
9. 10.	Casey DeSmith, UNF Sean Maguire, BU	•	Jr. So.	37 16	2148:01 867:53	3		0	42	2.40		o4 78	3 0	.920 .919
10.	Jean Maguile, DU		5 0.	10	007.00	3	, 12	U	74	2.30	4	70	J	.313

2013-14 MONTHLY AND WEEKLY HONOREES

PLAYER OF THE MON
Kevin Roy (NU)
Johnny Gaudreau (BC)
Devin Shore (Maine)
Johnny Gaudreau (BC)
Johnny Gaudreau (BC)
Johnny Gaudreau (BC)

MNION	FLATER OF THE MICH
ober	Kevin Roy (NU)
ember	Johnny Gaudreau (BC)
ember	Devin Shore (Maine)
uary	Johnny Gaudreau (BC)
ruary	Johnny Gaudreau (BC)
ch	Johnny Gaudreau (BC)

PRO AMBITIONS	

ROOKIE OF THE MONTH

TOOTHE O	
October	Vince Hinostroza (UND)
November	Ryan Fitzgerald (BC)
December	Mario Puskarich (UVM)
January	Thatcher Demko (BC)
February	Mario Puskarich (UVM)
March	Anthony Florentino (PC)

WARRIOR PLAYER OF THE WEEK

Week	Player (School)
Oct. 14	Kevin Roy (NU)
Oct. 21	Dan Kolomatis (MC)
Oct. 28	Mark Anthoine (ME)
Nov. 4	Ross Mauermann (PC)
	Danny O'Regan (BU)
Nov. 11	Johnny Gaudreau (BC)
Nov. 18	Ross Mauermann (PC)
Nov. 25	Connor Hellebuyck (UML)
	Devin Shore (ME)
Dec. 2	Nick Sorkin (UNH)
Dec. 9	Ross Mauermann (PC)
Dec. 16	Devin Shore (ME)
Dec. 23	Kevin Roy (NU)
Dec. 31	Johnny Gaudreau (BC)
Jan. 6	Matt Willows (UNH)
Jan. 13	Braden Pimm (NU)
Jan. 20	Kevin Hayes (BC)
Jan. 27	Devin Shore (ME)
Feb. 3	Kevin Goumas (UNH)
Feb. 10	Bryan Rust (ND)
Feb. 17	Patrick Brown (BC)
Feb. 24	Kevin Roy (NU)
Mar. 3	Kevin Goumas (UNH)
Mar. 10	Connor Brickley (UVM)
Mar. 17	Kevin Goumas (UNH)
M 04	Derek Army (PC)
Mar. 24	Connor Hellebuyck (UML)
Mar. 31	Johnny Gaudreau (BC)
Apr. 14	Johnny Gaudreau (BC)

PRO AMBITIONS ROOKIE OF THE WEEK

Week	Player (School)
Oct. 14	Rob Hamilton (UVM)
Oct. 21	Vince Hinostroza (ND)
	Mike Szmatula (NU)
Oct. 28	Niko Rufo (PC)
Nov. 4	Ryan Fitzgerald (BC)
Nov. 11	Vince Hinostroza (ND)
Nov. 18	Mac Haight (UMA)
Nov. 25	Dalen Hedges (NU)
Dec. 2	Hampus Gustafsson (MC)
Dec. 9	Ray Pigozzi (UMA)
Dec. 16	Mario Puskarich (UVM)
Dec. 23	Nick Ellis (PC)
Dec. 31	Mario Puskarich (UVM)
Jan. 6	Mario Puskarich (UVM)
Jan. 13	Vince Hinostroza (ND)
Jan. 20	Mario Puskarich (UVM)
Jan. 27	Chris LeBlanc (MC)
Feb. 3	Thatcher Demko (BC)
Feb. 10	Mike Santaguida (UVM)
Feb. 17	Evan Campbell (UML)
Feb. 24	Mario Puskarich (UVM)
Mar. 3	Vince Hinostroza (ND)
Mar. 10	Robbie Baillargeon (BU)
Mar. 17	Mike Szmatula (NU)
Mar. 24	Evan Campbell (UML)
Mar. 31	lan McCoshen (BC)
Apr. 14	Ryan Fitzgerald (BC)

STOP IT GOALTENDER OF THE MONTH

October	Jon Gillies (PC)
November	Jon Gillies (PC)
	Connor Hellebuyck (UML)

December Brian Billett (BC) Clay Witt (NU) January

February Steven Summerhays (UND) Connor Hellebuyck (UML) March

DEFENSIVE	PLAYER OF THE WEEK
Week	Player (School)

DEFENSIVE PLAYER OF THE WEEK			
Week	Player (School)		
Oct. 14	Jon Gillies (PC)		
	Steven Summerhays (ND)		
Oct. 21	Steve Mastalerz (UMA)		
Oct. 28	Connor Hellebuyck (UML)		
Nov. 4	Zack Kamrass (UML)		
	Steve Mastalerz (UMA)		
Nov. 11	Clay Witt (NU)		
Nov. 18	Casey DeSmith (UNH)		
Nov. 25	Matt O'Connor (BU)		
Dec. 2	Clay Witt (NU)		
Dec. 9	Thatcher Demko (BC)		
Dec. 16	Steve Mastalerz (UMA)		
	Clay Witt (NU)		
Dec. 31	Martin Ouellette (ME)		
	Zack Kamrass (UML)		
Jan. 6	Doug Carr (UML)		
Jan. 13	Rasmus Tirronen (MC)		
Jan. 20	Jon Gillies (PC)		
Jan. 27	Clay Witt (NU)		
Feb. 3	Connor Hellebuyck (UML)		
	Matt O'Connor (BU)		
Feb. 10	Clay Witt (NU)		
	Martin Ouellette (ME)		
	Steven Summerhays (ND)		
Feb. 24	Steven Summerhays (ND)		
	Doug Carr (UML)		
Mar. 3	Jon Gillies (PC)		
Mar. 10	Martin Ouellette (ME)		
Mar. 17	Stephen Johns (ND)		
	Connor Hellebuyck (UML)		

TEAM OF TH	E WEEK
Week	School
Oct. 14	Providence
Oct. 21	Massachusetts
Oct. 28	UMass Lowell
Nov. 4	UMass Lowell
Nov. 11	New Hampshire
Nov. 18	Providence
Nov. 25	UMass Lowell
Dec. 2	Northeastern
Dec. 9	Boston College
Dec. 16	Massachusetts
Dec. 23	Northeastern
Dec. 31	Vermont
Jan. 6	UMass Lowell
Jan. 13	Northeastern
Jan. 20	Merrimack
Jan. 27	Boston College
Feb. 3	New Hampshire
Feb. 10	Vermont
Feb. 17	Boston College
Feb. 24	Vermont
Mar. 3	Notre Dame
Mar. 10	Notre Dame
Mar. 17	Notre Dame
Mar. 24	UMass Lowell
Mar. 31	Boston College

Mar. 24

Mar. 31

Connor Hellebuyck (UML)

Jon Gillies (PC)

2013-14 SEASON SUPERLATIVES

SHUTO	LITE	_			
Date	Goalie	Team	Opponent	Svs	Result
10/11	Steven Summerhays	ND	vs. W. Michigan	22	W, 4-0
10/12	Steven Summerhays	ND	at W. Michigan	22	W, 3-0
10/12	Jon Gillies	PC	vs. Minnesota St.	38	W, 3-0
11/8	Jon Gillies	PC	at Merrimack	23	W, 1-0
11/8	Martin Ouellette	ME	vs. Vermont	23	W, 2-0
11/9	C. DeSmith/J. Regan	UNH	at Massachusetts	23	W, 9-0
11/10	B. Billett/B. Barone	BC	vs. Army	30	W, 11-0
11/14	Connor Hellebuyck	UML	at Penn State	37	W, 4-0
11/15	Martin Ouellette	ME	vs. Boston Univ.	34	W, 7-0
11/15	Casey DeSmith	UNH	at Northeastern	22	W, 3-0
11/15	Steven Summerhays	ND	vs. Merrimack	31	W, 4-0
11/16	Jon Gillies	PC	at Vermont	23	W, 3-0
11/22	Connor Hellebuyck	UML	vs. Notre Dame	40	W, 1-0
11/23	Clay Witt	NU	vs. Merrimack	38	W, 2-0
11/24	Mike Santaguida	MVU	vs. Massachusetts	39	W, 2-0
11/30	Casey DeSmith	UNH UMass	at Colo. College	32 25	W, 3-0 W, 2-0
12/14 12/17	Steve Mastalerz	NU	at Colgate at Vermont	25 44	w, 2-0 W, 3-0
12/17	Clay Witt Brian Billett	BC	vs. Bowling Green	27	W, 5-0
12/28	Martin Ouellette	ME	vs. Princeton	33	W, 3-0 W, 4-0
1/11	Rasmus Tirronen	MC	at Clarkson	34	W. 4-0
1/11	Steven Summerhays	ND	vs. AlaHuntsville	13	W, 5-0
1/24	Clay Witt	NU	at Notre Dame	30	W, 4-0
1/25	Steven Summerhavs	ND	vs. Northeastern	36	W, 3-0
1/31	Thatcher Demko	BC	at Providence	30	W, 2-0
2/1	Connor Hellebuyck	UML	at Merrimack	33	W, 4-0
2/3	Clay Witt	NU	vs. Harvard	27	W, 6-0
2/7	Steve Mastalerz	UMA	at Northeastern	27	W, 3-0
2/15	Steven Summerhays	ND	at Providence	36	W, 3-0
2/21	Thatcher Demko	BC	vs. UMass Lowell	33	W, 3-0
2/21	Steven Summerhays	ND	vs. Boston Univ.	19	W, 2-0
2/22	Summerhays/J. Rogers		vs. Boston Univ.	22	W, 2-0
2/28	Connor Hellebuyck	UML	at Vermont	25	W, 1-0
3/8	Martin Ouellette	ME.	vs. Merrimack	29	W, 2-0
3/14	Casey DeSmith	UNH	vs. Northeastern	27	W, 1-0
3/21	Connor Hellebuyck	UML	vs. Notre Dame	35	W, 4-0
3/22	Connor Hellebuyck	UML	vs. New Hampshire	30	W, 4-0
3/28	Jon Gillies	PC	vs. Quinnipiac	37	W, 4-0

Date	Goalie	Team	Opponent	Svs	Result
10/19	Matt O'Connor	BU	vs. Wisconsin	40	W, 7-3
10/25	Matt O'Connor	BU	at Michigan	42	L, 1-2
11/22	Connor Hellebuyck	UML	vs. Notre Dame	40	W, 1-0
11/23	Matt O'Connor	BU	vs. North Dakota	55	T, 3-3
11/27	Jon Gillies	PC	at Quinnipiac	45	T, 3-3
12/6	Clay Witt	NU	vs. Providence	52	T, 3-3
12/17	Clay Witt	NU	at Vermont	44	W, 3-0
1/11	Clay Witt	NU	vs. UMass Lowell	47	W, 4-1
1/17	Clay Witt	NU	vs. Vermont	46	W, 3-2
1/31	Matt O'Connor	BU	at Massachusetts	46	T, 3-3
2/7	Clay Witt	NU	vs. Massachusetts	45	L, 0-3
2/14	Steven Summerhays	ND	at Providence	47	T, 2-2
2/22	Doug Carr	UML	vs. Boston College	41	T, 2-2
3/1	Casey DeSmith	UNH	at Merrimack	49	W, 5-2

INDIVIDUAL HIGHS

Goals:	3	10 times, 5 in league play (see top of right column)
Assists:	5	Johnny Gaudreau, BC vs. Maine (1/18)
Points:	6	Johnny Gaudreau, BC vs. Denver (3/29)
Point Streak:	31	Johnny Gaudreau, BC (11/1 to 3/15; 29-32-61)
In league play:	20	Johnny Gaudreau, BC (11/1 to 3/1; 18-18-36)
Saves:	55	Matt O'Connor, BU vs. North Dakota (11/23)

TEAM HIGHS

<u> </u>		
Goals:	11	Boston College vs. Army (11/10)
In league play:	9	New Hampshire at Massachusetts (11/9)
Shots on Goal:	61	Vermont vs. Canisius (12/29)
Consecutive Wins:	11	Boston College (1/17 to 2/21)
In league play:	12	Boston College (12/6 to 2/21)
Unbeaten Streak:	19	Boston College (12/6 to 2/22; 17-0-2)
In league play:	13	Boston College (12/6 to 2/22; 12-0-1)

Date	Player	Team	Opponent	Result
10/11	Kevin Roy	NU	vs. AlaHuntsville	W, 9-1
11/9	Grayson Downing	UNH	at Massachusetts	W, 9-0
12/28	Destry Straight	BC	vs. Penn State	W, 8-2
1/4	Matt Willows	UNH	vs. NebOmaha	W, 5-2
1/10	Bryan Rust	ND	vs. AlaHuntsville	W, 7-1
1/18	Kevin Hayes	BC	vs. Maine	W, 7-2
2/7	Bill Arnold	BC	vs. Merrimack	W, 6-1
2/17	Matt Willows	UNH	at Boston Univ.	W, 3-1
2/21	Mario Puskarich	UVM	at Merrimack	W, 4-1
3/16	Kevin Goumas	UNH	vs. Northeastern	W, 5-4
3/29	Johnny Gaudreau	BC	vs. Denver	W, 6-2

OVERTIME GOALS

Date	Player	Team	Opponent	Score
10/25	Niko Rufo	PC	vs. Miami (Ohio)	W, 3-2
10/25	Connor Leen	ME	vs. Massachusetts	W, 3-2
11/2	Derek Arnold	UML	at New Hampshire	W, 3-2
11/2	Adam Gilmour	BC	at Northeastern	W, 4-3
11/22	Matt Willows	UNH	at Providence	W, 3-2
1/7	Braden Pimm	NU	at Providence	W, 2-1
2/28	Joe Houk	UML	at Vermont	W, 1-0
3/1	Vince Hinostroza	ND	at Boston College	W, 2-1
3/15	Mike Szmatula	NU	at New Hampshire	W, 5-4
3/15	Mario Puskarich	UVM	at UMass Lowell	W, 3-2

THE LAST TIME

A player had four goals: Cody Ferriero, NU (12/28/12 at Harvard)

A rookie had a hat trick:

Mario Puskarich, UVM, 2/21/14 at Merrimack

A defenseman had a hat trick:

Conor Allen, UMass (11/11/11 vs Holy Cross)

A goaltender recorded 50 saves:

Clay Witt, NU, 12/6/13 vs. Providence (52 saves)

A team won 10 games in a row: Boston College, 1/17/14 to 2/21/14 (11 games)

In league play: Boston College, 12/6/13 to 2/21/14 (12 games)

A team was unbeaten in 10 straight games:

Boston College, 12/6/13 to 2/22/14 (19 games; 17-0-2)

In league play: Boston College, 12/6/13 to 2/22/14 (13 games; 12-0-1)

A team recorded 50 shots-on-goal:

Providence vs. Connecticut, 2/11/14 (60 shots)

In league play: Providence vs. Northeastern, 12/6/13 (53 shots)

AWARDS 2007 AME THE LOU LAMORIELLO TROPHY AWARDED ANNUALLY TO THE WINNER OF THE HOCKEY EAST CHAMPIONSHIP TOURNAMENT 1985 PROVIDENCE COLLEGE 1987 BOSTON COLLEGE 1989 BOSTON UNIVERSITY 1996 PROVIDENCE COLLEGE MAINE 1986 BOSTON UNIVERSITY EOSTON UNIVERSITY 1988 NORTHEASTERN 1990 BOSTON COLLEGE MAINE

WARRIOR PLAYER OF THE YEAR



This honor is awarded by the head coaches to one player who has demonstrated superior play and leadership for his team. Gaudreau, the nation's leading scorer, had 36 goals and 44 assists for 80 points in 40 games, with 61 of those points coming on his 31-game point streak that ran from November 1 to March 15.

Gaudreau is just the third-ever back-to-back winner of the league's most prestigious individual award, joining Boston College's Greg Brown (1989, 1990) and Boston University's Chris Drury (1997, 1998). He finished his college career with 78 goals and 97 assists for 175 points in 119 games.

BC and UNH players have earned 15 of the last 18 Hockey East Player of the Year honors, with BU's John Curry (2006-07), NU's Brad Thiessen (2008-09) and Maine's Spencer Abbott (2011-12) the only exceptions in that span.



BC's Johnny Gaudreau accepts his second consecutive Player of the Year Award from Warrior's Larry O'Donnell

JOHNNY GAUDREAU • BOSTON COLLEGE

JUNIOR FORWARD: CARNEYS POINT, N.J.

2013-14	GP	G	Α	Р	+/-
Overall	40	36	44	80	+42
Hockey East	20	18	18	36	+18

2013-14 Season Highlights:

- Was college hockey's first player to average two points per game since UNH's Jason Krog in 1998-99 (2.07).
- Was the first player in Hockey East history to record a point in each league game his team played for an entire season.
- Recorded a 31-game point streak from Nov. 1, 2013 to Mar. 15, 2014, with 29 goals and 32 assists for 61 points, tying Paul Kariya's 1992-93 record streak for a Hockey East player in all games.
- 2014 Hobey Baker Award Winner, First-Team All-American, unanimous First-Team Hockey East All-Star, Walter Brown Award Winner, Leonard Fowle Award Winner, and Herb Gallagher Award Winner.

WALTER BROWN AWARD

The Gridlron Club of Greater Boston presents this award to the best American-born college hockey player in New England.

WALTER BROWN AWARD HISTORY

Year	Player, School	Year	Player, School
1985	Tim Army, PC	2000	Mike Mottau, BC
1986	Scott Harlow, BC	2001	Ty Conklin, UNH
1987	Brian Leetch, BC		Brian Gionta, BC
1988	Mike McHugh, ME	2002	Jim Fahey, NU
1990	Greg Brown, BC	2003	Mike Ayers, UNH
1991	Dave Emma, BC	2004	Steve Saviano, UNH
1992	Rob Gaudreau, PC	2006	Chris Collins, BC
1993	Dave Sacco, BU	2007	John Curry, BU
1994	Jacques Joubert, BU	2008	Kevin Regan, UNH
1995	Mike Grier, BU	2009	Matt Gilroy, BU
1996	Jay Pandolfo, BU	2010	Bobby Butler, UNH
1997	Chris Drury, BU	2011	John Muse, BC
1998	Chris Drury, BU	2013	Steven Whitney, BC
1999	Mike Mottau, BC	2014	Johnny Gaudreau, BC
	Mike Omicioli, PC		- ,

PLAYER OF THE YEAR AWARD HISTORY

Season	Player	CI.	Pos.	<u>leam</u>
1984-85	Chris Terreri	Jr.	G	Providence
1985-86	Scott Harlow	Sr.	F	Boston College
1986-87	Brian Leetch	Fr.	D	Boston College
1987-88	Mike McHugh	Sr.	F	Maine
1988-89	Greg Brown	So.	D	Boston College
1989-90	Greg Brown	Jr.	D	Boston College
1990-91	David Emma	Sr.	F	Boston College
1991-92	Scott Pellerin	Sr.	F	Maine
1992-93	Paul Kariya	Fr.	F	Maine
1993-94	Dwayne Roloson	Sr,	G	UMass-Lowell
1994-95	Chris Imes	Sr.	D	Maine
1996-96	Jay Pandolfo	Sr.	F	Boston University
1996-97	Chris Drury	Jr.	F	Boston University
1997-98	Chris Drury	Sr.	F	Boston University
1998-99	Jason Krog	Sr.	F	New Hampshire
1999-00	Ty Conklin	So.	G	New Hampshire
	Mike Mottau	Sr.	D	Boston College
2000-01	Brian Gionta	Sr.	F	Boston College
2001-02	Darren Haydar	Sr.	F	New Hampshire
2002-03	Mike Ayers	Jr.	G	New Hampshire
	Ben Eaves	Jr.	F	Boston College
2003-04	Steve Saviano	Sr.	F	New Hampshire
2004-05	Patrick Eaves	Jr.	F	Boston College
2005-06	Chris Collins	Sr.	F	Boston College
2006-07	John Curry	Sr.	G	Boston University
2007-08	Kevin Regan	Sr.	G	New Hampshire
2008-09	Brad Thiessen	Jr.	G	Northeastern
2009-10	Bobby Butler	Sr.	F	New Hampshire
2010-11	Paul Thompson	Sr.	F	New Hampshire
2011-12	Spencer Abbott	Sr.	F	Maine
2012-13	Johnny Gaudreau	So.	F	Boston College
2013-14	Johnny Gaudreau	Jr.	F	Boston College

PRO AMBITIONS ROOKIE OF THE YEAR

Sponsored by Pro Ambitions Hockey, this award is voted by the head coaches and is given to the first-year player who has shown skill, ability and leadership beyond that expected of a player in his rookie season.

Vermont forward Mario Puskarich is the first Catamount ever to win Hockey East's Rookie of the Year award, and is the highest scoring UVM freshman since the team joined Hockey East in 2005-06. Puskarich's 19 goals were four more than any other freshman in Hockey East, and he ranked tied for second in the nation in rookie scoring at nearly a point per game. He led the conference with an average of 5.05 shots on goal per league game, a full 1.1 shots per game more than any other skater in Hockey East.



MARIO PUSKARICH • VERMONT

FORWARD; FORT WALTON BEACH, FLA.

2013-14	GP	G	Α	Р	+/-
Overall	37	19	17	36	+17
Hockey East	20	13	6	19	+8

2013-14 Season Highlights:

- Named Pro Ambitions Rookie of the Week a league-high five times, and also received monthly honors twice.
- Finished tied for second nationally with seven game-winning goals.
- Eleven of his 19 goals came in the third period or overtime.
- Recorded three goals and an assist in a 4-1 win at Merrimack on Feb. 22, making him the only freshman in Division-I to post a hat trick during the 2013-14 season.



UVM's Mario Puskarich (right) receives the Rookie of the Year Award from Mike Hoffman of Pro Ambitions

ROOKIE OF THE YEAR AWARD HISTORY

Season	Player	Pos	Team
1984-85	Ken Hodge	F	Boston College
1985-86	Scott Young	F	Boston University
	Al Loring	G	Maine
1986-87	Brian Leetch	D	Boston College
1987-88	Mario Thyer	F	Maine
1988-89	Rob Gaudreau	F	Providence College
	Scott Pellerin	F	Maine
1989-90	Scott Cashman	G	Boston University
1990-91	Jeff Levy	G	New Hampshire
1991-92	Craig Darby	F	Providence College
	lan Moran	D	Boston College
1992-93	Paul Kariya	F	Maine
1993-94	Greg Bullock	F	UMass Lowell
1994-95	Mark Mowers	F	New Hampshire
1995-96	Marty Reasoner	F	Boston College
1996-97	Greg Koehler	F	UMass Lowell
1997-98	Brian Gionta	F	Boston College
1998-99	Darren Haydar	F	New Hampshire
1999-00	Rick DiPietro	G	Boston University
2000-01	Chuck Kobasew	F	Boston College
2001-02	Sean Collins	F	New Hampshire
2002-03	Jimmy Howard	G	Maine
2003-04	Michel Léveillé	F	Maine
2004-05	Peter Vetri	G	UMass Lowell
2005-06	Brandon Yip	F	Boston University
2006-07	Teddy Purcell	F	Maine
2007-08	Colin Wilson	F	Boston University
2008-09	Kieran Millan #	G	Boston University
2009-10	Stephane Da Costa #	F	Merrimack College
2010-11	Charlie Coyle	F	Boston University
2011-12	Scott Wilson	F	UMass Lowell
2012-13	Jon Gillies #	G	Providence College
2013-14	Mario Puskarich	F	Vermont

[#] denotes National Rookie of the Year recipient

ALL-ROOKIE TEAM AT A GLANCE

Boston College: 31

Last: Thatcher Demko and Steve Santini (2014)

Boston University: 37

Last: Robbie Baillargeon (2014)

Maine: 26

Last: Dan Sullivan (2011)

Massachusetts: 8

Last: Michael Pereira (2011)

UMass Lowell: 15

Last: Michael Kapla (2014)

Merrimack: 13

Last: Mike Collins (2011)

New Hampshire: 18

Last: Casey DeSmith and Trevor van Riemsdyk (2012)

Northeastern: 21

Last: Mike Szmatula (2014)

Notre Dame: 1

Last: Vince Hinostroza (2014)

Providence: 16

Last: Jon Gillies (2013)

Vermont: 4

Last: Mario Puskarich (2014)

LEN CEGLARSKI SPORTSMANSHIP AWARD

This award, named in honor of retired Boston College Head Coach Len Ceglarski, is given by the league to one player who has consistently demonstrated superior conduct and sportsmanship on the ice. The directors of Hockey East established the Len Ceglarski Sportsmanship Award in 1992. Each school nominates one player. The award is then voted upon by head coaches, sports information directors and league officials.

Providence forward Ross Mauermann was the 2013-14 recipient, playing all 20 league games and taking just four minor penalties. He also led the Friars in scoring, averaging a goal every other game.



Ross Mauermann is just the second Friar to win the Ceglarksi Sportmanship Award

Season Player CI. Pos. **Team** 1991-92 Joe Flanagan Sr. New Hampshire 1992-93 F **UMass Lowell** Shane Henry Jr. Michael Spalla 1993-94 Sr. D **Boston College** 1994-95 Steve Thornton Sr. **Boston University** 1995-96 Todd Hall Sr. D New Hampshire F 1996-97 Steve Kariva So. Maine 1997-98 F Steve Kariya Jr. Maine 1998-99 Sr. F Steve Kariya Maine 1999-00 Cory Larose Maine D 2000-01 Mike Jozefowicz Sr. Northeastern 2001-02 Jon DiSalvatore Jr. F Providence 2002-03 Martin Kariya Sr. Maine New Hampshire 2003-04 Steve Saviano Sr. F 2004-05 Jason Guerriero Sr. F Northeastern Sr. F 2005-06 Danny O'Brien **UMass Lowell** 2006-07 Mike Lundin Sr. D Maine 2007-08 Chris Higgins F **Boston University** Jr.

F

Vermont

Vermont

Providence

Maine

Boston College

Boston University

Sr.

Sr.

Jr.

Sr.

Jr.

CEGLARSKI SPORTSMANSHIP AWARD HISTORY

CHARLES HOLT TEAM SPORTSMANSHIP AWARD

2008-09

2009-10

2010-11

2011-12

2012-13

2013-14

Dean Strong

Ben Smith

Brian Flynn

Chris Connolly

Chris McCarthy

Ross Mauermann

Hockey East proudly recognizes an entire team for its sportsmanlike play with the Charles E. Holt Sportsmanship Award, named after the former University of New Hampshire head coach. This award is given to the team which receives the lowest average penalty minutes per game over the course of regular season Hockey East play. The Team Sportsmanship Award was established by the league's directors in 1992 and was renamed to honor Holt in 1998. The award is presented in the form of a shadow box with etched glass depicting the image of New Hampshire's legendary coach.

HOLT AWARD HISTORY

Season	Team	PMP6
1991-92	Merrimack	14.8
1992-93	Boston College	15.1
1993-94	Northeastern	16.9
1994-95	New Hampshire	14.3
1995-96	New Hampshire	14.6
1996-97	Maine	15.7
1997-98	Maine	15.9
1998-99	Merrimack and UNH	14.9
1999-00	New Hampshire	14.0
2000-01	Maine	14.9
2001-02	Massachusetts	11.8
2002-03	UMass Lowell	10.6
2003-04	Northeastern	10.5
2004-05	Northeastern	12.3
2005-06	Vermont	13.9
2006-07	Massachusetts	10.8
2007-08	UMass Lowell	10.1
2008-09	Providence	10.4
2009-10	New Hampshire	8.8
2010-11	New Hampshire	10.1
2011-12	New Hampshire	10.6
2012-13	New Hampshire	9.5
2013-14	New Hampshire	7.8

In the 2013-14 season, the University of New Hampshire set a Hockey East record by averaging just 7.8 penalty minutes per game and won the Charlie Holt Team Sportsmanship Award for the ninth time, including each of the last five seasons.



Dick Umile accepts UNH's fifth consecutive Charlie Holt Award from Holt's daughter Brenda Mullaney and granddaughter Ashley Mullaney

OTHER AWARDS AND HONORS

OLD TIME HOCKEY BEST DEFENSIVE DEFENSEMAN

LIOCKET DEST	DELEIASIA	E DELEINSEINIUM
Player	CI.	Team
Steve O'Brien	Sr.	New Hampshire
Mike Mottau	Sr.	Boston College
Bobby Allen	Sr.	Boston College
	Sr.	Boston University
Cliff Loya	Sr.	Maine
Andrew Alberts	Jr.	Boston College
Prestin Ryan	Sr.	Maine
Tim Judy	Sr.	Northeastern
Peter Harrold	Sr.	Boston College
Sean Sullivan	Sr.	Boston University
Joe Charlebois	Jr.	New Hampshire
Louis Liotti	Sr.	Northeastern
Justin Braun	Sr.	Massachusetts
Brian Dumoulin	So.	Boston College
Brian Dumoulin	Jr.	Boston College
Patrick Wey	Sr.	Boston College
Josh Manson	Jr.	Northeastern
	Player Steve O'Brien Mike Mottau Bobby Allen Chris Dyment Cliff Loya Andrew Alberts Prestin Ryan Tim Judy Peter Harrold Sean Sullivan Joe Charlebois Louis Liotti Justin Braun Brian Dumoulin Brian Dumoulin Patrick Wey	Steve O'Brien Sr. Mike Mottau Sr. Bobby Allen Sr. Chris Dyment Sr. Cliff Loya Sr. Andrew Alberts Jr. Prestin Ryan Sr. Tim Judy Sr. Peter Harrold Sr. Sean Sullivan Sr. Joe Charlebois Jr. Louis Liotti Sr. Justin Braun Sr. Brian Dumoulin So. Brian Dumoulin Jr. Patrick Wey Sr.



Eric and Chris Magnuson of Old Time Hockey present NU's Josh Manson with the Best Defensive Defenseman Award



GLADIATOR BEST DEFENSIVE FORWARD

GLADIAT	OK DESI DELEMS		URWARD
Season	Player	CI.	<u>Team</u>
1996-97	Travis Dillabough	Sr.	Providence
1997-98	Chris Drury	Sr.	Boston University
1998-99	Doug Nolan	Sr.	UMass-Lowell
1999-00	John Sadowski	Sr.	New Hampshire
2000-01	Mike Lephart	Sr.	Boston College
2001-02	Mike Pandolfo	Sr.	Boston University
2002-03	Mark Mullen	Jr.	Boston University
2003-04	Todd Jackson	Sr.	Maine
2004-05	Preston Callander	Sr.	New Hampshire
2005-06	Brad Zancanaro	Sr.	Boston University
2006-07	Joe Rooney	Sr.	Boston College
2007-08	Matt Greene	Sr.	Boston College
2008-09	Joe Vitale	Sr.	Northeastern
2009-10	Ben Holmstrom	Sr.	UMass-Lowell
2010-11	Tanner House	Sr.	Maine
2011-12	Chris Connolly	Sr.	Boston University
2012-13	Tim Schaller	Sr.	Providence
2013-14	Bill Arnold	Sr.	Boston College
	Ross Mauermann	Jr.	Providence



BC's Bill Arnold was one of two recipents of the 2013-14 Best Defensive Forward award, as presented by Gladiator's Scott Gallon



THREE STARS AWARD

Player	CI.	Pos.	ieam
Brian Gionta	Sr.	F	Boston College
Colin Hemingway	Jr.	F	New Hampshire
Ben Eaves	Jr.	F	Boston College
Joe Exter	Sr.	G	Merrimack
Keni Gibson	Jr.	G	Northeastern
Patrick Eaves	Jr.	F	Boston College
Ryan Shannon	Sr.	F	Boston College
Chris Collins	Sr.	F	Boston College
Cory Schneider	So.	G	Boston College
John Curry	Sr.	G	Boston University
Bryan Ewing	Sr.	F	Boston University
Brad Thiessen	Jr.	G	Northeastern
Bobby Butler	Sr.	F	New Hampshire
Paul Thompson	Sr.	F	New Hampshire
Kieran Millan	Sr.	G	Boston University
John Henrion	Sr.	F	New Hampshire
Martin Ouellette	Jr.	G	Maine
Clay Witt	Jr.	G	Northeastern
	Brian Gionta Colin Hemingway Ben Eaves Joe Exter Keni Gibson Patrick Eaves Ryan Shannon Chris Collins Cory Schneider John Curry Bryan Ewing Brad Thiessen Bobby Butler Paul Thompson Kieran Millan John Henrion Martin Ouellette	Brian Gionta Sr. Colin Hemingway Jr. Ben Eaves Jr. Joe Exter Sr. Keni Gibson Jr. Patrick Eaves Jr. Ryan Shannon Sr. Chris Collins Sr. Cory Schneider So. John Curry Sr. Bryan Ewing Sr. Brad Thiessen Jr. Bobby Butler Sr. Paul Thompson Sr. Kieran Millan Sr. John Henrion Sr. Martin Ouellette Jr.	Brian Gionta Sr. F Colin Hemingway Jr. F Ben Eaves Jr. F Joe Exter Sr. G Keni Gibson Jr. G Patrick Eaves Jr. F Ryan Shannon Sr. F Cory Schneider So. G John Curry Sr. G Bryan Ewing Sr. F Brad Thiessen Jr. G Bobby Butler Sr. F Paul Thompson Sr. F Kieran Millan Sr. G John Henrion Sr. F Martin Ouellette Jr. G

WILLIAM FLYNN TOURNAMENT MVP

This award, named in honor of the former Boston College Athletics Director, is given to the Most Valuable Player in the Hockey East Championship Tournament, as voted by a panel of writers and broadcasters. UMass Lowell's Connor Hellebuyck went 4-1 with a 1.18 GAA, a .960 save percentage and two shutouts in the league tournament. He also became the first Hockey East goaltender to post back-to-back shutouts in the semifinals and championship, notching 65 saves over the course of those two games. Past winners listed on page 41.

TEAM CHAMPIONSHIPS

Hockey East awards team trophies to the regular season champion and to the tournament champion. Boston College clinched the 2013-14 Regular Season title with a 5-3 win at Vermont on Feb. 15, and the Eagles would go on to finish the regular season with a 16-2-2 record in league play. UMass Lowell captured their second-straight Hockey East Tournament Championship on March 22 at the TD Garden with a 4-0 shutout of UNH. Past winners listed on pages 41.

WEEKLY AND MONTHLY AWARDS

During the regular season, the conference staff chooses weekly and monthly honorees with nominations coming from the school's sport information staffs. Recipients of these honors during the 2013-14 season are listed on page 75.

SCORING CHAMPION / GOALTENDING CHAMPION

(league games only)

SQUAD	LOCKER SCORING	CHAI	/IPION	(most points)
Season	Player (Team)		Pos.	G-A-P
1984-85	Tim Army (PC)	Sr.	F	21-39-60
1985-86	Scott Harlow (BC)	Sr.	F	32-35-67
1986-87	Craig Janney (BC)	So.	F	23-51-74
1987-88	David Capuano (ME)	So.	F	25-34-59
1988-89	Tim Sweeney (BC)	Sr.	F	16-32-48
1989-90	David Emma (BC)	Jr.	F	21-23-44
1990-91	David Emma (BC)	Sr.	F	20-31-51
1991-92	Mike Boback (PC)	Sr.	F	14-25-39
1992-93	Paul Kariya (ME)	Fr.	F	15-48-63
1993-94	Mike Pomichter (BU)	Jr.	F	16-17-33
1994-95	Greg Bullock (UML)	So	F	18-29-47
1995-96	Chris Drury (BU)	Jr.	F	22-20-42
1996-97	Chris Drury (BU)	Sr.	F	27-14-41
1997-98	Tom Nolan (UNH)	Sr.	F	11-31-42
	Marty Reasoner (BC)	Jr.	F	17-25-42
1998-99	Jason Krog (UNH)	Sr.	F	20-33-53
1999-00	Cory Larose (ME)	Sr.	F	9-24-33
2000-01	Brian Gionta (BC)	Sr.	F	25-10-35
2001-02	Darren Haydar (UNH)	Sr.	F	15-27-42
2002-03	Ben Eaves (BC)	Jr.	F	14-28-42
2003-04	Ryan Shannon (BC)	Jr.	F	8-19-27
	Tony Voce (BC)	Sr.	F	18-9-27
2004-05	Jason Guerriero (NU)	Sr.	F	11-23-34
2005-06	Chris Collins (BC)	Sr.	F	18-21-39
2006-07	Brian Boyle (BC)	Sr.	F	13-24-37
2007-08	Bryan Ewing (BU)	Sr.	F	13-23-35
2008-09	James Marcou (UM)	So.	F	11-24-35
	Colin Wilson (BU)	So.	F	10-25-35
2009-10	Bobby Butler (UNH)	Sr.	F	21-20-41
	Gustav Nyquist (ME)	So.	F	12-29-41
2010-11	Paul Thompson (UNH)	Sr.	F	13-29-42
2011-12	Spencer Abbott (ME)	Sr.	F	15-23-38
2012-13	Johnny Gaudreau (BC)	So.	F	12-24-36
2013-14	Johnny Gaudreau (BC)	Jr.	F	18-18-36

STOP IT	GOALTENDING CHAI	MPION	(lowest GA	۹)
Season	Player (Team)	CI.	Save%	GAA
1984-85	Chris Terreri (PC)	Jr.	.905	3.49
1985-86	Scott Gordon (BC)	Sr.	.889	3.42
1986-87	Scott King (ME)	Fr.	.897	3.06
1987-88	Scott King (ME)	So.	.902	2.97
1988-89	David Littman (BC)	Sr.	.903	3.04
1989-90	Scott King (ME)	Sr.	.906	2.35
1990-91	Scott LaGrand (BC)	So.	-	3.02
1991-92	Derek Herlofsky (BU)	Fr.	-	2.45
1992-93	Garth Snow (ME)	Sr.	.924	2.01
1993-94	Derek Herlofsky (BU)	Jr.	.915	2.27
1994-95	Blair Allison (ME)	Jr.	.883	2.72
1995-96	Tom Noble (BU)	So.	.895	2.89
1996-97	Michel Larocque (BU)	So.	.903	2.57
1997-98	Michel Larocque (BU)	Jr.	.929	1.74
1998-99	Ty Conklin (UNH)	Jr.	.926	1.64
1999-00	Scott Clemmensen (BC)	Jr.	.918	1.98
2000-01	Ty Conklin (UNH)	Sr.	.930	1.83
2001-02	Mike Ayers (UNH)	Jr.	.938	1.79
2002-03	Matti Kaltiainen (BC)	So.	-	2.20
2003-04	Jimmy Howard (ME)	So.	.953	1.15
2004-05	Matti Kaltiainen (BC)	Sr.	.921	1.81
2005-06	Cory Schneider (BC)	So.	.932	1.96
2006-07	John Curry (BU)	Sr.	.934	1.85
2007-08	Kevin Regan (UNH)	Sr.	.940	1.83
2008-09	Brad Thiessen (NU)	Jr.	.932	2.09
2009-10	Carter Hutton (UML)	Sr.	.920	2.35
2010-11	John Muse (BC)	Sr.	.933	1.84
2011-12	Parker Milner (BC)	Jr.	.928	1.85





Fr.

Fr.

.948

.948

1.38

1.35

Connor Hellebuyck (UML)

Thatcher Demko (BC)



Boston College's Johnny Gaudreau accepts the Scoring Champion Award from Tiffany Omicioli of Squad Locker



BC's Thatcher Demko accepts the Goaltending award from Stop It Goaltending's Steve Silverthorn

2012-13

2013-14

HOCKEY EAST ALL-STARS

The Hockey East All-Star teams spotlight the best talents that each position and each season has to offer. Selected by a vote of the league's 11 head coaches, the All-Stars are often just as strong in character as they are in skill.

BOSTON COLLEGE (75) Andrew Alberts (2004, 2005) Bobby Allen (2000, 2001) Barry Almeida (2012) Cam Atkinson (2010, 2011) Blake Bellefeuille (2000) Brian Boyle (2006, 2007) Brock Bradford (2009) Doug Brown (1985, 1986) Greg Brown (1989*, 1990*) Chris Collins (2006*) Ted Crowley (1991) Brian Dumoulin (2011, 2012) Ben Eaves (2002, 2003*) Patrick Eaves (2004, 2005*) Bob Emery (1986) David Emma ('89, '90, '91*) Jeff Farkas (2000)
J.D. Forrest (2003)
Johnny Gaudreau (2013*, 2014*)
Nathan Gerbe (2007, 2008)
Brian Gibbons (2010, 2011)
Brian Gionta ('98!, '99, '00, '01*)
Scott Gordon (1986) Scott Gordon (1986) Peter Harrold (2006) Scott Harlow (1985, 1986*) Kevin Hayes (2014) Steve Heinze (1990) David Hymovitz (1996) Craig Janney (1987) Matti Kaltiainen (2004) Chuck Kobasew (2001!) Chris Kreider (2012) Krys Kolanos (2001) Scott LaGrand (1991) Brian Leetch (1987*!) David Littman (1988, 1989) Michael Matheson (2014) Mike Mottau ('98, '99, '00*) John Muse (2011) Marty Reasoner (1997, 1998) Corv Schneider (2006) Ryan Shannon (2004, 2005) Dan Shea (1987, 1988) Michael Spalla (1994) Kevin Stevens (1987) Reviil Stevens (1987) Bob Sweeney (1985) Tim Sweeney (1989) Tony Voce (2002, 2004) Patrick Wey (2013)

C C

BOSTON UNIVERSITY (66) Tony Amonte (1991) Pat Aufiero (2000) Rich Brennan (1994) Scott Cashman (1990!) Adam Clendening (2012) Colby Cohen (2010) Jon Coleman (1996, 1997) John Curry ('05, '06, '07*)
Tom Dion (1992) Rick DiPietro (2000!) Rick DiPietro (2000!) Clark Donatelli (1986) Chris Drury ('96, '97*, '98*) Chris Dyment (2000, 2002) Bryan Ewing (2008) Matt Gilroy ('07, '08, '09) Mike Grier (1995) Derek Herlofsky (1994) Jacques Joubert (1994) Chris Kelleher (1998) Mike Kelfer (1988, 1989) Michel Larocque (1998, 1999) Kaj Linna (1993, 1995) Pete MacArthur ('06, '07, '08) Shawn McEachern (1990, 1991) Freddy Meyer (2003) Kieran Millan (2009!, 2011) Bryan Miller (2005) Tom Noble (1997) Garrett Noonan (2012) Chris O'Sullivan (1995) Kevin O'Sullivan (1992, 1993) Jay Pandolfo (1996*) Tom Poti (1998) David Quinn (1986) Evan Rodrigues (2013) David Sacco (1992, 1993) Kevin Shattenkirk (2009) Scott Shaunessy (1985, 1986) Dan Spang (2006) Sean Sullivan (2007) Terry Taillefer (1986) David Warsofsky (2011)

MAINE (58) Spencer Abbott (2012*) Blair Allison (1995, 1996) Bob Beers (1989) Ben Bishop (2008) Keith Carney (1990, 1991) David Capuano (1988, 1989) Jack Capuano (1987, 1988) David Cullen (1999) Joey Diamond (2012) Niko Dimitrakos (2002) Jeff Dimmen (2010) Mike Dunham (1993) Brian Flynn (2012) Mike Golden (1988) Jimmy Howard (2004) Ben Hutton (2014) Todd Jackson (2004) Chris Imes ('92, '93, '95*) Martin Kariya (2003) Paul Kariya (1993*!) Steve Kariya (1999) Scott King ('88, '89, '90) Cory Larose (2000) Mike Latendresse (1994) Lucas Lawson (2003) Michel Léveillé (2006, 2007) Tim Lovell (1996) Mike Lundin (2007) Jason Mansoff (1997) Mike McHugh (1988*) Peter Metcalf (2002) Jim Montgomery ('91, '92, '93) Greg Moore (2006)

Colin Wilson (2009)

MAINE (cont.)
Mike Morrison (2002)
Francis Nault (2003)
Gustav Nyquist (2010, 2011)
Scott Pellerin (1992*)
Jean-Yves Roy (1991, 1992)
Prestin Ryan (2004)
Colin Shields (2004)
Devin Shore (2014)
Garth Snow (1992, 1993)
Josh Soares (2007)
Jeff Tory (1995!, 1996)
Josh Van Dyk (2011)
Eric Weinrich (1987)

MASSACHUSETTS (9) Justin Braun (2009, 2010) Marvin Degon (2006) Mike Kostka (2008) James Marcou (2009, 2010) Thomas Pöck (2003, 2004) Jon Quick (2007)

UMASS-LOWELL (30) Paul Ames (1985, 1987) Greg Bullock (1994, 1995) Anthony Cappelletti (1999) Doug Carr (2012) Dave Delfino (1987) Jeremy Dehner (2010) Maury Edwards (2009) Kory Falite (2008) Ron Hainsey (2001) Connor Hellebuyck (2013, 2014) Shane Henry (1993, 1994) Carter Hutton (2010) Ed McGrane (2002, 2003) Jon Morris (1987) Mike Murray (1993) Mike Nicholishen (1997, 1998) Joseph Pendenza (2013) Mark Richards (1992) Dwayne Roloson (1994*) Chad Ruhwedel (2013) Christian Sbrocca (1996) Carl Valimont (1988) Ben Walter (2005) Riley Wetmore (2013)

MERRIMACK (10)
Anthony Aquino (2001)
Joe Cannata (2012)
Mike Collins (2013)
Stephane Da Costa (2011)
Joe Exter (2003)
Jordan Heywood (2013)
Martin Legault (1995, 1997)
Bryan Schmidt (2005)
Rejean Stringer (1999)

NEW HAMPSHIRE (49) Mike Ayers (2002, 2003*) Derek Bekar (1998) Bobby Butler (2010 Eric Boguniecki (1997) Sean Collins (2005) Ty Conklin ('99!, '00*, '01) Rob Donovan (1993) Jayme Filipowicz (1999) Brad Flaishans (2008) Eric Flinton (1995) Matt Fornataro (2008) Brian Foster (2010) Lanny Gare (2003) Kevin Goumas (2014) Todd Hall (1996) Darren Haydar ('99!, '00, '02*) Colin Hemingway (2002, 2003) Blake Kessel (2010, 2011) Eric Knodel (2014) Jason Krog ('97, '98, '99*) Jeff Levy (1991!)

NEW HAMPSHIRE (cont.)
Scott Malone (1994)
Mark Mowers ('96, '97, '98)
Chris Murray (2007)
Tim Murray (1997)
Mike Radja (2008)
Kevin Regan (2008*)
Steve Saviano (2004*)
Mike Souza (2000)
Trevor Smith (2007)
Garrett Stafford (2002)
Craig Switzer (2008)
Paul Thompson (2011*)
James van Riemsdyk (2009)
Trevor van Riemsdyk (2013)
Daniel Winnik (2006)
Brian Yandle (2005, 2006)

NORTHEASTERN (35) J.F. Aube (1994) Jim Averill (1985) Francois Bouchard (1994) Dave Buda (1989) Rob Cowie ('89, '90, '91) Brian Dowd (1988) Jim Fahey (2001, 2002) Paul Fitzsimmons (1986) Keni Gibson (2005) Ryan Ginand (2009) Jason Guerriero (2005) Jay Heinbuck (1986) Rod Isbister (1985) Claude Lodin (1986, 1988) Wade MacLeod (2011) Josh Manson (2014) Dan McGillis (1995, 1996) Harry Mews (1989, 1990) Mike Morris (2005) David O'Brien (1988) Bruce Racine (1985!, 1987) Marc Robitaille (1998) Kevin Roy (2014) Jordon Shields (1995) Mike Taylor (1994) Brad Thiessen (2009*) Joe Vitale (2008) Clay Witt (2014)

NOTRE DAME (1) Stephen Johns (2014)

PROVIDENCE (23) Tim Army (1985) Rick Bennett (1990) Mike Boback (1990, 1992) Gord Cruickshank (1986, 1987) Dan Dennis (1996) Rob Gaudreau (1991, 1992) Jon Gillies (2013) Jim Hughes (1989) Shaun Kane (1991) Matt Libby (2001) Mike Omicioli (1999) Chad Quenneville (1995) Devin Řask (2001) Nolan Schaefer (2001) Jeff Serowik (1990) Peter Taglianetti (1985) Matt Taormina (2008) Chris Terreri (1985* Stephen Wood (2003, 2004)

VERMONT (2) Chris McCarthy (2014) Viktor Stålberg (2009)

* – Player of the Year ! – Rookie of the Year



Steven Whitney (2013)

Brian Gionta is the only player ever to be named a Hockey East All-Star in each of his four seasons

BAUER / BOB KULLEN COACH OF THE YEAR

This award is given in the name of the late Bob Kullen, who served as head coach of the UNH Wildcats. The award goes to the head coach who is considered to have demonstrated the highest number of significant accomplishments over the course of the season as voted by the conference's head coaches.

BC's Jerry York was chosen as the recipient of the Bob Kullen Coach of the Year Award for the third time in 2013-14. College hockey's all-time winningest coach once again steered his Eagles to the regular season title, his seventh in 20 seasons behind the BC bench. The Eagles didn't lose a game in December, January or February, stringing together a 19-game unbeaten streak (17-0-2). Boston College also appeared in their fifth-consecutive NCAA Tournament and the team advanced to its 11th Frozen Four in the last 17 years.



Boston College Head Coach Jerry York accepts his third Bob Kullen Award from Bauer's Paul Healy

SPENCER T. PENROSE AWARD

The American Hockey Coaches Association (AHCA) annually selects the NCAA Division-I Coach of the Year and presents him with the Penrose Award. The trophy is named in memory of Spencer T. Penrose, the man whose fortune in gold and copper built the famous Broadmoor Hotel and athletic complex in Colorado Springs, the site of the first 10 NCAA hockey championships.

UMass Lowell's Norm Bazin became the seventh Hockey East coach to win the nation's highest college hockey coaching honor when he was chosen by his peers in 2012-13, just his second season behind the bench of his alma mater.

PENROSE AWARD HISTORY (Hockey East winners)

Season	Coach	Team
1985	Len Ceglarski	Boston College
1995	Shawn Walsh	Maine
1996	Bruce Crowder	UMass Lowell
1999	Dick Umile	New Hampshire
2002	Tim Whitehead	Maine
2009	Jack Parker	Boston University
2013	Norm Bazin	UMass Lowell

Pre-1985 winners with ties to Hockey East:

1966, 1973	Len Ceglarski	Boston College
1982	Fern Flaman	Northeastern
1969, 1974, 1979	Charlie Holt	New Hampshire
1975, 1978	Jack Parker	Boston University
1977	Jerry York	Clarkson

COACH OF THE YEAR AWARD HISTORY

Season	Coach	Team
1984-85	Len Ceglarski	Boston College
1985-86	Jack Parker	Boston University
1986-87	Bill Riley, Jr.	Lowell
1987-88	Shawn Walsh	Maine
1988-89	Fern Flaman	Northeastern
1989-90	Shawn Walsh	Maine
1990-91	Dick Umile	New Hampshire
1991-92	Jack Parker	Boston University
1992-93	Shawn Walsh	Maine
1993-94	Bruce Crowder	UMass Lowell
1994-95	Shawn Walsh	Maine
1995-96	Bruce Crowder	UMass Lowell
1996-97	Dick Umile	New Hampshire
1997-98	Bruce Crowder	Northeastern
1998-99	Dick Umile	New Hampshire
1999-00	Jack Parker	Boston University
2000-01	Paul Pooley	Providence
2001-02	Dick Umile	New Hampshire
2002-03	Don Cahoon	Massachusetts
2003-04	Jerry York	Boston College
2004-05	Jack Parker	Boston University
2005-06	Jack Parker	Boston University
2006-07 2007-08	Dick Umile Kevin Sneddon	New Hampshire Vermont
2007-08		Northeastern
2008-09	Greg Cronin Mark Dennehy	Merrimack
2009-10	Dick Umile	New Hampshire
2010-11	Jerry York	Boston College
2010-11	Norm Bazin	UMass Lowell
2011-12	Norm Bazin	UMass Lowell
2012-13	Jerry York	Boston College
201314	Jon's Tork	Doston Conces

CLARK HODDER AWARD

Each spring, the New England Hockey Writers Association select a Division-I Coach of the Year Award for New England schools. The award, named after former Harvard University head coach Clark Hodder, has been dominated in recent years by Hockey East head coaches, who have won 26 of the 28 presented since the league's inaugural season of 1984-85.

HODDER AWARD HISTORY (Hockey East winners)						
Coach	Team	Seasons				
Jack Parker	Boston University	(86, (00, (05, (06 ((78, (84)				
Dick Umile	New Hampshire	'91, '99, '02, '08				
Shawn Walsh	Maine	'88, '93, '95				
Bruce Crowder	UMass-Lowell	1994, 1996				
Don Cahoon	Massachusetts	2003, 2007				
Mark Dennehy	Merrimack	2010, 2011				
Ron Anderson	Merrimack	1997				
Norm Bazin	UMass-Lowell	2012				
Len Ceglarski	Boston College	1985 (and 1973)				
Greg Cronin	Northeastern	2009				
Bob Kullen	New Hampshire	1990				
Mike McShane	Providence	1989				
Paul Pooley	Providence	2001				
Bill Riley, Jr.	Lowell	1987				
Jerry York	Boston College	2004, 2014				
Other pre-1985	Other pre-1985 winners with ties to Hockey East:					
Fern Flaman	Northeastern	1982				
Charlie Holt	New Hampshire	1977, 1979				

1980

Providence

Lou Lamoriello

WINNINGEST COACHES

With repeated success at three different program's BC's Jerry York is the all-time NCAA wins leader, and is closing in on 1000 victories. Jack Parker is third on the all-time list but leads Hockey East in all-time league wins with 421. Parker's retirement in the summer of 2013 means UNH head coach Dick Umile is now the active leader with 334 league wins heading into the 2014-15 season, but York

isn't far behind at 291.







Jerry York

Jack Parker

Dick Umile

ALL-TIME WIN LEADERS

Rk.	Coach	School(s)	Years	Wins	Losses	Ties	Win%	Avg.
1.	Jerry York	Clarkson/BGSU/Boston College	42	963	577	102	.618	22.9
2.	Ron Mason	LSSU/BGSU/Michigan St.	36	924	380	83	.696	25.7
3.	Jack Parker	Boston University	40	894	475	115	.641	22.3
4.	Rick Comley	LSSU/NMU/Michigan St.	38	783	615	110	.556	20.6
5.	Red Berenson	Michigan	30	788	384	84	.661	26.3
6	l en Ceglarski	Clarkson/Boston College	34	672	341	36	658	197

ACTIVE WIN PERCENTAGE LEADERS

7 10 1	INC AAIIA I CIVOCI	TIAGE ELAPLING					
Rk.	Coach	Current School	Seasons	Wins	Losses	Tie	Win%
1.	Jeff Jackson	Notre Dame	15	390	177	60	.670
2.	Red Berenson	Michigan	30	788	384	84	.661
3.	Dave Hakstol	North Dakota	10	260	133	40	.647
4.	Don Lucia	Minnesota	27	651	344	94	.641
5.	Dick Umile	New Hampshire	24	541	294	95	.633
6.	Dean Blais	Nebraska-Ömaha	15	353	201	51	.626
7.	Mike Schafer	Cornell	19	364	208	71	.621
8.	Jerry York	Boston College	42	963	577	102	.618
	Wayne Wilson	RIT	15	279	163	49	.618
10.	Keith Allain	Yale	8	155	95	24	.609

		East Win Leaders							Reg.	Tourney
Rk.	Coach	School(s)	Seasons	<u>Years</u>	W_	L	T	Pct.	<u>Titles</u>	<u>Titles</u>
1.	Jack Parker	Boston University	1984-2013	29	421	234	88	.626	8	/
2.	Dick Umile	New Hampshire	1990-present	24	334	175	81	.635	8	2
3.	Jerry York	Boston College	1994-present	20	291	155	61	.634	7	9
4.	Shawn Walsh	Maine	1984-2001	17	226	154	33	.586	3	4
5.	Tim Whitehead	UMass-Lowell, Maine	1996-present	16	191	170	44	.526	0	1
6.	Len Ceglarski	Boston College	1984-1992	9	140	64	11	.677	6	2
7.	Bruce Crowder	UML, Northeastern	1991-2005	14	125	166	42	.438	0	0
8.	Paul Pooley	Providence	1994-2005	10	108	123	33	.472	0	1
9.	Don Cahoon	Massachusetts	2000-2012	12	107	171	32	.397	0	0
10.	Blaise MacDonald	UMass Lowell	2001-2011	10	95	130	33	.432	0	0
11.	Mike McShane	Providence	1985-1994	9	89	114	23	.445	0	0
12.	Kevin Sneddon	Vermont	2005-present	8	86	109	41	.451	0	0
13.	Mark Dennehy	Merrimack	2005-present	8	74	134	28	.373	0	0
14.	Fernie Flaman	Northeastern	1984-1989	5	66	74	12	.474	0	1
15.	Greg Cronin	Maine, Northeastern	1996, 2005-11	6	63	73	26	.463	0	0
16.	Bill Riley, Jr.	Lowell	1984-1991	7	62	122	10	.345	0	0
17.	Ron Anderson	Merrimack	1989-1998	9	56	140	11	.297	0	0
18.	Tim Army	Providence	2005-2011	6	47	88	27	.373	0	0
19.	Norm Bazin	UMass Lowell	2011-present	3	44	24	6	.635	1	2
20.	Ben Smith	Northeastern	1991-1996	5	40	60	17	.415	0	0
	Chris Serino	Merrimack	1998-2005	7	40	105	23	.307	0	0
22.	Nate Leaman	Providence	2011-present	3	34	29	11	.547	0	0
23.	Joe Mallen	Massachusetts	1994-2000	6	30	100	14	.257	0	0
24.	Jim Madigan	Northeastern	2011-present	3	24	40	10	.392	0	0
25.	Bob Kullen	New Hampshire	1986-1990	4	22	50	7	.323	0	0
26.	Charlie Holt	New Hampshire	1984-1986	2	17	48	3	.272	0	0
27.	Steve Stirling	Providence	1984-1985	1	15	14	5	.514	0	1
28.	John Micheletto	Massachusetts	2012-present	2	13	29	5	.330	Ö	Ō
	Steve Cedorchuk	Boston College	1992-1994	2	13	27	8	.354	Ō	0
30.	Don McKenney	Northeastern	1989-1991	2	12	26	4	.333	Ö	Ô
31.	Red Gendron	Maine	2013-present	ī	9	8	3	.525	Ŏ	Ŏ
	Jeff Jackson	Notre Dame	2013-present	ī	9	9	2	.500	Ŏ	Ŏ
33.	Dave O'Connor	New Hampshire	1987-1988	ī	6	18	2	.269	Ö	0
34.	David Quinn	Boston University	2013-present	i	Š	12	3	.325	ŏ	ŏ

2013-14 ALL-ACADEMIC TEAM

At the conclusion of each season, Hockey East announces its annual All-Academic team, honoring the league's top students among its student-athletes. A league-record 109 were named to the league's 2013-14 All-Academic Team. Each achieved a grade point average of 3.0 or better in each of the two academic periods during which he was actively competing.

Junior defenseman Oleg Yevenko (Minsk, Belarus) of the University of Massachusetts and freshman forward Hampus Gustafsson (Ljungby, Sweden) of Merrimack College shared the prestigious honor as Hockey East's Top Scholar-Athlete, each with a perfect 4.0 GPA for the season. A total of 11 players reached "Distinguished Scholar" status this season, having qualified for the All-Academic team in each of four seasons of varsity play. Fifteen others are three-time honorees. Gustaffson was the best of a league-leading 19 All-Academic qualifiers from Merrimack.

Aiken, Joe (Notre Dame, F) Arnold, Bill (Boston College, F) ***

Bahe, Ben (Merrimack, F) **
Baxandall, Brennan (Massachusetts, D)
Behling, Brooks (Providence, F) **
Bly, Rhett (Merrimack, F) ***
Brown, Cam (Maine, F)
Brown, Patrick (Boston College, F) +

Campbell, Brady (Maine, F)
Campbell, Evan (UMass Lowell, F)
Camper, Jay (New Hampshire, F) ***
Cerretani, Andrew (Maine, F) **
Chapie, Adam (UMass Lowell, F)
Christie, Brian (Merrimack, F)
Cleland, Matias (New Hampshire, D)
Colantone, Michael (UMass Lowell, F) **
Collins, Mike (Merrimack, F)
Costello, Jeff (Notre Dame, F)
Cronin, Matt (Merrimack, D) **

DeAngelo, Peter (Massachusetts, F) *** DeCenzo, Anthony (Vermont, F) + DeSmith, Casey (New Hampshire, G)

Ellis, Brendan (Merrimack, D)

Feeley, Pat (Vermont, G) Forgione, Tom (Vermont, F) Francis, Robert (UMass Lowell, F)

Gallacher, Ben (Massachusetts, D)
Gambardella, Joe (UMass Lowell, F)
Gaudreault, Maxim (New Hampshire, F) **
Gerths, David (Notre Dame, F)
Gordon, Nick (UMass Lowell, F) **
Gould, Quinn (Merrimack, F) ***
Gracel, Branden (Massachusetts, F) **
Gustafsson, Hampus (Merrimack, F)
(Hockey East Top Scholar-Athlete) 4.00

Hanley, Joel (Massachusetts, D) **
Hedges, Dalen (Northeastern, F)
Hellebuyck, Connor (UMass Lowell, G) **
Heywood, Jordan (Merrimack, D) +
Higgins, Stu (Maine, F)
Hoffman, Brody (Vermont, G) **
Holmstrom, Josh (UMass Lowell, F) +
Houk, Joe (UMass Lowell, D)
Hussar, Justin (Merrimack, F) **

Jamieson, Michael (Northeastern, F)

Kamrass, Zack (UMass Lowell, D) ***
Kapla, Michael (UMass Lowell, D)
Katunar, Chad (Notre Dame, G)
Knodel, Eric (New Hampshire, D) **
Kolomatis, Dan (Merrimack, D)

Lashyn, Jonathan (Merrimack, D) Lawrence, Dillon (Boston University, F) Leen, Connor (Maine, F) *** Lenz, H.T. (Vermont, F) +

MacDonald, Collin (New Hampshire, F) **
MacGregor, Patrick (Boston University, D)
MacLeod, Isaac (Boston College, D) +
Maniccia, Chris (UMass Lowell, F)
Mansfield, Justin (Merrimack, F/D) ***
Manson, Josh (Northeastern, D) **
Markison, Colin (Vermont, F) **
McCarthy, Chris (Vermont, F) **
McCarthy, Tom (Merrimack, D) +
McGrath, Ryan (UMass Lowell, F)
Merchant, Will (Maine, F) *
Moccia, Anthony (Boston University, G) ***
Morgan, Brian (Maine, F) *
Mountain, Kyle (Vermont, F) **
Myers, Josh (Merrimack, F)

O'Connor, Brice (Maine, D) +

Paliotta, Michael (Vermont, D) **
Pantalone, Joe (Merrimack, G)
Pendenza, Joseph (UMass Lowell, F) ***
Pereira, Michael (Massachusetts, F) ***

Quast, Harry (New Hampshire, D) **

Randall, Ryan (New Hampshire, D) ***
Regan, Jamie (New Hampshire, G) **
Renouf, Dan (Maine, D)
Riley, Conor (Maine, F/D) **
Robertson, Sean (Merrimack, D) **
Rodrigues, Evan (Boston University, F)
Ronan, Matt (Boston University, F/D) **
Rust, Bryan (Notre Dame, F)
Rutt, Jacob (Maine, D) **
Ryan, Andy (Notre Dame, D)

Schneider, Peter (Notre Dame, F)
Schurhamer, Eric (Maine, D)
Scotti, Vinny (Merrimack, F) **
Senkbeil, Dan (Vermont, D)
Shamanski, Steven (Providence, D) +
Shea, Colin (Massachusetts, D) **
Shore, Devin (Maine, F) **
Silengo, Jeff (New Hampshire, F) ***
Sit, Mike (Boston College, F) ***
Smith, Kyle (New Hampshire, F) **
Stack, Evan (Massachusetts, F) **
Stevens, John (Northeastern, D)
Stone, Zak (Northeastern, F)
Swavely, Jon (Maine, F) +
Swavely, Steven (Maine, F) **

Thompson, Shayne (UMass Lowell, F) + Thrush, Casey (New Hampshire, F) ** Tirronen, Rasmus (Merrimack, G) Turk, Jonathan (Vermont, F) **

van Riemsdyk, Trevor (New Hampshire, D) *** Vatrano, Frank (Massachusetts, F) Voran, Mike (Notre Dame, F)

Wakaluk, Alex (Massachusetts, G) White, Matt (Vermont, F) ** Williams, Kyle (Maine, D) **

Yevenko, Oleg (Massachusetts, D) *** (Hockey East Top Scholar-Athlete) 4.00

Zink, Dylan (UMass Lowell, D)

- ** two-time honoree
- * * * three-time honoree
- + "Distinguished Scholar" 3.0 GPA in each semester over four varsity seasons

2013-14 Hockey East Academic All-Star Team (Top GPA by Position)

- G: Alex Wakaluk, Massachusetts (3.92)
- D: Oleg Yevenko, Massachusetts (4.00)
- D: Eric Schurhamer, Maine (3.96)
- D: Trevor van Riemsdyk, New Hampshire (3.96)
- F: Hampus Gustafsson, Merrimack (4.00)
- F: Vinny Scotti, Merrimack (3.96)
- F: Evan Stack, Massachusetts (3.97)

ALL-TIME DISTINGUISHED SCHOLARS

Distinguished Scholars have proven their merit and dedication by being named to the All-Academic Team in each of four seasons played.

Player	School	Years Years	Player	School	Years
Ben Albertson	UVM	2009-13	Jordan Heywood	MC	2010-14
Andy Balysky	PC	2008-12	Josh Holmstrom	UML	2010-14
Michael Barkley	Maine	1988-92	Tanner House	Maine	2007-11
Rob Beck	MC	1993-97	Todd Jackson	Maine	2000-04
Marc Beran	BC	1989-93	Tom Johnson	MC	1993-97
Andrew Braithwaite	MC	2006-10	Mark Kane	PC	1995-99
Patrick Brown	BC	2010-14	Martin Kariya	Maine	1999-03
Craig Brown	UML	1996-00	Casey Kesselring	MC	1994-98
Josh Burrows	UVM	2007-11	Brad Klyn	NU	1993-97
David Busch	UNH	1998-02	Mike Kostka	UMass	2004-08
John Campbell	UML	1996-00	Jason Krog	UNH	1995-99
Scott Campbell	UML	2007-11	Kyle Laughlin	PC	2005-09
Denis Chisholm	NU	2005-09	Sebastien Laplante	NU	1989-93
Mark Cornforth	MC	1991-95	Martin Laroche	MC	1994-98
Greg Costa	NU	2006-10	Michael Lecomte	UMass	2007-11
Scott Crowder	UMass	2005-09	Michel Léveillé	Maine	2004-07
Anthony DeCenzo	UVM	2010-14	H.T. Lenz	PC	2010-14
Jason DeLuca	UML	2007-11	Matt Libby	PC	1997-01
Jeff Dimmen	Maine	2007-11	Craig Lindsay	UML	1993-97
Brooks Dyroff	BC	2009-13	Mike Lundin	Maine	2004-07
Ben Eaves	BC	2000-04	Sean MacDonald	NU	1997-01
Arik Engbrecht	NU	1998-02	Kyle MacKinnon	PC	2007-11
Quentin Fendelet	MC	1990-94	Isaac MacLeod	BC	2010-14
Brad Flaishans	UNH	2004-08	Nate Maineyers	PC	2002-06
Ryan Flanigan	MC	2008-12	Greg Manz	UNH	2007-11
Thomas Fortney	UNH	2005-09	Matt Marshall	UVM	2008-12
Cole Gendreau	PC	1997-01	Tom McCarthy	MC	2010-14
Matt Germain	PC	2007-11	Mike McLaughlin	NU	2008-12
Joe Gray	MC	1997-01	Aaron Moore	NU	2004-07
Dave Gunderson	PC	1996-00	Nick Monroe	UML	2005-09
Chris Hahn	ME	2005-09	Bryan Mountain	NU	2009-13
Jeremy Hall	UML	2004-07	Jared Mudryk	NU	2001-05
Derek Herlofsky	BU	1991-95	Mark Nemec	Maine	2009-13

Player	School	Years
Martin Nolet	UMass	2006-10
Brice O'Connor	Maine	2010-14
Chad Onufrechuk	UNH	1995-99
Scott Pavelski	UNH	2009-13
Tomas Persson	NU	1992-96
Kris Porter	MC	1995-99
Guy Ragault	MC	1989-93
Travis Ramsey	Maine	2004-08
Rob Rassey	NU	2005-09
Kenny Rausch	BU	1991-95
Bobby Robins	UML	2002-06
J.C. Robitaille	MC	2006-10
Mark Roebothan	UML	2005-09
Dan Ronan	BU	1995-99
Ryan Ruikka	BU	2008-13
Steven Shamanski	PC	2010-14
Gray Shaneberger	Maine	1999-03
Brent Shepheard	Maine	2004-07
Dan Shermerhorn	Maine	1993-97
Ben Smith	BC	2006-10
Lucas Smith	Maine	1999-03
Toni Söderholm	UMass	1998-02
Ryan Sullivan	MC	2004-07
Jon Swavely	Maine	2010-14
Michael Taylor	NU	1990-94
Jason Tejchma	UML	2004-07
Shayne Thompson	UML	2010-14
Peter Trovato	UMass	2001-05
Eric Turgeon	Maine	1997-01
A.J. Walker	BC	1999-03
Brett Watson	UMass	2006-10
Paul Worthington	UML	2006-10

ALL-TIME TOP SCHOLAR ATHLETES

Top Scholar Athletes achieved the highest cumulative grade point average of all Hockey East players in a given season.

Season	Player	GPA	Season	Player	GPA
1991-92	Quentin Fendelet (MC)	3.84	2006-07	Andrew Brathwaite (MC)	4.00
1992-93	Quentin Fendelet (MC)	3.81		Ryan Sullivan (MC)	4.00
1993-94	Quentin Fendelet (MC)	3.88	2007-08	Brad Flaishans (UNH)	4.00
1994-95	Ryan Sandholm (UML)	3.76		Chris Hahn (Maine)	4.00
1995-96	Tomas Persson (NU)	3.92		Frank Stegnar (UML)	4.00
1996-97	Shawn Ferullo (BU)	3.91	2008-09	Andrew Brathwaite (MC)	4.00
1997-98	Sean MacDonald (NU)	3.95		Frank Stegnar (UML)	4.00
1998-99	Sean MacDonald (NU)	3.92	2009-10	Andrew Brathwaite (MC)	4.00
1999-00	Dmitri Vasiliev (UMass)	4.00	2010-11	Jeff Dimmen (Maine)	4.00
2000-01	Gray Shaneberger (Maine)	3.82		Dan Sullivan (Maine)	4.00
2001-02	Lucas Smith (MC)	3.95	2011-12	Andy Balysky (PC)	4.00
2002-03	David Breen (MC)	3.91		Ryan Flanigan (MC)	4.00
2003-04	Frank Doyle (Maine)	3.86		Mike McLaughlin (NU)	4.00
2004-05	Ryan Sullivan (MC)	3.97	2012-13	Devin Shore (Maine)	4.00
2005-06	Brad Flaishans (UNH)	3.95		Kyle Williams (Maine)	4.00
	Ryan Sullivan (MC)	3.95	2013-14	Hampus Gustafsson (MC)	4.00
				Oleg Yvenko (UMass)	4.00


THE HOBEY BAKER MEMORIAL AWARD

Initiated in 1981 the Hobey Baker Award is named in honor of Hobey Baker, a hockey and football superstar and above-average student at Princeton from 1910 to 1914, who died during service in World War I. It is presented annually to the most outstanding college hockey player in the United States.

David Emma of Boston College was Hockey East's first Hobey Baker recipient in 1991. An outstanding rookie named Paul Kariya captured the award while leading his Maine team to a NCAA title in 1993 after fellow Black Bear Scott Pellerin had collected the prestigious trophy in 1992, giving the eight-year-old league three consecutive winners.

After a four-year hiatus, Hockey East commenced its second string of winners when BU's Chris Drury was named college hockey's most dominant player in 1998. New Hampshire's Jason Krog added the trophy to his case in 1999 and BC's Mike Mottau completed Hockey East's second trifecta (and sixth winner in 10 years) when he stepped up to the medal stand in April of 2000. Three-time finalist Gionta fell just short of making it four winners in a row for Hockey East when he finished runner-up to Michigan State's Ryan Miller in 2001.

Each year since 2002, the top 10 finalists have been narrowed down to the final three, the "Hobey Hat Trick". Hockey East has an active run of seven consecutive seasons with at least one Hobey Hat Trick representative, with 10 total in that span. In 2009, Hockey East swept the Hat Trick honor with BU blueliner Matt Gilroy besting two leaguemates to claim the award. Last year, BC's Johnny Gaudreau became the league's first-ever two-time Hobey Hat Trick finalist, and eighth-ever winner.




David Emma, BC - 1991




Scott Pellerin, ME – 1992




Paul Kariya, ME - 1993



Chris Drury, BU - 1998



Jason Krog, UNH - 1999



Mike Mottau, BC - 2000



Matt Gilroy, BU - 2009



Johnny Gaudreau, BC - 2014

HOCKEY EAST HOBEY BAKER AWARD FINALISTS

1992 Scott Pellerin, Maine

1985	Tim Army, PC
1986	Scott Harlow, BC
	Chris Terreri, PC
1987	John Cullen, BU
	Craig Janney, BC
	Brian Leetch, BC
1988	David Capuano, Maine
	Mike Golden, Maine
1989	Greg Brown, BC
	David Capuano, Maine
	Tim Sweeney, BC
1990	Rick Bennett, PC
	Greg Brown, BC
	David Emma, BC
1991	David Emma, BC
	Shawn McEachern, BU
	Jean-Yves Roy, Maine

	Rob Gaudreau, PC
	Jean-Yves Roy, Maine
1993	Paul Kariya, Maine
	Jim Montgomery, Maine
	David Sacco, BU
1994	Dwayne Roloson, UML
1995	Greg Bullock, UML
	Chris Imes, Maine
	Mike Grier, BU
1996	Chris Drury, BU
	Jay Pandolfo, BU
1997	Chris Drury, BU
1998	Chris Drury, BU
	Jason Krog, UNH
	Mark Mowers, UNH
	•

1000	Justin Hog, Olin
	Brian Gionta, BC
	Steve Kariya, Maine
	Michel Larocque, BU
2000	Mike Mottau, BC
	Ty Conklin, UNH
	Jeff Farkas, BC
	Brian Gionta, BC
2001	Ty Conklin, UNH
	Brian Gionta, BC
2002	Jim Fahey, NU
	Darren Haydar, UNH #
2003	Ben Eaves, BC
2004	Thomas Pöck, UMass
	Steve Saviano, UNH
	Tony Voce, BC
2005	Patrick Eaves, BC
2006	Chris Collins, BC #
	Greg Moore, Maine
	- ,
	2001 2002 2003 2004 2005

1999 Jason Krog, UNH

Winners in **bold**# "Hobey Hat Trick" Finalist (Fst. 2002)

obey Hat Ir	ick" finalist (Est. 2002)
2007	John Curry, BU
2008	Nathan Gerbe, BC #
	Kevin Regan, UNH
2009	Matt Gilroy, BU #
	Viktor Stålberg, UVM
	Brad Thiessen, NU #
	Colin Wilson, BU #
2010	Bobby Butler, UNH #
	Gustav Nyquist, Maine #
2011	Cam Atkinson, BC #
	Gustav Nyquist, Maine
	Paul Thompson, UNH
2012	Spencer Abbott, Maine #
	Brian Dumoulin, BC
2013	Johnny Gaudreau, BC #
2014	Johnny Guadreau, BC #
	Kevin Hayes, BC

THE HOCKEY HUMANITARIAN AWARD

Arguably the highest individual honor in the sport of college ice hockey, the Hockey Humanitarian Award bridges the gender gap between the men's and women's game and any perceived talent gap between divisions. Annually presented to the athlete that best demonstrates the highest qualities of humanity, the award has become a symbol for everything that is right with college athletics, and it is an honor just to be nominated for the award, or to be selected as one of the five annual finalists.

First given to Boston University's J.P. McKersie in 1996, the prestigious award was claimed in back-to-back seasons by Hockey East athletes in 2003-04 (Northeastern goaltender Chanda Gunn) and 2004-05 (Boston College defenseman Sarah Carlson.) A total of six Hockey East players have received the award, most recently Boston College's Brooks Dyroff in 2011, and has had nine other award finalists, including two last season.



BC's Brooks Dyroff was the sixth Hockey East player to win the prestigious Hockey Humanitarian Award

HOCKEY HUMANITARIAN FINALISTS (winners in bold)

1996-97	J.P. McKersie, Boston University
1999-00	Jim Leger, Maine
	Craig Brown, UMass Lowell
2002-03	Chanda Gunn, Northeastern
2003-04	Chanda Gunn, Northeastern
	Patrick Foley, New Hampshire
2004-05	Sarah Carlson, Boston College
	Peter Trovato, Massachusetts
2005-06	Janelle Armitage, Connecticut
	Jaime Sifers, Vermont
2007-08	Missy Elumba, Northeastern
2008-09	Missy Elumba, Northeastern
2010-11	Brooks Dyroff, Boston College
2013-14	Joe Rogers, Notre Dame
	Danielle Rancourt, Vermont

MISSION STATEMENT

In an era of ever-increasing ego display, when so many of today's athletes are sending the wrong message to our children and when success often seems measured solely by dollar signs and contract signings, it is time to call attention to individuals who embody all that is, and can be, right with sport. While the media often seem preoccupied with the antics of players after the whistle or outside the game - all the while decrying the absence of better role models for our youth - the Hockey Humanitarians want to put sports, and all of its participants, in the proper perspective. And, while team games, by definition, encompass both teamwork and the contributions of the individual to the success of the group as a whole, we want to acknowledge the accomplishments of personal character, scholarship, and the giving of oneself off the ice to the larger community as well. The Humanitarian Award is meant to be seen as a true measure of a person's worth, not just as an athlete, but as someone who embodies those values that merit our recognition.

It is our hope that in some small way such a display will have a positive influence on future generations of hockey players. We feel an obligation to help our children find the proper balance as they confront deciding who their role models are and what values they should embrace in this increasingly complex world. Our foundation believes there are Humanitarians to be found in programs everywhere and that it is time for many in the media to reconsider their focus on the frequently destructive and selfish behavior of those athletes who often receive too much of our attention. We feel that the great majority of us share the values represented by The Humanitarian Award and that the time has come for this message to be more widely disseminated.

AHCA / CCM HOCKEY ALL-AMERICANS

Bold type indicates First-Team

Hockey East placed six players (three First-Team, three Second-Team) on All-America teams in 2013-14. Hobey Baker winner Johnny Gaudreau was joined by BC linemate Kevin Hayes and UML goalie Connor Hellebuyck on the First Team, while Maine teammates Devin Shore and Ben Hutton, along with Eagle defenseman Michael Matheson, were named to the Second Team. In 2003-04, the league set a record with 11 of the 12 Eastern All-Americans coming from Hockey East. The CCM Hockey All-American Teams are selected by the American Hockey Coaches Association. A total of 204 All-Americans (98 First-Team, 106 Second-Team) have played in the 30-year history of the league.

or the league.									
1984-85			1992-93			2000-01		2007-08	
Tim Army	PC	F	Mike Dunham	ME	G	Bobby Allen	BC D	Nathan Gerbe	BC F
Chris Terreri		Ġ	Chris Imes	ME		Ty Conklin	UNH G	Matt Gilroy	BU D
Jim Averill	NÜ		Paul Kariya	ME		Brian Gionta	BC F	Mike Radja	UNH F
Doug Brown	BC	F	David Sacco	BU	F	Carl Corazzini	BU F	Kevin Regan	UNH G
Bob Sweeney	BC	F	Cal Ingraham	ME	F	Ron Hainsey	UML D	Bryan Ewing	BU F
Peter Taglianetti	PC	D	Kaj Linna	BU	D	Krys Kolanos	BC F	Matt Fornataro	UNH F
S			Jim Montgomery	ME	F	Devin Rask	PC F	Brad Flaishans	UNH D
1985-86			3			Nolan Schaefer	PC G	Pete MacArthur	BU F
Scott Harlow	BC		1993-94						
Doug Brown	BC	F	Mike Pomichter	BU		2001-02		2008-09	
John Cullen	BU		Dwayne Roloson	UML		Jim Fahey	NU D	Matt Gilroy	BU D
Clark Donatelli	BU	F	Rich Brennan	BU		Darren Haydar	UNH F	Viktor Stålberg	UVM F
Jay Octeau	BU	D	Shane Henry	UML	F	Colin Hemingway	UNH F	Brad Thiessen	NU G
Chris Terreri	PC	G	Jacques Joubert	BU		Niko Dimitrakos	ME F	Colin Wilson	BU F
			J.P. McKersie	BU		Chris Dyment	BU D	Maury Edwards	UML D
1986-87	-	_	Chad Quenneville	PC	F	Ben Eaves	BC F	James Marcou	UM F
Craig Janney	BC		1004.05			Peter Metcalf	ME D	Kevin Shattenkirk	BU D
Brian Leetch	BC		1994-95		^	2002.02		2000 10	
Bruce Racine	NU		Blair Allison	ME		2002-03	BC F	2009-10	UNH F
Jon Morris	UL	F F	Greg Bullock	UML		Ben Eaves	BU D	Bobby Butler	
Kevin Stevens	BC		Mike Grier	BU ME		Freddy Meyer		Colby Cohen	BU D ME F
Eric Weinrich	ME	D	Chris Imes	BU		Mike Ayers	UNH G	Gustav Nyquist	UM D
1987-88			Kaj Linna Chris O'Sullivan	BU		J.D. Forrest Lanny Gare	BC D UNH F	Justin Braun Brian Foster	UNH G
David Capuano	ME	_	Chad Quenneville		F	Colin Hemingway	UNH F	Blake Kessel	UNH D
Jack Capuano	ME		Jeff Tory	ME		Colli Herringway	OINII	Diake Nessei	UNIT
Bruce Racine	NU		Jen fory	IVIL	D	2003-04	ı	2010-11	
Gord Cruickshank	PC	F	1995-96			Andrew Alberts	BC D	Cam Atkinson	BC F
Brian Dowd	NÜ	Ď	Dan McGillis	NU	D	Thomas Pöck	UM D	Brian Dumoulin	BC D
Mike Golden	ME	F	Jay Pandolfo	BU		Steve Saviano	UNH F	Blake Kessel	UNH D
Mike McHugh	ME		Jeff Torv	ME	-	Tony Voce	BC F	Paul Thompson	UNH F
		•	Jon Coleman	BU		Patrick Eaves	BC F	Stephane Da Costa	MC F
1988-89			Chris Drury	BÜ		Jimmy Howard	ME G	John Muse	BC G
Greg Brown	BC	D				Todd Jackson	ME F	Gustav Nyguist	ME F
David Capuano	ME		1996-97			Prestin Ryan	ME D	3.4.	
Bob Beers	ME	D	Jon Coleman	BU	D	Ryan Shannon	BC F	2011-12	
Rick Bennett	PC	F	Chris Drury	BU	F	Colin Shields	ME F	Spencer Abbott	ME F
David Littman	BC	G	Chris Kelleher	BU	D	Stephen Wood	PC D	Brian Dumoulin	BC D
Tim Sweeney	BC	F	Jason Krog	UNH				Barry Almeida	BC F
			Tim Murray	UNH	D	2004-05		Joe Cannata	MC G
1989-90						Andrew Alberts	BC D		
Greg Brown	BC		1997-98		_	Sean Collins	UNH F	2012-13	
Rob Cowie	NU		Chris Drury	BU		Patrick Eaves	BC F	Johnny Gaudreau	BC F
David Emma	BC		Mark Mowers	UNH		Jason Guerriero	NU F	Chad Ruhwedel	UML D
Steve Heinze	BC		Marty Reasoner	BC		Ryan Shannon	BC F	Trevor van Riemsdyk	
Keith Carney	ME		Tom Poti	BU		Brian Yandle	UNH D	Steven Whitney	BC F
Jean-Yves Roy	ME	ŀ	Marc Robitaille	NU		2005 00		Mike Collins	MC F
1000.01			Brian Gionta		F	2005-06 Chris Collins		Jon Gillies	PC G
1990-91 Keith Carney	ME	ь	Chris Kelleher	BU BC	D D		BC F	2013-14	
David Emma	BC	F	Mike Mottau 1998-99		D	Peter Harrold Greg Moore	BC D ME F		BC F
Shawn McEachern	BU	F	David Cullen	ME	D	Dan Spang	BU D	Johnny Gaudreau Kevin Haves	BC F
Jean-Yves Roy	ME	F	Brian Gionta	BC		Cory Schneider	BC G	Connor Hellebuyck	UML G
Peter Ahola	BU	D	Steve Kariya	ME		Brian Boyle	BC G	Ben Hutton	ME D
Ted Crowley	BC	Ď	Jason Krog	UNH		John Curry	BU G	Michael Matheson	BC D
Jeff Levy	UNH		Mike Mottau	BC		Michel Léveillé	ME F	Devin Shore	ME F
Jim Montgomery	ME		Jayme Filipowicz	UNH		Brian Yandle	UNH D	_ 0 00.0	
		•	Michel Larocque	BU		2.14.1.14.1410	J D		
1991-92			Rejean Stringer	MC	F	2006-07	,		
Scott Pellerin	ME	F	-)			Brian Boyle	BC F	EE	
Jean-Yves Roy	ME		1999-200	0		John Curry	BU G		
David Sacco	BU	F	Jeff Farkas	BC		Michel Léveillé	ME F		
Damania Amadaa	LINIL		Drian Cianta	DC	_	Mott Cilrov	DII D		

Matt Gilroy

Jon Quick

Trevor Smith

Sean Sullivan

BU D

UMA G

UNH F

BU D

BC

UNH G

BU

ME

BC D

D

UNH F

BU D

PC

Domenic Amodeo

Tom Dion

Rob Gaudreau

Scott LaGrand

Brian Gionta

Mike Mottau

Chris Dyment

Cory Larose

Ty Conklin



HOCKEY EAST IN THE NCAA TOURNAMENT

TEAMS CHOSEN BY CONFERENCE (1985-2014)

Western Collegiate Hockey Association	101
Hockey East Association	96
Central Collegiate Hockey Association (thru 2013)	90
ECAC Hockey League	65
Other Conferences and Independents	33



Hockey East Appearances in the NCAA Tournament (1985-2014)

School	App.	Last	Frozen 4	Runner-up	Titles	Record
Boston College	21	2014	13	5	4 ('01, '08, '10, '12	2) 41-23-0
Boston University	17	2012	8	3	2 (1995, 2009)	23-19-0
Maine	18	2012	11	3	2 (1993, 1999)	30-20-0
Massachusetts	1	2007	0	0	0	1-1-0
UMass Lowell	6	2014	1	0	0	6-6-1
Merrimack	1	2011	0	0	0	0-1-0
New Hampshire	18	2013	4	2	0	14-18-0
Northeastern	3	2009	0	0	0	1-3-0
Notre Dame	1	2014	0	0	0	0-1-0
Providence	6	2014	1	1	0	7-10-0
Vermont	3	2014	1	0	0	2-3-0
Total Hockey East	96	2014	39	13	8	125-104-1

Hockey East Programs All-Time in the Division-I NCAA Tournament (1948-2014)

School	App.	Last	Frozen 4	Runner-up	Titles	Record
Boston College	33	2014	24	6	5 ('49, '01, '08, '10, '12)	47-40-0
Boston University	32	2012	21	5	5 ('71, '72, '78, '95, '09)	38-33-0
Connecticut	0	_	_	_	_	_
Maine	18	2012	11	3	2 ('93, '99)	30-20-0
Massachusetts	1	2007	0	0	0	1-1-0
UMass Lowell	6	2014	1	0	0	6-6-1
Merrimack	2	2011	0	0	0	2-3-0
New Hampshire	22	2013	7	2	0	15-25-0
Northeastern	4	2009	0	0	0	3-4-1
Notre Dame	7	2014	2	1	0	6-7-0
Providence	10	2014	3	1	0	10-16-0
Vermont	6	2014	2	0	0	3-7-0

HOCKEY EAST IN THE NCAA TOURNAMENT

BY THE NUMBERS

Seasons: 30

NCAA Bids: 96 (3.2 per year)

Championships: 8

1993 - University of Maine 1995 - Boston University 1999 - University of Maine 2001 - Boston College 2008 - Boston College 2009 - Boston University 2010 - Boston College 2012 - Boston College

Runners-up: 13

Total number of Frozen Four representatives: 39

Overall Record: 125-105-1 First Round: 47-34-1 Second Round: 48-38 Semifinals: 21-18

Championship Game: 8-13 (Consolation Game: 1-2)

Hockey East Regular Season Champions (33 Total):

(title was shared in 94-95, 96-97 and 02-03)

- Overall Record in NCAA Tournament: 51-34
- 17 qualified for the Frozen Four
- 10 advanced to the NCAA Championship Game
- Five won the NCAA title

Hockey East Tournament Champions (30 Total):

- Overall Record in NCAA Tournament: 60-26
- 21 qualified for the Frozen Four
- 16 advanced to the NCAA Championship Game
- Seven won the NCAA title

Hockey East Combined Champions (15 Total):

(won both regular season and tournament)

- Overall Record in NCAA Tournament: 32-12
- 11 qualified for the Frozen Four
- Eight advanced to the NCAA Championship Game
- Five won the NCAA title

REGIONALS

• Since regional tournament play began in 1992, 29 of the 46 teams that have advanced to the Frozen Four from the eastern regional tournaments have been from Hockey East. 14 Hockey East teams have been sent to the western regionals in the same span, but only two of those have advanced to the Frozen Four.

FROZEN FOUR

• Over the last 17 seasons, Hockey East has boasted 24 of the 68 Frozen Four qualifiers, the most of any conference. By comparison:


Hockey East: 24 WCHA: 19 CCHA: 15 ECAC: 6

• At least two Hockey East teams have qualified for the Frozen Four in 13 of the conference's 30 previous seasons, dominating the competition in that span. By comparison:

Hockey East: 13 times WCHA: Six times CCHA: Six times ECACHL: Two times

CHAMPIONSHIP GAME

- At least one Hockey East team has appeared in the National Championship Game in 14 of the last 18 years. Hockey East was represented by at least one team in the NCAA championship game in each of eight straight years from 1997 to 2004. That is the most consecutive appearances in the title game by any conference since the inception of Hockey East in 1984-85. Hockey East has boasted 19 of the 42 teams that have advanced to the championship game since 1993.
- On two occasions, 1995 and 1999, the NCAA championship game featured two Hockey East squads. The only two other occurrences of this since the inception of Hockey East in 1984-85 were once each by the WCHA (in 2005) and ECAC (in 2013).
- A Hockey East team has won the NCAA championship game in four of the last seven seasons.



1992-93 Maine Black Bears

No.	Player	CI. F	os.	<u>Hometown</u>
1	Mike Dunham	Jr.	G	Endwell, N.Y.
2 3 4 5 6	Andy Silverman	So.	D	Beverly, Mass.
3	Matt Martin	Jr.	D	Hamden, Conn.
4	Chris Imes	Jr.	D	Birchdale, Minn.
5	Jack Rodrigue	So.	D	Nashua, N.H.
	Jason Weinrich	Jr.	D	Gardiner, Maine
9	Paul Kariya	Fr.	F	No. Vancouver, B.C.
10	Mike Latendresse	So.	F	Montreal, Que.
11	Dan Murphy	Sr.	D	Hamden, Conn.
12	Wayne Conlan	So.	F	West Haven, Conn.
13	Dave MacIsaac	So.	D	Arlington, Mass.
14	Dave LaCouture	Sr.	F	Natick, Mass.
15	Peter Ferraro	Fr.	F	Sound Beach, N.Y.
16	Patrice Tardif	Jr.	F	St. Methode, Que.
17	Chris Ferraro	Fr.	F	Sound Beach, N.Y.
18	Eric Fenton	Sr.	F	So. Portland, Maine
19	Jim Montgomery (C)		F	Montreal, Que.
20	Brad Purdie	Fr.	F	Ormeaux, Que.
22	Kent Salfi	Sr.	F	Clifton Park, N.Y.
24	Lee Saunders	Jr.	D	Fernie, B.C.
25	Justin Tomberlin	Jr.	F	Coleraine, Minn.
26	Chuck Texiera	Jr.	F	Easton, Mass.
27	Martin Mercier	Sr.	F	Lachine, Que.
30	Garth Snow	Sr.	G	Wrentham, Mass.
31	Cal Ingraham	Jr.	F	Georgetown, Mass.
33	Greg Hirsch	Fr.	G	Chelmsford, Mass.
36	Jamie Thompson	Fr.	F	Wayland, Mass.

Head Coach: Assistant Coaches: Shawn Walsh Red Gendron Grant Standbrook

1993 NCAA CHAMPIONSHIP GAME April 3, 1993 • Bradley Center • Milwaukee, Wis.

	1	2	3	<u> </u>
Maine	2	0	3	5
Lake Superior State	1	3	0	4

First Period:

Maine – Patrice Tardif (Latendresse), 0:03 Maine – Chris Ferraro (Imes, P. Ferraro), 7:10 LSSU – Mike Bachusz (Angelelli, Ness), 17:02

Second Period:

LSSU – Clayton Beddoes (unassisted), 7:01 (PP) LSSU – John Hendry (Beddoes), 15:46

LSSU – Wayne Strachan (Hullett), 18:42

Third Period:

Maine – Jim Montgomery (Kariya), 4:19 Maine – Jim Montgomery (Imes, Kariya), 7:40 Maine – Jim Montgomery (Kariya), 8:54 (PP)

Shots on Goal: Saves:

Maine – 11-10-8 – 29 Maine – Dunham 12, Snow 8 LSSU – 6-10-8 – 24 LSSU – Blaine Lacher 24

Penalties: Maine 5-10; LSSU 6-12

Power Plays: Maine 1 for 3; LSSU 1 for 2

Most Outstanding Player: Jim Montgomery (Maine)



1994-95 Boston University Terriers

1.0	1334-33 DOSTON UNIVERSITY TERRIERS					
	. Player	CI. I	Pos.	<u>Hometown</u>		
2	Kaj Linna	Sr.	D	Helsinki, Finland		
3	Chris O'Sullivan	So.	F	Dorchester, Mass.		
4	Chris Kelleher	Fr.	D	Dedham, Mass.		
4 5 7	Doug Wood	Jr.	D	Sudbury, Mass.		
7	Rich Brennan	Sr.	D	Guilderland, N.Y.		
8	Bill Pierce	So.	F	Burlington, Mass.		
9	Shawn Bates	So.	F	Medford, Mass.		
10	Peter Donatelli	Fr.	F	No. Providence, R.I.		
11	Bob Lachance	Jr.	F	Bristol, Conn.		
12	Mike Grier	So.	F	Holliston, Mass.		
14	John Hynes	Fr.	F	Warwick, R.I.		
15	Mike Sylvia	Fr.	F	Newton, Mass.		
16	Kenny Rausch	Sr.	F	Danbury, Conn.		
17	Jay Pandolfo	Jr.	F	Burlington, Mass.		
18	Chris Drury	Fr.	F	Fairfield, Conn.		
19	Steve Thornton	Sr.	F	Gloucester, Ont.		
20	Jeff Kealty	Fr.	D	Framingham, Mass.		
21	Mike Prendergast	Sr.	F	So. Boston, Mass.		
22	Matt Wright	So.	F	Belmont, Mass.		
24	Jacques Joubert (C)	Sr.	F	South Bend, Ind.		
26	Jon Coleman	So.	D	Canton, Mass.		
27	Shane Johnson	So.	D	Brandon, Man.		
	Tom Noble	Fr.	G	Hanover, Mass.		
35		Sr.	G	Minneapolis, Minn.		

Head Coach: Assistant Coaches: Jack Parker Bill Berglund Mike Eruzione Blaise MacDonald

1995 NCAA CHAMPIONSHIP GAME

April 1, 1995 • Providence Civic Center • Providence, R.I.

	1	2	3	<u> </u>
Boston University	1	2	3	6
Maine	0	1	1	2

First Period:

BU - Steve Thornton (unassisted), 14:57 (PP)

Second Period:

BU – Chris O'Sullivan (Thornton, Grier), 7:27 BU – Jacques Joubert (Linna, Prendergast), 9:15 (PP) Maine – Tim Lovell (Frenette, Thompson), 14:51

Third Period:

Maine – Trevor Roenick (Rodrigue, Tory), 0:31 (PP) BU – Mike Sylvia (Bates, Pandolfo), 5:23

BU - Chris O'Sullivan (Brennan, Grier), 8:30 (PP)

BU – Bob Lachance (Thornton), 18:47 (SH)

Shots on Goal: Saves:

BU – 11-14-14 – 39 BU – Tom Noble 21 Maine – 9-5-9 – 23 Maine – Blair Allison 33

Penalties: BU 10-20; Maine 6-12 **Power Plays:** BU 3 for 4; Maine 1 for 8

Most Outstanding Player: Chris O'Sullivan (BU)



1998-99 Maine Black Bears

No.	Player	CI.	Pos.	<u>Hometown</u>
2	Eric Turgeon	Fr.	D	Augusta, Maine
3	Doug Janik	Fr.	D	Agawam, Mass.
4	Peter Metcalf	Fr.	D	Pembroke, Mass.
5	Robert Ek	Jr.	D	Lulea, Sweden
7	Adam Tate	So.		Kanata, Ont.
10	Tuomo Jaaskelainen	So.	F	Helsinki, Finland
11	Jason Vitorino (C)	Sr.	F	Brookline, Mass.
12	Ben Guite	Jr.	F	Montreal, Que.
13	Marcus Gustafsson	Sr.	F	Knivsta, Sweden
15	Niko Dimitrakos	Fr.	F	Somerville, Mass.
16	Dan Kerluke	So.	F	Brampton, Ont.
17	Bobby Stewart (C)	Sr.	F	Ft. McMurray, Alb.
18	Steve Kariya (C)	Sr.		No. Vancouver, B.C
21	Matthias Trattnig	So.		Graz, Austria
24	Jim Leger	Jr.	F	Saugus, Mass.
25	David Cullen (C)	Sr.	D	St. Catharines, Ont
26	A.J. Begg	Fr.	F	Vancouver, B.C.
27	Ed Wood	Fr.	F	Thompson, Man.
29	Anders Lundback	So.	F	Lulea, Sweden
30	Mike Morrison	Fr.	G	Exeter, N.H.
31	Brendan Walsh	Jr.	F	Dorchester, Mass.
32	Magnus Lundback	So.		Lulea, Sweden
33	Alfie Michaud	Jr.		Selkirk, Man.
37	Barrett Heisten	Fr.	F	Anchorage, Alaska
39	Cory Larose	So.	F	Campbellton, N.B.

Head Coach: Assistant Coaches: Shawn Walsh Nate Leaman Gene Reilly Grant Standbrook

1999 NCAA CHAMPIONSHIP GAMEApril 3, 1999 • Arrowhead Pond • Anaheim, Calif.

	1	2	3	OT	<u> </u>
Maine	1	1	0	1	3
New Hampshire	0	1	1	0	2

First Period:

Maine – Ben Guite (Vitorino, Kerluke), 15:47 (PP)

Second Period:

Maine – Niko Dimitrakos (Cullen, Metcalf), 4:10 UNH – Darren Haydar (Souza, Conklin), 15:58

Third Period:

UNH – Mike Souza (Krog, Haydar), 3:33

Overtime:

Maine - Marcus Gustafsson (Larose), 10:50


Shots on Goal: Saves:

Maine – 12-11-7-9 – 36 Maine – Alfie Michaud 46 UNH – 16-19-8-5 – 48 UNH – Ty Conklin 36

Penalties: Maine 8-16; UNH 9-26

Power Plays: Maine 1 for 7; UNH 0 for 7

Most Outstanding Player: Alfie Michaud (Maine)



2000-01 BOSTON COLLEGE FACIES

20	2000-01 D OSTON COLLEGE EAGLES					
No.	Player	CI. I	os.	<u>Hometown</u>		
1	Tim Kelleher	So.	G	Belmont, Mass.		
2	Bobby Allen	Sr.	D	Hull, Mass.		
4	Brooks Orpik	Jr.	D	East Amherst, N.Y.		
5	Bill Cass	So.	D	Hingham, Mass.		
5 6 7	Marty Hughes	Sr.	F	Hicksville, N.Y.		
	Rob Scuderi	Sr.	D	Bethpage, N.Y.		
8	Anthony D'Arpino	So.	D	Johnston, R.I.		
10	Jeff Giuliano	Jr.	F	Nashua, N.H.		
11	Krys Kolanos	So.	F	Calgary, Alb.		
12	Brian Gionta (C)	Sr.	F	Rochester, N.Y.		
13	Tony Voce	Fr.	F	Philadelphia, Pa.		
14	Ty Hennes	Fr.	F	Kent, Wash.		
15	Ales Dolinar	Jr.	F	East Northport, N.Y.		
17	A.J. Walker	So.	F	Faribault, Minn.		
18	Mark McLennan	Sr.	F	Kanata, Ont.		
19	Chuck Kobasew	Fr.	F	Osoyoos, B.C.		
20	Joe Schuman	Fr.	D	Bloomington, Minn.		
22	Ben Eaves	Fr.	F	Faribault, Minn.		
23	J.D. Forrest	Fr.	D	Auburn, N.Y.		
24	Brett Peterson	Fr.	D	Northborough, Mass.		
25	Justin Dziama	Fr.	F	Natick, Mass.		
27	Mike Lephart	Sr.	F	Niskayuna, N.Y.		
28	Dan Sullivan	Sr.	D	So. Windsor, Conn.		
29	Tom Egan	So.	G	Rye, N.Y.		
30	Scott Clemmensen	Sr.	G	Urbandale, Iowa		

Head Coach: Assistant Coaches: Jerry York Mike Cavanaugh Jim Logue Scott Paluch

2001 NCAA CHAMPIONSHIP GAME April 7, 2001 • Pepsi Arena • Albany, NY

	1	2	3	OT	F
Boston College	0	2	0	1	3
North Dakota	0	0	2	0	2

First Period:

No scoring

Second Period:

BC - Chuck Kobasew (Giuliano), 5:26 (PP) BC - Mike Lephart (Forrest, Allen), 8:50

Third Period:

UND – Tim Skarperud (Roche, Lundbohm), 16:18 (PP) UND - Wes Dorey (Schneekloth, Lundbohm), 19:24

Overtime:

BC - Krys Kolanos (Voce, Kobasew), 4:43

Shots on Goal: Saves:

BC - Scott Clemmensen 35 BC - 9-12-7-3 - 31 UND - 9-9-16-3 - 37 UND – Karl Goehring 28

Penalties: BC 7-14; UND 7-14

Power Plays: BC 1 for 7; UND 1 for 7

Most Outstanding Player: Chuck Kobasew (BC)



2007-08 Boston College Eagles

No.	Player	CI.	Pos.	Hometown
1	John Muse	Fr.	G	East Falmouth, Mass.
2	Anthony Aiello	Jr.	D	Braintree, Mass.
4	Mike Brennan (C)	Sr.	D	Smithtown, N.Y.
5	Tim Filangieri	Jr.	D	Islip Terrace, N.Y.
6	Tim Kunes	Jr.	D	Huntington, N.Y.
7	Carl Sneep	So.	D	Nisswa, Minn.
9	Nathan Gerbe	Jr.	F	Oxford, Mich.
10	Ryan Hayes	Fr.	F	Syracuse, N.Y.
11	Joe Adams	Sr.	F	Wayzata, Minn.
12	Ben Smith	So.	F	Avon, Conn.
13	Pat Gannon	Sr.	F	Arlington, Mass.
14	Matt Greene (A)	Sr.	F	Plymouth, Mass.
15	Joe Whitney	Fr.	F	Reading, Mass.
17	Brian Gibbons	Fr.	F	Braintree, Mass.
18	Kyle Kucharski	Jr.	F	Saugus, Mass.
19	Brock Bradford	Jr.	F	Burnaby, B.C.
20	Joseph Ehiorobo	So.	F	Farmingdale, Maine
21	Benn Ferriero	Jr.	F	Essex, Mass.
22	Dan Bertram (A)	Sr.	F	Calgary, Alb.
24	Matt Lombardi	So.	F	Milton, Mass.
25	Matt Price	So.	F	Milton, Ont.
26	Nick Petrecki	Fr.	D	Clifton Park, N.Y.
27	Andrew Orpik	Jr.	F	East Amherst, N.Y.
28	Corey Griffin	So.	F	Hingham, Mass.
29	Alex Kremer	So.	G	Darien, Conn.
30	Andrew Margolin	Fr.	G	Mahwah, N.J.

Head Coach: Associate Head Coach: Assistant Coaches: Jerry York Mike Cavanaugh Greg Brown Jim Logue

2008 NCAA CHAMPIONSHIP GAMEApril 12, 2008 • Pepsi Center • Denver, Colo.

	1	2	3	<u> </u>
Boston College	0	3	1	4
Notre Dame	0	1	0	1

First Period:

No Goals

Second Period:

BC - Nathan Gerbe (Gibbons, Smith), 2:23 BC - Nathan Gerbe (Smith, Bertram), 5:37 BC - Joe Whitney (Gerbe, Ferriero), 8:11 ND - Kevin Deeth (Lawson, Cole), 9:07

Third Period:


BC - Ben Smith (Gerbe, Gibbons), 5:31

Shots on Goal:	Saves:
BC - 7-11-5 - 23	BC - John Muse 20
ND - 5-8-8 - 21	ND - Jordan Pearce 19

Penalties: BC 8-16; ND 5-10

Power Plays: BC 2 for 5; ND 0 for 8

Most Outstanding Player: Nathan Gerbe (BC)



2008-09 Boston University Terriers

No	Player	CLI	Pos.	Hometown
2	Eric Gryba	Jr.	D.	Saskatoon, Sask.
2	Kevin Shattenkirk	So.	Ď	New Rochelle, N.Y.
4	Ryan Ruikka	Fr.	Ď	Chelsea, Mich.
4 5	David Warsofsky	Fr.	Ď	Marshfield, Mass.
6	Joe Pereira	So.	F	West Haven, Conn.
7	Brian Strait (A)	Jr.	Ď	Waltham, Mass.
8	Steve Smolinsky	Sr.	F	Plymouth, Mass.
9	Corey Trivino	Fr.	F	Toronto, Ont.
10	Chris Higgins	Sr.	F	Lynnfield, Mass.
11	Zach Cohen	Jr.	F	Schaumburg, III.
12	Chris Connolly	Fr.	F	Duluth, Minn.
13	Nick Bonino	So.	F	Unionville, Conn.
14	Andrew Glass	Fr.	F	Wrentham, Mass.
15	John McCarthy (C)	Sr.	F	Andover, Mass.
16	Kevin Gilroy	Fr.	F	North Bellmore, N.Y.
17	Victor Saponari	So.	F	Powder Springs, Ga.
18	Brandon Yip	Sr.	F	Maple Ridge, B.C.
21	Jason Lawrence	Sr.	F	Saugus, Mass.
22	Russ Gaudet	Fr.	F	Burlington, Mass.
25	Colby Cohen	So.	D	Villanova, Pa.
26	Luke Popko	Jr.	F	Skillman, N.J.
27	Vinny Saponari	Fr.	F	Powder Mills, Ga.
31	Kieran Millan	Fr.	G	Edmonton, Alb.
32	Adam Kraus	So.	G	Irving, Texas
33	Colin Wilson	So.	F	Winnipeg, Man.
35	Grant Rollheiser	Fr.	G	Chilliwack, B.C.

Head Coach: Associate Head Coach: Assistant Coaches:

97 Matt Gilroy (C)

Jack Parker David Quinn Mike Bavis Mike Geragosian

Sr. D

North Bellmore, N.Y.

2009 NCAA CHAMPIONSHIP GAMEApril 11, 2009 • Verizon Center • Washington, D.C.

	1	2	3	OT	F
Miami	1	2	0	0	3
Boston Univeristy	1	0	2	1	4

First Period:

BU - Chris Connolly (Warsofsky, Gryba), 15:15

Second Period:

MIA - Gary Steffes (Miele, Palmer), 2:01

Third Period:

MIA – Tommy Wingels (Camper), 12:31 MIA – Trent Vogelhuber (Kaufman), 15:52 BU – Zach Cohen (Bonino, Brandon Yip), 19:00 BU – Nick Bonino (Gilroy, Higgins), 19:42

Overtime:

BU - Colby Cohen (Shattenkirk, Connolly), 11:47

Shots on Goal:MIA – 10-9-9-4 – 32
BU – 9-7-7-9 – 32 **Saves:**MIA – Cody Reichard- 28
BU – Kieran Millan- 29

Penalties: Miami 3-6; BU 8-16 **Power Plays:** Miami 0-7; BU 0-2

Most Outstanding Player: Colby Cohen (BU)



2009-10 Boston College Eagles

No.	Player	CI.	Pos.	Hometown
1	John Muse	Jr.	G	East Falmouth, Mass.
2	Brian Dumoulin	Fr.	D	Biddeford, Maine
4	Tommy Cross	So.	D	Simsbury, Conn.
5	Philip Samuelsson	า Fr.	D	Scottsdale, Ariz.
6	Patrick Wey	Fr.	D	Pittsburgh, Pa.
7	Carl Sneep	Sr.	D	Nisswa, Minn.
8	Edwin Shea	So.	D	Shrewsbury, Mass.
9	Barry Almeida	So.	F	Springfield, Mass.
10	Jimmy Hayes	So.	F	Dorchester, Mass.
11	Pat Mullane	Fr.	F	Wallingford, Conn.
12	Ben Smith	Sr.	F	Avon, Conn.
13		So.	F	Greenwich, Conn.
14	Brooks Dyroff	Fr.	F	Boulder, Col.
15	Joe Whitney	Jr.	F	Reading, Mass.
17	Brian Gibbons	Jr.	F	Braintree, Mass.
19	Chris Kreider	Fr.	F	Boxford, Mass.
21	Steven Whitney	Fr.	F	Reading, Mass.
22	Paul Carey	So.	F	Weymouth, Mass.
23	Malcolm Lyles	So.	D	Miami Gardens, Fla.
24	Matt Lombardi	Sr.	F	Milton, Mass.
25	Matt Price	Sr.	F	Milton, Ont.
27		Fr.	D	Clifton Park, N.Y.
28	Tommy Atkinson	So.	F	Greenwich, Conn.
30	Chris Venti	So.	G	Needham, Mass.
35	Parker Milner	Fr.	G	Pittsburgh, Pa.

Head Coach: Associate Head Coach: Assistant Coaches: Jerry York Mike Cavanaugh Greg Brown Jim Logue

2010 NCAA CHAMPIONSHIP GAME April 10, 2010 • Ford Field • Detroit, Mich.

	1	2	3	<u> </u>
Boston College	1	0	4	5
Wisconsin	0	0	0	0

First Period:

BC - Ben Smith (S. Whitney, J. Whitney), 12:57

Second Period:

No Scoring

Third Period:

BC - Cam Atkinson (J. Whitney, Gibbons), 1:38 BC - Jimmy Hayes (Hayes, Samuelsson), 3:40 BC - Cam Atkinson (Gibbons, J. Whitney), 7:20

BC - Matt Price (unassisted), 15:29


Shots on Goal: Saves:

BC - 12-6-8 - 26 BC - John Muse 20

WIS - 5-9-6 - 20 WIS - Scott Gudmandson 21

Penalties: BC 4-8; WIS 6-12 Power Plays: BC 2-5; WIS 0-3

Most Outstanding Player: Ben Smith (BC)



2011-12 Boston College Eagles

No.	Player	CI.	Pos.	<u>Hometown</u>
1	Brian Billett	Fr.	G	Brunswick, Maine
2	Brian Dumoulin	Jr.	D	Biddeford, Maine
3	Patch Alber	Jr.	D	Clifton Park, N.Y.
4	Tommy Cross (C)		D	Simbury, Conn.
5	Mark Begert	Fr.	D	West Vancouver, B.C.
6	Patrick Wey	Jr.	D	Pittsburgh, Pa.
7	Isaac MacLeod	So.	D	Nelson, B.C.
8	Edwin Shea	Sr.	D	Shrewsbury, Mass.
9	Barry Almeida (A)		F	Springfield, Mass.
10	Danny Linell	Fr.	F	Great Neck, N.Y.
11	Pat Mullane	Jr.	F	Wallingford, Conn.
12	Kevin Hayes	So.	F	Dorchester, Mass.
13	Johnny Gaudreau	Fr.	F	Carneys Point, N.J.
14	Brooks Dyroff	Jr.	F	Boulder, Col.
15	Cam Spiro	Fr.	F	Hingham, Mass.
17	Destry Straight	Fr.	F	West Vancouver, B.C.
18	Michael Sit	Fr.	F	Edina, Minn.
19	Chris Kreider	Jr.	F	Boxford, Mass.
21	Steven Whitney	Jr.	F	Reading, Mass.
22	Paul Carey (A)	Sr.	F	Weymouth, Mass.
23	Patrick Brown	So.	F	Bloomfield Hills, Mich.
24	Bill Arnold	So.	F	Needham, Mass.
27	Quinn Smith	Fr.	F	Fairfield, Conn.
28	Tommy Atkinson	Sr.	F	Greenwich, Conn.
30	Chris Venti	Sr.	G	Needham, Mass.
35	Parker Milner	Jr.	G	Pittsburgh, Pa.

Head Coach: Associate Head Coach: Assistant Coaches: Jerry York Mike Cavanaugh Greg Brown Jim Logue

2012 NCAA CHAMPIONSHIP GAME April 7, 2012 • Tampa Bay Times Forum Tampa, Fla.

	1	2	3	F
Ferris State	1	0	0	1
Boston College	2	0	2	4

First Period:

BC - Steven Whitney - 15 (Almeida), 3:18 FSU- Garrett Thompson - 11 (Huff, Ouellette), 5:19 BC- Paul Carey - 18 (Dumoulin, Mullane), 10:33 (PP)

Second Period:

No Scoring

Third Period:

BC- Johnny Gaudreau - 21 (Hayes, Wey), 16:58 BC- Steven Whitney- 16 (Arnold), 18:57

Shots on Goal: Saves:

FSU - 7-15-6 - 28 FSU - Taylor Nelson 33 BC - 8-14-15 - 37 BC - Parker Milner 27

Penalties: FSU 4-8; BC 5-10 Power Plays: FSU 0-4; BC 1-3

Most Outstanding Player: Parker Milner (BC)

NCAA TOURNAMENT RESULTS

1985

Quarterfinals Minnesota 7, at Boston College 5 at Boston College 4, Minnesota 1 (BC wins total goals series 9-8) at Michigan State 3, Providence 2 Providence 4, at Michigan State 2 (Providence wins total goals series 6-5) **Semifinals**

Providence 4, Boston College 3 (30T) Consolation

Minnesota-Duluth 7, Boston College 6 (OT) **CHAMPIONSHIP**

RPI 2, Providence 1

1986

Quarterfinals Minnesota 6, at Boston University 4 Minnesota 5, at Boston University 3 (Minnesota wins total goals series 11-7) at Michigan State 6, Boston College 4 at Michigan State 4, Boston College 2 (Michigan State wins total goals series 10-6)

1987

Quarterfinals

Minnesota 4, at Boston College 1 at Boston College 3, Minnesota 2 (Minnesota wins total goals series 6-4) at Michigan State 6, **Maine** 2 at Michigan State 5, **Maine** 3 (Michigan State wins total goals series 11-5)

1988

First Round

at Northeastern 5, Merrimack 3 Merrimack 7, at Northeastern 3 (Merrimack wins total goals series 10-8) at Wisconsin 7, **Lowell** 1 Lowell 4, at Wisconsin 4 (Wisconsin wins total goals series 11-5) **Quarterfinals**

at **Maine** 5, Bowling Green 1 at **Maine** 4, Bowling Green 3 (Maine wins total goals series 9-4) **Semifinals**

Lake Superior State 6, Maine 3 Consolation

Maine 5, Minnesota 2

1989

First Round at Northern Michigan 9, **Providence** 5 **Providence** 4, at Northern Michigan 2 Providence 2, at Northern Michigan 0 at **Boston College** 8, Bowling Green 5 at **Boston College** 4, Bowling Green 2 Quarterfinals

Providence 8, at Maine 6 at Maine 3, Providence 2 at Maine 4, Providence 3 (20T) **Boston College** 6, at Michigan State 3 at Michigan State 7, **Boston College** 2 at Michigan State 5, Boston College 4 (OT) **Semifinals**

Minnesota 7, Maine 4 **Consolation** Michigan State 7, Maine 4

1990 **First Round**

at Maine 8, Bowling Green 4 at Maine 5, Bowling Green 2 North Dakota 8, at Boston University 5 at Boston University 5, North Dakota 3 at Boston University 5, North Dakota 0 Quarterfinals

at Boston College 4, Minnesota 2 Minnesota 2, at Boston College 1 at **Boston College** 6, Minnesota 1 at Wisconsin 7, **Maine** 3 at Wisconsin 4, **Maine** 3 (OT) at Michigan State 6, **Boston University** 3 Boston University 5, at Michigan State 3 Boston University 5, at Michigan State 3

Semifinals Wisconsin 2, Boston College 1 Colgate 3, Boston University 2

1991

First Round

Providence 4, at Minnesota 3 at Minnesota 8, **Providence** 4 at Minnesota 8, Providence 3 (Minnesota wins series, 2-1) Alaska-Anchorage 3, at Boston College 2 Alaska-Anchorage 3, at Boston College 1 (UAA wins series, 2-0)

Quarterfinals at Maine 4, Minnesota 0 at Maine 5, Minnesota 3 (Maine wins series, 2-0) at Boston University 4, Michigan 1 at Boston University 8, Michigan 1 (Boston University wins series, 2-0) **Semifinals**

Northern Michigan 5, Maine 3 Boston University 7, Clarkson 3 CHAMPIONSHIP

Northern Mich. 8, Boston University 7 (30T)

1992

First Round

Michigan State 4, Boston University 2 Wisconsin 4, New Hampshire 2 **Regional Finals** Michigan State 3, Maine 2

1993

Regional Finals

Maine 6, Minnesota 2 Boston University 4, Northern Michigan 1 Semifinals

Lake Superior State 6, Boston University 1 Maine 4, Michigan 3 (OT)

CHAMPIONSHIP

Maine 5, Lake Superior State 4

1994

First Round

New Hampshire 2, RPI 0 UMass Lowell 4, Michigan State 3 Lake Superior State 6, Northeastern 5 (OT)

> **Regional Finals** Boston University 4, Wisconsin 1

Harvard 7, New Hampshire 1 Minnesota 2, UMass Lowell 1 (20T)

Semifinals Boston University 4, Minnesota 1 **CHAMPIONSHIP**

Lake Superior State 9, Boston University 1

1995

First Round Denver 9, New Hampshire 2 **Regional Finals**

Boston University 6, Lake Superior State 2 Maine 4, Denver 2

Semifinals

Boston University 7, Minnesota 3 Maine 4, Michigan 3 (30T) CHAMPIONSHIP **Boston University** 6, Maine 2

1996

First Round

Minnesota 5, Providence 1 UMass Lowell 6, Michigan State 2 Regional Finals Boston University 3, Clarkson 2 Colorado College 5, UMass Lowell 3

Semifinals Michigan 4, Boston University 0

1997

First Round
Colorado College 3, New Hampshire 2 **Regional Finals**

Boston University 4, Denver 3 (OT) Semifinals

Boston University 3, Michigan 2 **CHAMPIONSHIP**

North Dakota 6, Boston University 4

1998

First Round

New Hampshire 7, Wisconsin 4 **Regional Finals**

Boston College 6, Colorado College 1 **New Hampshire** 4, **Boston Univ.** 3 (OT) **Semifinals**

Michigan 4, New Hampshire 0 Boston College 5, Ohio State 2 CHAMPIONSHIP Michigan 3, Boston College 2 (OT)

1999

First Round
Maine 4, Ohio State 2
Boston College 2, Northern Michigan 1

Regional Finals

Maine 7, Clarkson 2 New Hampshire 2, Michigan 1 (OT) Boston College 3, North Dakota 1 Semifinals

New Hampshire 5, Michigan State 3 Maine 2, Boston College 1 (OT) **CHAMPIONSHIP**

Maine 3, New Hampshire 2 (OT)

NCAA TOURNAMENT RESULTS

2000

First Round Niagara 4, New Hampshire 1 Boston College 6, Michigan State 5 (OT) **Boston University** 5, St. Cloud State 3 Regional Finals

Maine 5, Michigan 2
Boston College 4, Wisconsin 1
St. Lawrence 3, Boston University 2 (40T) **Semifinals**

North Dakota 2, **Maine** 0 **Boston College** 4, St. Lawrence 2 **CHAMPIONSHIP**

North Dakota 4, Boston College 2

2001

First Round Maine 5, Minnesota 4 (OT)

Wisconsin 4, **Providence** 1 **Regional Finals**

Boston College 3, Maine 1 Semifinals

Boston College 4, Michigan 2 CHAMPIONSHIP

Boston College 3, North Dakota 2 (OT)

2002

First Round Maine 4, Harvard 3 (OT) **Regional Finals** Maine 4, Boston University 3 New Hampshire 4, Cornell 3 Semifinals

Maine 7, New Hampshire 2
CHAMPIONSHIP Minnesota 4, Maine 3 (OT)

2003

First Round

Boston University 6, Harvard 4
New Hampshire 5, St. Cloud State 2
Boston College 1, Ohio State 0
Michigan 2, Maine 1

Regional Finals New Hampshire 3, Boston University 0 Cornell 2, Boston College 1 (20T)

Semifinals
New Hampshire 3, Cornell 2 **CHAMPIONSHIP**

Minnesota 5, New Hampshire 1

2004

First Round Maine 5, Harvard 4 Boston College 5, Niagara 2 Michigan 4, New Hampshire 1 **Regional Finals** Maine 2, Wisconsin 1 (OT)

Boston College 3, Michigan 2 (OT) **Semifinals** Maine 2, Boston College 1
CHAMPIONSHIP

Denver 1, Maine 0

2005

First Round Boston College 5, Mercyhurst 4 North Dakota 4, Boston University 0 at Minnesota 1, **Maine** 0 (OT) **New Hampshire** 3, Harvard 2 (OT)

Regional Finals Denver 4, New Hampshire 2

North Dakota 6, Boston College 3

2006

First Round

Boston University 9, Nebraska-Omaha 2 Boston College 5, Miami 0 Maine 6, Harvard 1
Michigan State 1, New Hampshire 0

Regional Finals

Boston College 5, Boston University 0

Maine 5, Michigan State 4

Semifinals

Boston College 6, North Dakota 5 Wisconsin 5, Maine 2 CHAMPIONSHIP

Wisconsin 2, **Boston College** 1

2007

First Round

UMass 1, Clarkson 0 (OT) Boston College 4, St. Lawrence 1

Maine 4, St. Cloud State 1
Michigan State 5, Boston University 1
Miami 2, New Hampshire 1

Regional Finals

Boston College 4, Miami 0 Maine 3, UMass 1 Semifinals

Boston College 6, North Dakota 4 Michigan State 4, **Maine** 2
CHAMPIONSHIP

Michigan State 3. Boston College 1

2008

First Round

Notre Dame 7, New Hampshire 3 Boston College 5, Minnesota 2

Regional Finals
Boston College 4, Miami 3 (OT)

Semifinals

Boston College 6, North Dakota 1 CHAMPIONSHIP
Boston College 4, Notre Dame 1

2009

First Round

Boston University 8, Ohio State 3

New Hampshire 6, North Dakota 5 (OT)

Vermont 4, Yale 1

Cornell 3, Northeastern 2

Regional Finals Boston University 2, New Hampshire 1 Vermont 3, Air Force 2 (20T)

Semifinals
Boston University 5, Vermont 4
CHAMPIONSHIP

Boston University 4, Miami 3 (OT)

2010

First Round Boston College 3, Alaska 1 New Hampshire 6, Cornell 2 Wisconsin 3, Vermont 2

Regional Finals Boston College 9, Yale 7

RIT 6, New Hampshire 2 Semifinals

Boston College 7, Miami 1 CHAMPIONSHIP

Boston College 5, Wisconsin 0

2011

First Round

New Hampshire 3, Miami 1 Notre Dame 4, Merrimack 3 (OT) Colorado College 8, **Boston College** 4

Regional Finals

Notre Dame 2, New Hampshire 1

2012

First Round
UMass-Lowell 4, Miami 3 (OT) Boston College 2, Air Force 0 Minnesota 7, Boston University 3

Minnesota-Duluth 5, Maine 2 Regional Finals

Boston College 4, Minnesota-Duluth 0 Union 4, **UMass-Lowell** 2

Semifinals

Boston College 6, North Dakota 1
CHAMPIONSHIP

Boston College 4, Ferris State 1

2013

First Round UMass Lowell 6, Wisconsin 1 New Hampshire 5, Denver 2 Union 5, Boston College 1

Regional Finals UMass Lowell 2, New Hampshire 0 **Semifinals**

Yale 3, UMass Lowell 2 (OT)

2014

First Round

UMass Lowell 2, Minnesota State 1 Boston College 6, Denver 2 Providence 4, Quinnipiac 0
Union 5, Vermont 2
St. Cloud State 4, Notre Dame 3 (OT)

Regional Finals
Boston College 4, UMass Lowell 3 Union 3, Providence 1

Semifinals Union 5, Boston College 4

FROZEN FOUR SINCE INCEPTION OF HOCKEY EAST

Rensselaer All-Tournament Team: Chris Terreri (Goalie, PC)* 1986 Michigan State Harvard Minnesota Duluth 1987 North Dakota Michigan State Minnesota Harvard Denver Providence, R.I. 1988 Lake Superior State St. Lawrence Maine Minnesota Lake Placid, N.Y.	
1986Michigan StateHarvardMinnesotaDenverProvidence, R.I.1987North DakotaMichigan StateMinnesotaHarvardDetroit, Mich.1988Lake Superior StateSt. LawrenceMaineMinnesotaLake Placid, N.Y.	
1988 Lake Superior State St. Lawrence Maine Minnesota Lake Placid, N.Y.	
All-Tournament Team: David Capuano (Fwd, Maine)	
1989 Harvard Minnesota Michigan State Maine St. Paul, Minn.	
1990 Wisconsin Colgate Boston College Boston University Detroit, Mich.	
1991 Northern Michigan Boston University Maine Clarkson St. Paul, Minn. All-Tournament Team: Tony Amonte (Fwd, BU), Jean Yves-Roy (Fwd, Maine)	
1992 Lake Superior State Wisconsin Michigan Michigan State Albany, N.Y.	
1993 Maine Lake Superior State Boston University Michigan Milwaukee, Wis. All-Tournament Team: Jim Montgomery (Fwd, ME)*, Paul Kariya (Fwd, ME), Chris Imes (Fwd, ME), Garth Snow (Goalie, ME)	
1994 Lake Superior State Boston University Harvard Minnesota St. Paul, Minn. All-Tournament Team: Tony Amonte (Fwd, BU), Jean Yves-Roy (Fwd, Maine)	
1995 Boston University Maine Michigan Minnesota Providence, R.I.	
All-Tournament Team: Chris O'Sullivan (Fwd, BU)*, Blair Allison (Goalie, Maine), Shawn Bates (Fwd, BU), Chris Imes (Def, Maine), Kaj Linna (Def, BU), Dan Shermerhorn (Fwd, Maine)	
1996 Michigan Colorado College Boston University Vermont ^ Cincinnati, Ohio	
1997 North Dakota Boston University Colorado College Michigan Milwaukee, Wis. All-Tournament Team: Chris Drury (Fwd, BU), Tom Poti (Def, BU)	
1998 Michigan Boston College New Hampshire Ohio State Boston, Mass. All-Tournament Team: Mike Mottau (Def, BC), Marty Reasoner (Fwd, BC)	
1999 Maine New Hampshire Boston College Michigan State Anaheim, Calif.	
All-Tournament Team: Alfie Michaud (Goalie, Maine)*, David Cullen (Def, Maine), Niko Dimitrakos (Fwd, Maine), Jayme Filipowicz (Def, UNH), Jason Krog (Fwd, UNH), Mike Souza (Fwd, UNH)	
2000 North Dakota Boston College Maine St. Lawrence Providence, R.I. All-Tournament Team: Jeff Farkas (Fwd, BC), Mike Mottau (Def, BC)	
2001 Boston College North Dakota Michigan Michigan State Albany, N.Y.	DO)
All-Tournament Team: Chuck Kobasew (Fwd, BC)*, Scott Clemmensen (Goalie, BC), Krys Kolanos (Fwd, BC), Rob Scuderi (De 2002 Minnesota Maine New Hampshire Michigan St. Paul, Minn.	, BC)
2002 Minnesota Maine New Hampshire Michigan St. Paul, Minn. All-Tournament Team: Robert Liscak (Fwd, Maine), Peter Metcalf (Def, Maine), Michael Schutte (Def, Maine)	
2003 Minnesota New Hampshire Cornell Michigan Buffalo, N.Y.	
All-Tournament Team: Nathan Martz (Fwd, UNH), Steve Saviano (Fwd, UNH)	
Denver Maine Boston College Minnesota Duluth Boston, Mass. All-Tournament Team: Dustin Penner (Fwd, Maine), Prestin Ryan (Def, Maine)	
2005 Denver North Dakota Colorado College Minnesota Columbus, Ohio	
2006 Wisconsin Boston College Maine North Dakota Milwaukee, Wis. All-Tournament Team: Chris Collins (Fwd, BC), Brett Motherwell (Def, BC)	
2007 Michigan State Boston College Maine North Dakota St. Louis, Mo. All-Tournament Team: Brian Boyle (Fwd, BC), Nathan Gerbe (Fwd, BC)	
2008 Boston College Notre Dame ^ Michigan North Dakota Denver, Colo.	
All-Tournament Team: Nathan Gerbe (Fwd, BC)*, Mike Brennan (Def, BC), John Muse (Goalie, BC), Ben Smith (Fwd, BC) Boston University Miami Bemidji State Vermont Washington, D.C.	
All-Tournament Team: Colby Cohen (Def, BU), Nick Bonino (Fwd, BU), Kieran Millan (Goalie, BU), Colin Wilson (Fwd, BU)	
2010 Boston College Wisconsin Miami RIT Detroit, Mich. All-Tournament Team: Ben Smith (Fwd, BC)*, Cam Atkinson (Fwd, BC), Brian Dumoulin (Def, BC), John Muse (Goalie, BC), Joe Whitney (Fwd, BC)	
2011 Minnesota-Duluth Michigan Notre Dame ^ North Dakota St. Paul, Minn.	
2012 Boston College Ferris State Minnesota Union Tampa, Fla.	<i>'</i> \
All-Tournament Team: Parker Milner (Goalie, BC), Paul Carey (Fwd, BC), Brian Dumoulin (Def, BC), Steven Whitney (Fwd, B Yale Quinnipiac UMass Lowell St. Cloud State Pittsburgh, Pa.	'1
2014 Union Minnesota Boston College North Dakota Philadelphia, Pa.	
* Frozen Four Most Outstanding Player _ ^ prior to joining Hockey East	

PREVIOUS FROZEN FOUR APPEARANCES BY MEMBER PROGRAMS

	litles	Runner-Up	Semifinalist
Boston College:	1949	1965, 1978	1948, '50, '54, '56, '59, '63, '68, '73
Boston University:	1971, 1972, 1978	1967	1951, '53, '60, '66, '74, '75, '76, '77
New Hampshire:	_	_	1977, 1979, 1982
Providence:	_	_	1964, 1983



HOCKEY EAST ALUMNI IN THE NHL

Listed below are the former Hockey East players who played in the NHL in 2013-14. (!- Made NHL debut)

Dlover		NUL Toom		GP					PIM
Player Spencer Abbott!	College ME '12	NHL Team Toronto	<u>Pos</u> F	<u> </u>	<u>G</u> 0	A	P 0	+/- -2	0
Andrew Alberts	BC '05	Vancouver	D	10	Ö	0	Ö	+1	0
Conor Allen!	UMA '13	N.Y. Rangers	D	3	0	0	0	-1	0
Bill Arnold!	BC '14	Calgary	F	_1	0	0	0	-1	0
Cam Atkinson	BC '11	Columbus	F	79	21	19	40	-4	18
Nick Bonino	BU' 10 BC '07	Anaheim N V Pangara	F F	77 82	22 6	27 12	49 18	+14	20 56
Brian Boyle Justin Braun	UMA '10	N.Y. Rangers San Jose	D	82	4	13	17	+19	20
Bobby Butler	UNH '10	Florida	F	2	0	1	1	+1	2
Paul Carey!	BC '12	Colorado	F	12	0	0	0	+2	0
Alex Chiasson	BU '12	Dallas	F	79	13	22	35	-21	38
Charlie Coyle	BU '12	Minessota	F	70	12	18	30	-7	33
Stephane Da Costa	MC '11	Ottawa	F	12	3	1	4	+2	2
Brian Dumoulin! Patrick Eaves	BC '12 BC '05	Pittsburgh Nashville/Detroit	D F	6 30	0	1	1 5	+1 -7	4 2
Mark Fayne	PC '10	New Jersey	Ď	72	4	7	11	-5	30
Benn Ferriero	BC '09	Vancouver	F	2	0	0	0	Ë	0
Brian Flynn	ME '12	Buffalo	F	79	6	7	13	-10	14
Christian Folin!	UML '14	Minnesota	D	1	0	1	1	+3	0
Johnny Gaudreau!	BC '14	Calgary	F	1	1	0	1	+1	0
Nathan Gerbe	BC '09	Carolina	F F	81	16	15	31	-6	36
Brian Gibbons! Hal Gill	BC '11 PC '97	Pittsburgh Philadelphia	r D	41 6	5 0	12 0	17 0	+5 E	6 2
Matt Gilroy	BU '09	Florida	D	16	1	1	2	-2	6
Brian Gionta	BC '01	Montreal	F	81	18	22	40	+1	22
Stephen Gionta	BC '06	New Jersey	F	66	4	7	11	-8	18
Eric Gryba	BU '10	Ottawa	D	57	2	9	11	+9	64
Ron Hainsey	UML '01	Carolina	D	82	4	11	15	-9	45
Peter Harrold	BC '06	New Jersey	D	33	0	4	4	-2	14
Jimmy Hayes Matt Irwin	BC '11 UMA '10	Florida/Chicago San Jose	F D	55 62	11 2	7 17	18 19	-5 +5	18 35
Chuck Kobasew	BC '01	Pittsburgh	F	33	2	0	2	+1	15
Mike Kostka	UMA '10	Tampa Bay/Chicago	D	28	4	7	11	+10	8
Chris Kreider	BC '12	N.Y. Rangers	F	66	17	20	37	+14	72
Peter LeBlanc!	UNH '10	Washington	F	1	0	0	0	Ε	0
Ben Lovejoy	BC '03	Anaheim	D	78	5	13	18	+21	39
John McCarthy	BU '09	San Jose	F F	36	1 8	1 10	2 18	-11	4 34
Colin McDonald Kevan Miller!	PC '07 UVM '11	N.Y. Islanders Boston	r D	70 47	1	5	6	-22 +20	38
Torrey Mitchell	UVM '07	Buffalo/Minnesota	F	67	2	8	10	-3	25
Mike Mottau	BC '00	Florida	D	8	0	0	0	-3	4
Matt Nieto!	BU '13	San Jose	F	66	10	14	24	-4	16
Gustav Nyquist	ME '11	Detroit	F	57	28	20	48	+16	10
Jamie Oleksiak	NU '11	Dallas	D	7	0	0	0	-3	2
Brooks Orpik	BC '01	Pittsburgh	D F	72	2	11	13	-3	46
Dustin Penner Teddy Purcell	ME '04 ME '07	Washington/Anaheim Tampa Bay	F	67 81	14 12	21 30	35 42	+25	30 14
Chad Ruhwedel	UML '13	Buffalo	Ď	21	0	1	1	-3	2
Philip Samuelsson!	BC '11	Pittsburgh	F	5	Ö	Ō	Ō	-1	0
Rob Scuderi	BC '01	Pittsburgh	D	53	0	4	4	-8	2
Kevin Shattenkirk	BU '10	St. Louis	D	81	10	35	45	+1	38
Mike Sislo!	UNH '11	New Jersey	F	14	0	0	0	-1	0
Ben Smith Trevor Smith	BC '10	Chicago	F F	75 29	14 4	12	26	+3	2 4
Viktor Stålberg	UNH '07 UVM '09	Toronto Chicago	F	28 70	8	5 10	9 18	-3 -14	32
Karl Stollery!	MC '12	Colorado	Ď	2	0	0	0	+1	2
Bryan Strait	BU '09	N.Y. Islanders	Ď	47	3	6	9	-14	14
Matt Taormina	PC '09	Columbus/Tampa Bay		7	0	0	0	Ε	0
David Van der Gulik	BU '06	Colorado	F	2	0	0	0	Ε	0
James van Riemsdyk		Toronto	F	80	30	31	61	-9	50
Joe Vitale	NU '09	Pittsburgh	F	53	1	13	14	-1	29
David Warsofsky! Casey Wellman	BU '11 UMA '10	Boston Washington	D F	6 13	1 2	1 1	2	+1 +3	0
Patrick Wey!	BC '13	Washington	D	9	0	3	3	+3 E	5
Joe Whitney!	BC '11	New Jersey	F	1	0	0	0	Ē	0
Ryan Whitney	BU '04	Florida	D	7	Ō	Ō	Ō	-7	6
Colin Wilson	BU '09	Nashville	F	81	11	22	33	-1	21
Daniel Winnik	UNH '06	Anaheim	F	76	6	24	30	+6	23
Brandon Yip	BU '09	Phoenix	F	2	0	0	0	Ε	0

2013-14 LEADERS

ints James van Riemsdyk Nick Bonino Gustav Nyquist Kevin Shattenkirk Teddy Purcell	61 49 48 45 42
als James van Riemsdyk Gustav Nyquist Nick Bonino Cam Atkinson Brian Gionta	30 28 22 21 18
sists Kevin Shattenkirk James van Riemsdyk Teddy Purcell Nick Bonino Daniel Winnik	35 31 30 27 24
Dustin Penner Ben Lovejoy Kevan Miller Justin Braun Gustav Nyquist	+25 +21 +20 +19 +16
erage Time on Ice Ron Hainsey Brooks Orpik James van Riemsdyk Justin Braun Kevin Shattenkirk	21:26 21:11 21:03 20:59 20:34
	James van Riemsdyk Nick Bonino Gustav Nyquist Kevin Shattenkirk Teddy Purcell als James van Riemsdyk Gustav Nyquist Nick Bonino Cam Atkinson Brian Gionta sists Kevin Shattenkirk James van Riemsdyk Teddy Purcell Nick Bonino Daniel Winnik us/Minus Rating Dustin Penner Ben Lovejoy Kevan Miller Justin Braun Gustav Nyquist erage Time on Ice Ron Hainsey Brooks Orpik James van Riemsdyk Justin Braun

<u>Goalies</u>

Ben Bishop ME '08 Tampa Bay 37-14-7, 2.23 GAA, .924 SP, 5 SO

Scott Clemmensen BC '01 Florida 6-7-1, 3.09 GAA, .896 SP

John Curry BU '07 Minnesota 2GP, 80 mins, 1-0-0, 3.00, .930

Jimmy Howard ME '05 Detroit 21-19-11, 2.66 GAA, .910 SP, 2 SO

Carter Hutton UML '10 Nashville 20-11-4, 2.62 GAA, .910 SP, 1 SO

Jonathan Quick UMA '07 Los Angeles 27-17-4, 2.07 GAA, .915 SP, 6 SO

Cory Schneider BC '07 New Jersey 16-15-12, 1.97 GAA, .921 SP, 3 SO

FEATURED ALUMNI PROFILES



Jon Quick Drafted by Los Angeles 72nd overall in 2005

College Career Highlights (at Massachusetts):

- 2006-07 Second Team All-American and Hockey East Second Team All-Star
- Posted a 33-save shutout in the regional semifinals of the 2006 NCAA Tournament, leading UMass to a 1-0 overtime win over Clarkson.
- During the 2006-2007 season, set UMass single-season records for games played (37), minutes played (2,224), wins (19) and saves (1046).

Professional Career Highlights:

- Named the Conn Smythe Trophy winner as MVP of the Stanley Cup playoffs in 2012, leading the eighth-seed Los Angeles Kings to their first-ever Stanley Cup with a 16-4 record, 1.41 GAA, .949 save percentage and three shutouts.
- Backstopped the Kings to their second Stanley Cup in three years in 2014 with a 16-10 record, 2.58 GAA, .911 save percentage and two shutouts.
- Earned a Silver Medal with Team USA in the 2010 Winter Olympics (Vancouver) and was fourth-place USA's No. 1 goalie in the 2014 Winter Olympics (Sochi)
- 2011-12 Vezina Trophy finalist (Top Goaltender) with a league-leading 10 shutouts.
- Career regular-season stats: 335 GP, 176-117-33, 2.28 GAA, .915 SP, 31 SO
- Career playoff stats: 76 GP, 45-31 record, 2.22 GAA, .923 SP, 9 SO

JAMES VAN RIEMSDYK Drafted by Philadelphia 2nd overall in 2007

College Career Highlights (at New Hampshire):

- 2007-08 Hockey East Rookie Team
- 2008-09 Hockey East Second Team
- \bullet First among Wildcat rookies in 2007-08 with 34 points, including 11 goals and 23 assists in 31 games.
- Led New Hampshire in scoring during the 2008-09 season with 17 goals and 23 assists in 36 games.

Professional Career Highlights:

- Helped lead Toronto Maple Leafs to the 2013 Stanley Cup Playoffs with 18-14-32 numbers in 48 games.
- Scored a career-high 30 goals and 61 points in 2013-14 with Toronto
- Registered a team-high six assists and added a goal in six games played with the U.S. Olympic Men's Ice Hockey Team at the Olympic Winter Games in Sochi, Russia.
- Career regular-season stats: 324 GP, 95 G, 97 A, 192 P, 165 PIM
- Career playoff stats: 46 GP, 13 G, 9 A, 22 P, 16 PIM





CORY SCHNEIDER Drafted by Vancouver 26th overall in 2004

College Career Highlights (at Boston College):

- 2005 Hockey East All-Rookie Team
- 2005-06 First Team All-American and Hockey East Second Team All-Star
- Named to Hockey East All-Tournament Team in all three seasons at BC, winning the tournament with the Eagles in 2005 and 2007.
- Led BC to back-to-back NCAA title runners-up in 2006 and 2007
- Led Hockey East in 2006 in GAA (1.96) and save percentage (.932)

Professional Career Highlights:

- Posted a sterling 16-4-2 record in 2010-11, sharing the Jennings Trophy (Team GAA) with teammate Roberto Luongo.
- Appeared in five games during the Canucks' 2011 run to the Stanley Cup finals and stopped 41 of 43 shots faced in the final series.
- Tied for NHL lead in shutouts with five in 2012-13
- Traded from Vancouver to New Jersey in June 2013, in exhange for New Jersey's 2013 first-round pick (Bo Horvat).
- Career regular-season stats: 143 GP, 71-41-20, 2.12 GAA, .925 SP, 12 SO
- Career playoff stats: 10 GP, 1-4 record, 2.59 GAA, .922 save%

HOCKEY EAST / NHL REGISTRY

NHL regular season stats only * – played in NHL in 2013-14

Discourse				000			
Player Spencer Abbott * Andrew Alberts * Peter Ahola Bobby Allen Conor Allen * Tony Amonte Shawn Anderson Bill Arnold * Cam Atkinson * Adrian Aucoin	ME BC BU BC UMA BU ME BC BC BU	2008-12 2001-05 1989-91 1997-01 2010-13 1989-91 1985-86 2010-14 2008-11 1991-92	Yrs 1 9 3 3 1 15 8 1 3 18	GP 1 459 123 51 3 1174 255 1 141 1108	0 8 10 0 0 416 11 0 37 121	0 47 17 3 0 484 51 0 35 278	900 62 0 72 3 900 62 0 72 399
Shawn Bates Bob Beers Derek Bekar Blake Bellefeuille Nick Bonino* Rick Bennett Eric Boguniecki Brian Boyle * Chris Bourque Justin Braun* Rich Brennan Doug Brown Greg Brown Bobby Butler *	BU ME UNH BC BU PC UNH BC BU UMA BU BC BC UNH	1993-97 1986-89 1995-98 1996-00 2007-10 1986-90 1993-97 2003-07 2004-05 2006-10 1991-95 1982-86 1986-90 2006-10	10 8 3 2 5 3 7 7 7 3 4 6 15 4	465 258 11 5 189 15 178 391 33 217 50 854 94 130	72 28 0 0 33 1 34 52 1 8 2 160 4 20	126 79 0 1 49 1 42 48 3 38 6 214 14 29	198 107 0 1 82 76 100 4 46 8 374 18
Dom Campedelli Matt Campanale Dave Capuano Jack Capuano Paul Carey * Keith Carney Paul Cavallini Alex Chiasson * Brett Clark Greg Classen Colby Cohen Carl Corazzini Bob Corkum Mark Cornforth Rob Cowie Charlie Coyle * Ted Crowley David Cullen John Cullen	BC UNH ME BC BME BME BU BU MC BU BC BU BC BU BC BU BC BU BC BU BC BU BC BU BC BC BC BC BC BC BC BC BC BC BC BC BC	1982-85 2007-11 1986-89 1985-88 2008-12 1988-91 1984-85 2009-12 1995-96 1998-00 2007-10 1997-01 1985-89 1991-95 1988-91 2010-12 1989-91 1995-99 1983-87	1 1 4 3 1 16 10 2 14 3 1 1 1 1 2 2 2 2 2 2 1	2 1 104 6 122 1018 564 86 689 90 3 19 720 6 78 107 34 19 621	0 0 17 0 0 45 56 19 45 7 0 2 97 0 7 20 2 0 187	0 0 38 0 0 183 177 23 141 10 0 1 103 0 12 24 4 0 363	0 0 55 0 0 228 233 42 186 17 0 3 200 0 19 44 6 0 550
Stephane Da Costa* Craig Darby Jeff Daw Kevin Dean Niko Dimitrakos Joe DiPenta Jon DiSalvatore Clark Donatelli Peter Douris Chris Drury Brian Dumoulin * Dale Dunbar	MC PC UML UNH ME BU PC BU UNH BU BC BU	2009-11 1991-93 1992-96 1987-91 1998-02 1997-99 1999-03 1984-87 1983-85 1994-98 2009-12 1980-85	4 9 1 7 4 4 2 2 11 12 1 2	47 196 1 331 158 174 6 35 321 892 6	7 21 0 7 24 6 0 3 54 255 0	4 35 1 48 38 17 0 4 67 360 1 0	11 56 1 55 62 23 0 7 121 615 1 0
Patrick Eaves * David Emma Jim Ennis	BC BC BU	2002-05 1987-91 1985-87	9 5 1	444 34 5	74 5 1	72 6 0	146 11 1
Jim Fahey Jeff Farkas Mike Farrell Chris Ferraro Peter Ferraro Mark Fayne* Benn Ferrerio * Tom Fitzgerald Brian Flynn * Christian Folin * Matt Foy Doug Friedman Jamie Fritsch	NU BC PC ME PC BC PC UM UML MC BU UNH	1998-02 1996-00 1997-00 1992-93 1992-93 2006-10 2005-09 1986-88 2008-12 2012-14 2001-02 1990-94 2005-09	4 3 3 6 6 4 5 17 2 1 3 2 1	92 11 13 74 92 242 98 1097 105 1 56 18	1 0 0 7 9 13 14 139 12 0 6 0	24 2 0 9 15 35 9 190 12 1 7	25 2 0 16 24 48 23 329 24 1 13 1 0

Player Johnny Gaudreau * Rob Gaudreau * Rob Gaudreau Nathan Gerbe * Brian Gibbons * Hal Gill * Matt Gilroy * Brian Gionta * Stephen Gionta * Jeff Giuliano Matt Glennon Mike Grier Eric Gryba * Bill Guerin Ben Guite	BC PC BC PC BU BC BC BC BC BC BU BU BC	2011-14 1988-92 2005-08 2007-11 1993-97 2005-09 1997-01 2002-06 1998-02 1987-91 1993-96 2007-10 1989-91 1996-00	Yrs 1 4 6 1 16 5 12 4 2 1 14 2 19 6	1 231 269 1108 225 776 127 101 3 1060 90 1263 175	1 51 45 5 36 11 249 9 5 0 162 4 429 19	0 54 58 12 148 37 236 17 10 0 221 13 427 26	P 105 103 17 184 485 26 15 0 383 17 856 45
Ron Hainsey * Peter Harrold * Scott Harlow Darren Haydar Jimmy Hayes * Steve Heinze Barrett Heisten Colin Hemingway Ken Hodge Ben Holmstrom Joe Hulbig	UML BC BC UNH BC ME UNH BC UML PC	1999-01 2002-06 1982-86 1998-02 2008-11 1988-91 1989-00 1999-03 1984-87 2006-10 1992-96	11 8 1 5 3 12 1 1 4 2 5	673 231 1 23 96 694 10 3 142 7 55	38 10 0 1 17 178 0 0 39 0 4	169 27 1 7 14 158 0 0 48 0 4	207 37 1 8 31 336 0 0 87 0 8
Brayden Irwin	UVM	2006-10	1	2	0	0	0
Matt Irwin *	UMA	2008-10		100	8	24	32
John Jakopin	MC	1993-97	6	113	1	6	7
Doug Janik	ME	1998-01	9	190	3	16	19
Craig Janney	BC	1985-87	12	760	188	563	751
Paul Kariya	ME	1992-94	15	989	402	587	989
Steve Kariya	ME	1995-99	3	65	9	18	27
Chris Kelleher	BU	1994-98	1	1	0	0	0
Chuck Kobasew *	BC	2000-01	11	601	110	100	210
Kys Kolanos	BC	1999-01	5	149	20	22	42
Mike Kostka *	UMA	2005-08	2	63	4	15	19
Chris Kreider *	BC	2009-12	2	89	19	21	40
Jason Krog	UNH	1995-99	6	202	27	37	59
Scott Lachance Dan LaCouture Cory Larose Jeff Lazaro Jay Leach Steve Leach Peter LeBlanc * Brian Leetch Jeff Libby John Lilley Ben Lovejoy * Mike Lundin	BU	1990-91	14	819	31	112	143
	BU	1996-97	8	337	20	25	45
	ME	1996-00	1	7	0	1	1
	UNH	1986-90	3	102	14	23	37
	PC	1997-01	6	70	1	2	3
	UNH	1984-86	15	702	130	153	283
	UNH	2006-10	1	1	0	0	0
	BC	1986-87	18	1205	247	781	1028
	ME	1994-97	1	1	0	0	0
	BU	1991-92	3	23	3	8	11
	BC	2002-03	6	208	9	44	53
	ME	2003-07	6	252	4	32	36
Bruce Major Matt Martin Greg Mauldin Jay Mazur John McCarthy * Colin McDonald * Shawn McEachern Dan McGillis Mike McHugh Marty McInnis Steve McKenna Freddy Meyer Kevan Miller * Torrey Mitchell * Jim Montgomery Greg Moore lan Moran Jon Morris Scott Morrow Mike Mottau * Mark Mowers Bryan Muir Eric Nickulas	ME UMA ME BU PC BU ME BC MC BU VM WE BC UNH UNH BC UNH UNH	1985-89 1990-93 2001-04 1983-87 2005-09 2003-07 1988-91 1992-96 1994-93 2007-11 2004-07 1999-03 2007-11 2004-07 1992-93 1984-88 1988-92 1996-00 1994-98 1992-95 1994-97	1 4 3 4 4 14 9 4 12 8 7 1 6 5 2 12 6 1 9 7 11 6	4 76 36 47 87 122 911 634 20 796 373 281 47 392 10 489 103 4 321 278 279 118	0 0 5 11 3 16 25 56 1 1 170 2 1 36 9 0 21 16 0 7 7 18 16 16 16 16 17 17 18 18 18 18 18 18 18 18 18 18 18 18 18	0 5 7 3 20 323 182 0 250 14 53 5 55 25 25 0 50 333 0 44 37 23	0 5 10 18 6 36 579 238 1 420 32 73 6 81 34 0 71 49 0 58 62 53 38
Matt Nieto *	BU	2010-13	1	66	10	14	24
Brad Norton	UMA	1994-98	5	124	3	8	11
Gustav Nyquist *	ME	2008-11	3	97	32	29	61

HOCKEY EAST / NHL REGISTRY

NHL regular season stats only * – played in NHL in 2013-14

			IV	OIL			101
Player Jamie Oleksiak * Brooks Orpik * Chris O'Sullivan	NU BC BU	2010-11 1998-01 1993-96	Yrs 2 11 5	GP 23 703 62	0 13 2	2 119 17	P 2 132 19
Mike Pandolfo Jay Pandolfo Scott Pellerin Dustin Penner * Adam Pineault Fernando Pisani Adrien Plavsic Nick Petrecki Thomas Pöck Tom Poti Teddy Purcell *	BU BU ME ME BC PC UNH BC UMA BU ME	1998-02 1992-96 1988-92 2003-04 2003-04 1996-00 1987-88 2007-09 2000-04 1996-98 2006-07	1 14 11 9 1 7 8 1 4 10 7	3 899 536 589 3 462 214 1 118 808 401	0 100 72 151 0 87 16 0 8 69 75	0 126 126 159 0 82 56 0 9 256 153	0 226 198 310 0 169 72 0 17 325 228
Marty Reasoner Jon Rheault Ed Ronan Steve Rooney Jean-Yves Roy Chad Ruhwedel * Mike Ryan Prestin Ryan	BC PC BU PC ME UML NU ME	1995-98 2005-08 1987-91 1981-85 1989-92 2010-13 1999-03 2001-04	15 1 6 5 4 2 2	798 5 182 154 61 28 65	97 0 13 15 12 0 7 0	169 0 23 13 16 1 6 0	266 0 36 28 28 1 13 0
David Sacco Philip Samuelsson * Darrel Scoville Claudio Scremin Rob Scuderi * Jeff Serowik Ryan Shannon Kevin Shattenkirk* Scott Shaunessy Jaime Sifers Mike Sislo * Ben Smith * Trevor Smith * Carl Sneep Viktor Stålberg * Garrett Stafford Kevin Stevens Karl Stollery * Brian Strait * Brian Sullivan Mike Sullivan Bob Sweeney Tim Sweeney	BU MC ME BCC BU UVM BC UVM BC UVN BC BU UVM BC UVN BC BU BC BC BC BC BC BC BC BC BC BC BC BC BC	1988-93 2009-11 1995-98 1986-90 1997-01 1986-90 2001-05 2007-10 1983-87 2002-05 2007-11 2006-10 2006-07 2006-09 1999-03 1983-87 2008-12 2006-09 1988-91 1986-90 1982-86 1985-89	3 1 3 2 10 4 6 4 2 2 2 1 4 4 4 1 1 5 3 3 1 5 1 1 1 1 1 1 1 1 1 1 1 1 1	35 16 17 638 28 305 282 7 37 14 95 52 1 313 7 874 2 709 639 291	5 0 0 0 7 0 35 33 0 0 0 18 7 0 0 329 0 34 125 55	13 0 1 1 83 6 64 121 0 2 0 12 8 1 6 6 2 2 397 0 11 1 82 163 83	18 0 1 1 90 6 99 154 0 2 0 30 15 1 1 122 2 726 0 14 1 136 288 138
Peter Taglianetti Matt Taormina * Patrice Tardif Stephen Tepper Chris Therien Mario Thyer Keith Tkachuk Dave Tomlinson	PC PC ME ME PC ME BU BU	1982-86 2005-09 1990-94 1988-92 1990-93 1987-89 1990-91 1987-91	11 4 2 1 11 18 4	451 56 65 1 764 5 1201 42	18 4 7 0 29 0 538 1	74 8 11 0 130 0 527 3	92 12 18 0 159 0 1065 4
Nick Vachon David Van der Gulik* James Van Riemsdyk* Joe Vitale* Phil Von Stefenelli	BU BU UNH NU BU	1990-91 2002-06 2007-09 2005-09 1987-91	1 5 5 4 2	1 48 324 163 33	0 2 95 8 0	0 11 97 27 5	0 13 192 35 5
Ben Walter David Warsofsky * Casey Wellman * Eric Weinrich Patrick Wey * Brian White Joe Whitney * Ryan Whitney * Colin Wilson * Chris Winnes Daniel Winnik * Andy Wozniewski	UML BU UMA ME BC ME BU BU UNH UNH UML	2002-05 2008-11 2008-10 1985-88 2009-13 1994-98 2007-11 2001-04 2007-09 1987-91 2003-06 1999-00	5 1 4 17 1 1 1 9 5 4 7 4	24 64 54 1157 9 2 1 481 291 33 490 77	1 1 6 70 0 0 50 57 1 49 2	0 1 10 318 3 0 0 209 79 6 101 10	1 2 16 388 3 0 0 259 136 7 150 12
Brandon Yip * Scott Young	BU BU	2005-09 1985-87	5 14	174 1181	29 342	27 414	56 756

GOALTENDERS										
Player Ben Bishop * (ME 05-08) Scott Clemmensen * (BC 97-01) John Curry * (BU 03-07) Ty Conklin (UNH 98-01) Matt DelGuidice (ME 88-90) Rick DiPietro (BU 99-00) Mike Dunham (ME 91-93) Scott Fankhouser (UML 94-99) Brian Foster (UNH 06-10) Scott Gordon (BC 83-86) Jimmy Howard * (ME 02-05) Carter Hutton * (UML 06-10) Scott King (ME 86-90) Michel Larrocque (BU 95-99) David Littman (BC 85-89) Alfie Michaud (ME 96-99) Mike Morrison (ME 98-02) Jon Quick * (UMA 05-07) Bruce Racine (NU 84-88) Dwayne Roloson (UML 90-94) Nolan Schaefer (PC 99-03) Cory Schneider * (BC 04-07) Garth Snow (ME 88-93) Chris Terreri (PC 83-87) Brad Thiessen (NU 06-09) Matt Yeats (ME 99-02)	Yrs 5 12 3 10 2 12 11 2 1 2 1 2 1 3 1 2 1 2 1 3 1 2 1 1 1 1 1 1 1 1 1 1 1 1 1	W 555 733 3 966 2 1300 1411 4 0 2 2 152 20 0 0 0 0 1176 0 227 5 71 135 135 151 135 151 151 151 15	L 31 59 2 67 5 136 178 12 0 16 86 12 0 2 2 1 7 117 3 257 1 41 147 172 1 3	T 111 233 0 21 1 1 366 339 2 0 0 0 37 4 0 0 0 0 0 0 0 0 0 0 0 0 0 0 0 0 0 0	80 8 7 0 177 - 166 5	GAA 2.40 2.77 3.55 2.69 3.87 2.74 3.31 0.00 5.60 2.41 2.63 2.95 5.96 4.35 3.28 2.28 3.13 2.72 1.88 2.12 2.80 3.72 3.04	\$v\% .920 .920 .906 .893 .906 .886 .902 .908 .904 1.000 .813 .868 .794 .844 .871 .915 .881 .908 .920 .925 .901 .893 2.48			

HOCKEY EAST AND THE STANLEY CUP

Many former Hockey East players have found success in the NHL, and several have had their names engraved on the Stanley Cup as well. During the New York Rangers' championship run in 1994, Boston College product Brian Leetch became the first Hockey East alum (and the first American) to win the Conn Smythe Trophy, awarded to the Stanley Cup Tournament's Most Valuable Player. Lou Lamoriello, one of the founding fathers of Hockey East, has sipped from the Cup as an administrator three times with the New Jersey Devils.

Year	Team	Players
1986	Montreal	Steve Rooney (PC)
1991	Pittsburgh	Kevin Stevens (BC), Peter Taglianetti (PC), Scott Young (BU)
1992	Pittsburgh	Shawn McEachern (BU), Kevin Stevens (BC), Peter Taglianetti (PC)
1993	Montreal	Ed Ronan (BU)
1994	NY Rangers	Brian Leetch (BC) - Conn Smythe
1995	New Jersey	Kevin Dean (UNH), Bill Guerin (BC),
	,	Chris Terreri (PC)
1996	Colorado	Scott Young (BU)
1997	Detroit	Doug Brown (BC)
1998	Detroit	Doug Brown (BC)
2000	New Jersey	Jay Pandolfo (BU), Chris Terreri (PC)
2001	Colorado	Chris Drury (BU), Bryan Muir (UNH)
2003	New Jersey	Brian Gionta (BC), Jay Pandolfo (BU)
2007	Anaheim	Dustin Penner (Maine), Joe DiPenta (BU),
		Ryan Shannon (BC)
2008	Detroit	Jimmy Howard (Maine)
2009	Pittsburgh	Hal Gill (PC), Bill Guerin (BC),
		Brooks Orpik (BC), Rob Scuderi (BC)
2012	Los Angeles	Jon Quick (UMass) - Conn Smythe,
		Dustin Penner (Maine), Rob Scuderi (BC)
2013	Chicago	Viktor Stalberg (UVM), Ben Smith (BC)
2014	Los Angeles	Jon Ouick (UMass)

ALUMNI / NHL SUPERLATIVES

NHL CAREER	NHL CAREER MILESTONES								
1000 GAMES PLA	AYED Coll.	Years	Pos	Yrs	GP	G	Α	Р	
Bill Guerin Brian Leetch Keith Tkachuk Scott Young Tony Amonte Eric Weinrich Adrian Aucoin Hal Gill Tom Fitzgerald Mike Grier Keith Carney	BC BC BU BU BU ME BU PC PC BU ME	1989-91 1986-87 1990-91 1985-87 1989-91 1985-88 1991-92 1993-97 1986-88 1993-96 1988-91	F D F F D D D F	19 18 18 14 15 17 18 16 17 14	1263 1205 1201 1181 1174 1157 1108 1108 1097 1060 1018	429 247 538 342 416 70 121 36 139 162 45	427 781 527 414 484 318 278 148 190 221 183	856 1028 1065 756 900 388 399 184 329 383 228	
500 Points Player	Coll.	Years	Pos	Yrs	GP	G	Α	Р	
Keith Tkachuk Brian Leetch Paul Kariya Tony Amonte Bill Guerin Scott Young Craig Janney Kevin Stevens Chris Drury Shawn McEachern John Cullen	BU BC ME BU BC BU BC BU BC BC BU BU BU	1990-91 1986-87 1992-94 1989-91 1985-87 1985-87 1985-87 1983-87 1988-91 1983-87	F D F F F F F F F F F F F F F F F F F F	18 18 14 15 19 14 12 15 12 14	1201 1205 989 1174 1263 1181 760 874 892 911 621	538 247 402 416 429 342 188 329 255 256 187	527 781 587 484 427 414 563 397 360 323 363	1065 1028 989 900 856 756 751 726 615 579 550	
300 Goals Plaver	Coll.	Years	Pos	Yrs	GP	G	Α	Р	
Keith Tkachuk Bill Guerin Tony Amonte Paul Kariya Scott Young Kevin Stevens	BU BC BU ME BU BC	1990-91 1989-91 1989-91 1992-94 1985-87 1983-87	F F F F F	18 19 15 14 14 15	1201 1263 1174 989 1181 874	538 429 416 402 342 329	527 427 484 587 414 397	1065 856 900 989 756 726	
300 Assists Player	Coll.	Years	Pos	Yrs	GP	G	Α	Р	
Brian Leetch Paul Kariya Craig Janney Keith Tkachuk Tony Amonte Scott Young Bill Guerin Kevin Stevens John Cullen Chris Drury Shawn McEachern Eric Weinrich	BC ME BC BU BU BC BC BC BU BU ME	1986-87 1992-94 1985-87 1990-91 1989-91 1985-87 1983-87 1983-87 1994-98 1985-88	D F F F F F F D	18 14 12 18 15 14 19 15 11 10 14	1205 989 760 1201 1174 1181 1263 874 621 892 911 1157	247 402 188 538 416 342 429 329 187 255 256 70	781 587 563 527 484 414 427 397 363 360 323 318	1028 989 751 1065 900 756 856 726 550 615 579 388	

NHL SINGLE-SEASON MILESTONES

100 POINTS

TOO POINTS						
Player	Coll.	Years	NHL Season	G	Α	Р
Kevin Stevens	BC	1983-87	1991-92	54	69	123
Kevin Stevens	BC	1983-87	1992-93	55	56	111
John Cullen	BU	1983-87	1990-91	39	71	110
Paul Kariya	ME	1992-94	1995-96	50	58	108
Craig Janney	BC	1985-87	1992-93	24	82	106
Brian Leetch (D)	BC	1986-87	1991-92	22	80	102
Martin St. Louis	UVM	1993-97	2006-07	43	59	102
Paul Kariya	ME	1992-94	1998-99	39	62	101
50 Goals						
Player	Coll.	Years	NHL Season	G	Α	Р
Kevin Stevens	BC	1983-87	1992-93	55	56	111
Kevin Stevens	BC	1983-87	1991-92	54	69	123
Keith Tkachuk	BU	1990-91	1996-97	52	34	86
Paul Kariya	ME	1992-94	1995-96	50	58	108

FOUR SEASONS CLUB

The Four Seasons Club is an exclusive group that welcomes a player only after he has completed four full seasons in Hockey East and four full seasons as a regular in the NHL. Only 20 players have achieved that milestone in the 30-year history of the league.

Andrew Alberts

Boston College - 2001-05

Shawn Bates

Boston University - 1993-97

Brian Boyle

Boston College - 2003-2007

Bob Corkum

Maine - 1985-89

Kevin Dean

New Hampshire - 1987-91

Chris Drury

Boston University – 1994-98

Hal Gill

Providence - 1993-97

Brian Gionta

Boston College - 1997-2001

Peter Harrold

Boston College - 2002-2006

Dan McGillis

Northeastern – 1992-96

Freddy Meyer

Boston University - 1999-2003

Mark Mowers

New Hampshire - 1994-98

Jay Pandolfo

Boston University - 1992-96

Scott Pellerin

Maine - 1988-92

Fernando Pisani

Providence - 1996-2000

Dwayne Roloson

UMass Lowell - 1990-94

Rob Scuderi

Boston College - 1997-2001

Ryan Shannon

Boston College - 2001-2005

Garth Snow

Maine - 1988-93

Mike Sullivan

Boston University - 1986-90

THE NHL DRAFT

NHL DRAFTEES	PLAYING IN	HOCKE	Y E	AST
Boston College	NHL Team	Rd.	Pick	Year
Chris Calnan (So., F)	Chicago	3rd	79	2012
Thatcher Demko (So., G)	Vancouver	2nd	36	2014
Ryan Fitzgerald (So., F) Adam Gilmour (So., F)	Boston Minnesota	2nd 4th 4th	120	2013 2012
Michael Matheson, (Jr., D)	Florida	4ui 1st	23	2012
lan McCoshen (So., D)	Florida	2nd	31	2013
Sonny Milano (Fr., F)	Columbus	1st	16	2014
Zach Sanford (Fr., F)	Washington	2nd	61	2013
Steve Santini (So., D) Alex Tuch (Fr., F)	New Jersey Minnesota	2nd 1st	16 61 42 18	2013 2014
Boston University	NHL Team			
Robert Baillargeon (So., F)	Ottawa	E 11	100	0010
Matt Grzelcyk (Jr., D)	Boston	4th	85	2012
Brandon Hickey (Fr., D)	Calgary	3rd	64	2014
Jonathan MacLeod (Fr., D)	Tampa Bay San Jose	2nd 5+h	5/ 120	2014 2012
Danny O'Regan (Jr., F) J.J. Piccinich (Fr., F)	Toronto	Δth	103	2012
Doyle Somerby (So., D)	N.Y. Islanders	5th 4th 3rd 2nd 5th 4th 5th	125	2012
Connecticut (1)	NHL Team			
Ryan Segalla (So., F)	Pittsburgh	4th	119	2013
Maine	NHL Team	Rd.	Pick	Year
Blaine Byron (So., F)	Pittsburgh	6th	179	2013
Ben Hutton (Jr., D)	Vancouver	5th	147	2012
Devin Shore (Jr., F) Nolan Vessey (Fr., F)	Dallas	2nd 6th	61	2012 2014
Notan vessey (Fr., F)	Toronto			
Massachusetts	NHL Team		Pick	Year
Ben Gallacher (Jr., D) Brandon Montour (Fr., D)	Florida Anaheim	4th 2nd	93 55	
UMass Lowell Evan Campbell (So., F)	NHL Team Edmonton		128	
	NUU T	ъ.	D: 1	
Merrimack Chris LeBlanc (So., F)	NHL Team Ottawa		Pick 161	Year 2013
New Hampshire	NHL Team	Rd.	Pick	Year
Shane Eiserman (Fr., F)	Ottawa	4th	100	2014
Warren Foegele (Fr., F)	Carolina	3rd	67	2014
Brett Pesce (So., D)	Carolina	3ra	66	2013
Northeastern	NHL Team			
Matt Benning (So., D)	Boston	6th 7th	175	2012
Brendan Collier (So., F) Kevin Roy (Jr., F)	Carolina Anaheim	4th	189 97	2013 2012
Dylan Sikura (Fr. F)	Chicago	6th	178	2014
Notre Dame	NHL Team	Rd.	Pick	Year
Thomas DiPauli (Jr., F)	Washington	4th	100	2012
Anders Bjork (Fr., F)	Boston	5th	146	2014
Jake Evans (Fr., F)	Montreal N.Y. Rangers	7th 3rd	207 72	2014
Steven Fogarty (Jr., F) Vince Hinostroza (So., F)	Chicago	6th	169	2011 2012
Connor Hurley (Fr., F)	Buffalo	2nd	38	2013
Mario Lucia (Jr., F)	Minnesota	2nd	60	2011
Cal Dataraan (Fr. C)	Milliesota	ZIIG		
Cal Petersen (Fr., G)	Buffalo	5th	129	2013
Robbie Russo (Sr., D) Austin Wuthrich (Sr., F)				
Robbie Russo (Sr., D) Austin Wuthrich (Sr., F)	Buffalo N.Y. Islanders Washington	5th 4th	129 95 107	2013 2011 2012
Robbie Russo (Sr., D) Austin Wuthrich (Sr., F) Providence Mark Adams (Sr., D)	Buffalo N.Y. Islanders Washington NHL Team Buffalo	5th 4th 4th Rd. 5th	129 95 107 Pick 134	2013 2011 2012 Year 2009
Robbie Russo (Sr., D) Austin Wuthrich (Sr., F) Providence Mark Adams (Sr., D) Anthony Florentino (So., D)	Buffalo N.Y. Islanders Washington NHL Team Buffalo Buffalo	5th 4th 4th Rd. 5th 5th	129 95 107 Pick 134 143	2013 2011 2012 Year 2009 2013
Robbie Russo (Sr., D) Austin Wuthrich (Sr., F) Providence Mark Adams (Sr., D) Anthony Florentino (So., D) Jon Gillies (Jr., G)	Buffalo N.Y. Islanders Washington NHL Team Buffalo Buffalo Calgary	5th 4th 4th Rd. 5th 5th 3rd	129 95 107 Pick 134 143 75	2013 2011 2012 Year 2009 2013 2012
Robbie Russo (Sr., D) Austin Wuthrich (Sr., F) Providence Mark Adams (Sr., D) Anthony Florentino (So., D) Jon Gillies (Jr., G) John Gilmour (Jr., D)	Buffalo N.Y. Islanders Washington NHL Team Buffalo Buffalo Calgary Calgary	5th 4th 4th Rd. 5th 5th 3rd 7th	129 95 107 Pick 134 143 75 198	2013 2011 2012 Year 2009 2013 2012 2013
Robbie Russo (Sr., D) Austin Wuthrich (Sr., F) Providence Mark Adams (Sr., D) Anthony Florentino (So., D) Jon Gillies (Jr., G) John Gilmour (Jr., D) Mark Jankowski (Jr., F)	Buffalo N.Y. Islanders Washington NHL Team Buffalo Buffalo Calgary Calgary Calgary	5th 4th 4th Rd. 5th 5th 3rd 7th 1st	129 95 107 Pick 134 143 75 198 21	2013 2011 2012 Year 2009 2013 2012 2013 2012
Robbie Russo (Sr., D) Austin Wuthrich (Sr., F) Providence Mark Adams (Sr., D) Anthony Florentino (So., D) Jon Gillies (Jr., G) John Gilmour (Jr., D)	Buffalo N.Y. Islanders Washington NHL Team Buffalo Buffalo Calgary Calgary	5th 4th 4th Rd. 5th 5th 3rd 7th	129 95 107 Pick 134 143 75 198	2013 2011 2012 Year 2009 2013 2012 2013
Robbie Russo (Sr., D) Austin Wuthrich (Sr., F) Providence Mark Adams (Sr., D) Anthony Florentino (So., D) Jon Gillies (Jr., G) John Gilmour (Jr., D) Mark Jankowski (Jr., F) Brian Pinho (Fr., F) Jake Walman (Fr., D)	Buffalo N.Y. Islanders Washington NHL Team Buffalo Buffalo Calgary Calgary Calgary Calgary Washington St. Louis	5th 4th 4th Rd. 5th 5th 3rd 7th 1st 6th 3rd	129 95 107 Pick 134 143 75 198 21 174 82	2013 2011 2012 Year 2009 2013 2012 2013 2012 2013 2014
Robbie Russo (Sr., D) Austin Wuthrich (Sr., F) Providence Mark Adams (Sr., D) Anthony Florentino (So., D) Jon Gillies (Jr., G) John Gilmour (Jr., D) Mark Jankowski (Jr., F) Brian Pinho (Fr., F)	Buffalo N.Y. Islanders Washington NHL Team Buffalo Buffalo Calgary Calgary Calgary Washington	5th 4th 4th Rd. 5th 3rd 7th 1st 6th	129 95 107 Pick 134 143 75 198 21 174	2013 2011 2012 Year 2009 2013 2012 2013 2012 2013

The NHL draft has become an annual flag-waving ceremony for Hockey East as the number of NHL prospects playing in the league continues to grow. Over 50 NHL draftees are slated to suit up for Hockey East teams for the upcoming 2014-2015 season. Over 20 current and future Hockey East student-athletes were selected in the 2014 NHL Entry Draft alone.

Hockey East boasted a league-record five first-round selections in 1986, to go along four first-rounders in 2000 and three in 2007. Boston University's Rick DiPietro is one of only three goalies in NHL history to be taken first overall (by the New York Islanders in 2000) highlighting a group of 38 Hockey East players who were selected in the first round. Nearly 600 NHL draft picks have played in Hockey East in the 30-year history of the league.

Hoo	CKEY E	AST ALL-TIME FIF	RST R OU	JND PICKS
<u>Year</u>	Pick		School	NHL Team
1984	13th	David Quinn	BU	Minnesota
1986	5th	Shawn Anderson	ME	Buffalo
	9th	Brian Leetch	BC	NY Rangers
	11th	Scott Young	BU	Hartford
	13th	Craig Janney	BC	Boston
	17th	Tom Fitzgerald	PC	NY Islanders
1989	5th	Bill Guerin	BC	New Jersey
1990	19th	Keith Tkachuk	BU	Winnipeg
1991	4th	Scott Lachance	BU	NY Islanders
1992	13th	Joe Hulbig	PC	Edmonton
	24th	Peter Ferraro	ME	NY Rangers
1993	4th	Paul Kariya	ME	Anaheim
1994	22nd	Jeff Kealty	BU	Toronto
1996	14th	Marty Reasoner	BC	St. Louis
1999	20th	Barrett Heisten	ME	Buffalo
2000	1st	Rick DiPietro	BU	NY Islanders
	13th	Ron Hainsey	UML	Montreal
	18th	Brooks Orpik	BC	Pittsburgh
	19th	Krys Kolanos	BC	Phoenix
2001	14th	Chuck Kobasew	BC	Calgary
2002	5th	Ryan Whitney	BU	Pittsburgh
	27th	Mike Morris	NU	San Jose
2003	26th	Brian Boyle	BC	Los Angeles
	29th	Patrick Eaves	BC	Ottawa
2004	26th	Cory Schneider	BC	Vancouver
2007	2nd	James van Riemsdyl		Philadelphia
	14th	Kevin Shattenkirk	BU	Colorado
	28th	Nick Petrecki	BC	San Jose
2008	7th	Colin Wilson	BU	Nashville
2009	19th	Chris Kreider	BC	N.Y. Rangers



Chicago

San Jose

Dallas

Calgary

Florida

Minnesota

BC

BU

NU

PC

UNH's James van Riemsdyk was selected 2nd overall in 2007 by the Philadelphia Flyers

2010

2011

2012

2014

24th Kevin Hayes

18th Alex Tuch

28th

14th

21st

24th

Charlie Coyle

Jamie Oleksiak

Mark Jankowski


Michael Matheson

HOCKEY EAST U.S. OLYMPIANS

Team USA's 1980 gold-medal-winning Miracle on Ice squad was led by four Boston University Terriers, including captain Mike Eruzione and starting goaltender Jim Craig. That inspired the first generation of Hockey East superstars, like BC's Brian Leetch and BU's Keith Tkachuk, who would go on to dominate international tournaments for much of the 1990s and lead a group including eight former Hockey East players to capture the silver medal for Team USA at the 2002 Winter Olympic Games in Salt Lake City.

Player	Schoo	l Olympic Years
Tony Amonte	BU	1998, 2002 *
Greg Brown	BC	1988, 1992
Keith Carney	ME	1998
Ted Crowley	BC	1994
Rick DiPietro	BU	2006
Clark Donatelli	BU	1988, 1992
Chris Drury	BU	2002 *, 2006, 2010 *
Mike Dunham	ME	1992, 1994, 2002 *
David Emma	BC	1992
Peter Ferraro	ME	1994
Brian Gionta	BC	2006
Scott Gordon	BC	1992
Bill Guerin	BC	1998, 2002 *, 2006
Steve Heinze	BC	1992
Jimmy Howard	ME	2014
Chris Imes	ME	1994
Craig Janney	BC	1988
Scott Lachance	BU	1992
Jeff Lazaro	UNH	1994
Brian Leetch	BC	1988, 1998, 2002 *
John Lilley	BU	1994
Matt Martin	ME	1994
Shawn McEachern	BU	1992
Marty McInnis	BC	1992
Brooks Orpik	BC	2010 *, 2014
Tom Poti	BU	2002 *
Jonathan Quick	UMA	2010 *, 2014
David Sacco	BU	1994
Joe Sacco	BU	1992
Kevin Shattenkirk	BU	2014
Garth Snow	ME	1994
Kevin Stevens	BC	1988
Tim Sweeney	BC	1992
Chris Terreri	PC	1988
Keith Tkachuk	BU	1992, 1998, 2002 *, 2006
James van Riemsdyk	UNH	2014
Eric Weinrich	ME	1988
Ryan Whitney	BU	2010 *
Scott Young	BU	1988, 1992, 2002 *

^{*} won Silver Medal



Boston University's Keith Tkachuk has skated in four Olympic Games for Team USA



BC's Brooks Orpik skated in the 2010 Olympic Games in Vancouver, helping Team USA to a Silver Medal

WORLD JUNIOR CHAMPIONSHIPS

Taking place in midseason each year, the World Junior Championships features the best junior-age (Under-20yo) players in the world in an Olympic-style competition. Every year, Hockey East sees some of its best young talent showcased on an international stage. The players listed below played for Team USA's WJC squads during their Hockey East careers.

Name	Cabaal	Dee	Va awla)
Name Amonte, Tony	School BU	Pos.	<u>Year(s)</u> 1989, 1990
Arnold, Bill	BC	F	2012
Aufiero, Pat	BU	Ď	2000
Bates, Shawn	BU	F	1995
Bellefeuille, Blake	BC	F	1997
Beran, Marc	BC	F	1990
Boback, Mike	PC	F	1990
Brennan, Rich	BÜ	D	1992
Brickley, Connor	UVM	F	2012
Brown, Greg	BC	Ď	1986, 1987
Capuano, Dave	ME	F	1987
Carney, Keith	ME	D	1990
Clendening, Adam	BU	D	2012
Coleman, Jon	BU	D	1994
Corkum, Bob	ME	F	1987
Coyle, Charlie	BU	F	2011, 2012
Crowley, Ted	BC	D	1988, 1989, 1990
Dean, Kevin	UNH	D	1988
Demko, Thatcher	BC	G	2014
Dion, Tom	BU	D	1989
DiPauli, Thomas	ND	F	2014
DiPietro, Rick	BU	G	2000, 2001
DiSalvatore, Jon	PC	F	2001
Donatelli, Clark	BU	F	1984, 1985
Drury, Chris	BU	F	1996
Dumoulin, Brian	BC	D	2011
Dunham, Mike	ME BC	G F	1991, 1992 2002
Eaves, Ben	BC	F	2002
Eaves, Patrick	BC	F	1988, 1989
Emma, David Ferraro, Chris	ME	F	1992, 1993
Ferraro, Peter	ME	F	1992, 1993
Fitzgerald, Tom	PC	F	1987
Foley, Patrick	UNH	F	2000
Forrest, Justin	BC	D	2001
Gaudreau, Johnny	BC	F	2013
Gaudreau, Rob	PC	F	1990
Gerbe, Nathan	BC	F	2006, 2007
Gillies, Jon	PC	G	2013, 2014
Gionta, Brian	BC	F	1998, 1999
Goepfert, Bobby	PC	G	2003
Grier, Mike	BU	F	1995
Grzelcyk, Matt	BU	D	2014
Guerin, Bill	BC	F	1989, 1990
Hainsey, Ron	UML	D	2000, 2001
Hall, Todd	BC	D	1992, 1993
Hayes, Jimmy	BC	F	2009
Heinke, Mike	PC	G	1991
Heinze, Steve	BC	F F	1989
Heisten, Barrett	ME ND	r F	1999, 2000 2014
Hinostroza, Vince Howard, Jimmy	ME	G	2003
Imes, Chris	ME	D	1991, 1992
Janik, Doug	ME	D	1999, 2000
Janney, Craig	BC	F	1985, 1986
Johnson, Gregg	BU	F	2002
Kane, Shaun	PC	D	1989, 1990
Kealty, Jeff	BÜ	Ď	1996
Kelfer, Mike	BÜ	F	1986, 1987
Kelleher, Chris	BU	D	1995 [°]
Kessel, Blake	UNH	D	2009
Kopecky, Bill	BC	F	1985
Kramer, Brady	PC	F	1993
Kreider, Chris	BC	F	2010, 2011
Lachance, Bob	BU	F	1994
Lachance, Scott	BU	D	1991, 1992

Name	School	Pos.	Year(s)
LaCouture, Dan	BU	F	1997
Lappin, Mike	BU	F	1989
Leach, Jay	PC	D	1998
Leach, Steve	UNH	F	1984, 1985, 1986
Leetch, Brian	BC	D	1985, 1986, 1987
Levesque, Willie	NU	F	2000
Lilley, John	BU	F	1992
McCoshen, lan	BC	D	2014
Meyer, Freddy	BU	D	2001
Moore, Greg	ME	F	2003, 2004
Moran, lan	BC	D	1991
Mottau, Mike	BC	D	1998
Octeau, Jay	BU	D	1985
Orpik, Brooks	BC	D	2000
O'Regan, Danny	BU	F	2014
O'Sullivan, Chris	BU	D	1994
Pandolfo, Jay	BU	F	1994
Pandolfo, Mike	BU	F	1999
Pomichter, Mike	BU	F	1993
Prendergast, Mike	BU	F	1992
Quinn, David	BU	D	1986
Reasoner, Marty	BC	F	1996, 1997
Richards, Mark	UML	G	1989
Sabo, John	BU	F	2000, 2001
Sacco, Joe	BU	F	1989
Santini, Steve	BC	D	2014
Scheifele, Steve	BC	F	1988
Schneider, Cory	BC	G	2005, 2006
Shannon, Ryan	BC	F	2003
Shattenkirk, Kevin	BU	D	2009
Shea, Dan	BC	F	1986
Strait, Brian	BU	D	2008
Sullivan, Mike	BU	F	1988
Sylvia, Mike	BU	F	1996
Tkachuk, Keith	BU	F	1991, 1992
Van Riemsdyk, James	UNH	F	2007, 2008, 2009
Warsofsky, David	BU	D	2010
Weinrich, Eric	ME	D	1985, 1986
Werner, Stephen	UMA	F	2000
Wey, Patrick	BC	D	2011
Whitney, Ryan	BU	D	2002, 2003
Wilson, Colin	BU	F	2008, 2009
Young, Scott	BU	F	1985, 1986, 1987



Friar Jon Gillies was Team USA's starting goaltender

ALUMNI COACHES AND ADMINISTRATORS

The spectrum of former Hockey East players securing high-level coaching and administrative positions is ever-expanding. Below is a partial list of former players that are now in high-level coaching and administrative positions. **Individuals listed in bold competed in Hockey East play.**

NHL HEAD COACHE	ES		NHL Assistant Co	DACHES	
Name	Team	Final Letter	Name	Team	Final Letter
Jack Capuano	New York Islanders	Maine '88	Andrew Allen	Chicago Blackhawks	UVM '01
•			Tim Army	Colorado Avalanche	PC '85
College Head Co.	ACHES		Mike Dunham	New York Islanders	Maine '93
Name	Program	Final Letter	Joe Mullen	Philadelphia Flyers	BC '79
Norm Bazin	UMass Lowell	UML '94	Dwavne Roloson	Anaheim Ducks	UML '94
Bill Beaney	Middlebury	UNH '73	Joe Sacco	Boston Bruins	BU '90
Peter Belisle	UMass Boston	UConn '95	Chris Terreri	New Jersey Devils	PC '86
Rick Bennett	Union	PC '90		•	
Mark Dennehy	Merrimack	BC '91	DIVISION I ASSISTAN	IT COACHES	
Bob Deraney	Providence (women)	BU '87	Name	Program	Final Letter
Brian Durocher	Boston University (women)	BU '78	Mike Ayers	Boston College	UNH '04
Bob Emery	Plattsburgh	BC '86	Greg Brown	Boston College	BC '90
Don Lucia	Minnesota	ND '81	Josh Ciocco	Alaska-Anchorage	UNH '07
Jim Madigan	Northeastern	NU '85	Joe Exter	Ohio State	MC '03
C.J. Marottolo	Sacred Heart	NU '89	Patrick Foley	Northeastern	UNH '04
Mike McShane	Norwich	UNH '71	Joey Gasparini	Vermont	UVM '06
Terry Meagher	Bowdoin	BU '76	Mike Geragosian	Boston University	UML '75
Jim Montgomery	Denver	Maine '93	Steve Greeley	Boston University	BU '04
Bill O'Neill	Salem State	BU '79	Jason Guerrero	Yale	NU '05
David Quinn	Boston University	BU '87	Ben Guite	Maine	Maine '00
Chris Potter	Wesleyan	UConn '93	Jim Healey	Merrimack	MC '07
Dick Umile	New Hampshire	UNH '72	Barrett Heisten	Alaska-Anchorage	Maine '00
Gary Wright	American International	UVM '76	T.J. Jindra	Alaska-Anchorage	ND '07
Jerry York	Boston College	BC '67	Jerry Keefe	Northeastern	PC '00
Jony Tonk	Boston comoge	20 07	David Lassonde	Dartmouth	PC '84
MINOR LEAGUE HEA	AD COACHES		Marty McInnis	Boston College	BC '91
Name	Affiliation	Final Letter	Jim McNiff	Providence	MC '98
Clark Donatelli	Wheeling (ECHL)	BU '87	Dan Meyers	Quinnipiac	UMass '10
John Hynes	Wilkes-Barre (AHL)	BU '97	Scott McDougall	Sacred Heart	UConn '07
Kurt Kleinendorst	Iowa (AHL)	PC '83	Ryan Miller	Massachusetts	UVM '03
Ben Simon	Cincinnati (ECHL)	ND '00	Ben Murphy	Bentley	Maine '05
Dean Stork	Greenville (ECHL)	UMass '99	Albie O'Connell	Boston University	BU '99
Dodn otork	arconvinc (EGIL)	Ollidoo oo	Kevin Patrick	Vermont	ND '92
OTHER HEAD COAC	HES		Joe Pereira	Connecticut	BU '11
Name	Affiliation	Final Letter	Rob Rassey	Harvard	NU '09
Tony Amonte	Thayer Academy	BU '91	Bill Riga	Quinnipiac	UML '96
Mark Carlson	Cedar Rapids (USHL)	UML '93	John Ronan	Union	Maine '05
Mickey Goulet	Italian National Junior	UNH '69	Brock Sheahan	Notre Dame	ND '08
Don Jackson	EC Red Bull Munich	ND '78	Andy Slaggert	Notre Dame	ND '91
Todd Krygier	Muskegon (USHL)	UConn '88	Mike Souza	Connecticut	UNH '00
Shawn McEachern	Rivers School	BU '91	Glenn Stewart	Merrimack	UNH '94
Scott Young	St. Mark's	BU '87	Jason Tapp	Union	BU '02
	ou maino	50 0,	Jim Tortorella	New Hampshire	Maine '81
			Mark White	Brown	UNH '01
			aik miito	Di VIIII	0.11.1 01

NHI ADMINISTRATORS

INHL ADMINISTRATO	RS		
Name	Position	Team	Final Letter
Ron Anderson	Director of Player Recruitment	Chicago Blackhawks	BU '74
Brian Burke	President of Hockey Operations	Calgary Flames	PC '77
Tim Burke	Director of Scouting	San Jose Sharks	UNH '77
Gordie Clark	Director of Player Personnel	New York Rangers	UNH '74
Paul Fenton	Assistant General Manager	Nashville Predators	BU '82
Tom Fitzgerald	Assistant to the General Manager	Pittsburgh Penguins	PC '88
Jack Ferreira	Special Assistant to the General Manager	Los Angeles Kings	BU '66
John Ferguson, Jr.	Executive Director of Player Personnel	Boston Bruins	PC '89
Bill Guerin	Assistant General Manager	Pittsburgh Penguins	BC '91
Jim Hughes	Director of Player Development	Toronto Maple Leafs	PC '89
Jay Heinbuck	Co-Director of Amateur Scouting	Pittsburgh Penguins	NU '86
Jeff Kealty	Chief Amateur Scout	Nashville Predators	BU '98
Chris Lamoriello	Senior Vice President of Hockey Operations	New Jersey Devils	PC '94
Lou Lamoriello	President and General Manager	New Jersey Devils	PC '63
Dave Nonis	Senior Vice President and General Manager	Toronto Maple Leafs	Maine '88
Dave Poile	General Manager and Exec. V.P. of Hockey Operations	Nashville Predators	NU '70
Dave Poulin	Vice President of Hockey Operations	Toronto Maple Leafs	ND '82
Chris Pryor	Director of Scouting	Philadelphia Flyers	UNH '83
Garth Snow	General Manager	New York Islanders	Maine '93

OTHER ADMINISTRATORS

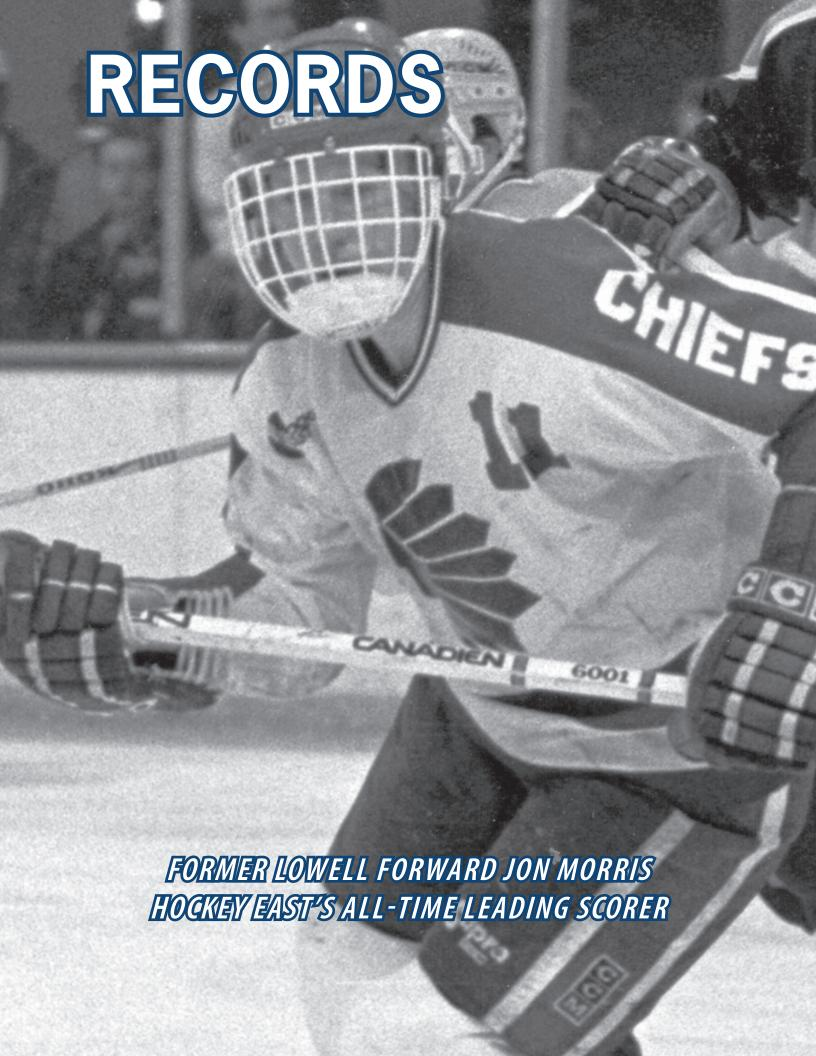
OTHER ADMINISTRATORS							
Name	Position	Affiliation	Final Letter				
Tom Peters	Associate Athletics Director	Boston College	UMass '71				
Jeff Schulman	Senior Associate Athletics Director	Vermont	UVM '89				



Dave Nonis



Garth Snow



TEAM RECORDS SUMMARY

The records listed here reflect only regular season games played within the conference schedule. From the 1984-85 season to the 1988-89 season, Hockey East teams played a slate of conference games that overlapped with the WCHA conference schedule, all of which counted towards the regular season standings and records.

Wins and Losses

Best Win Pct.: .938 Maine (22-1-1 in 1992-93) Most Wins: 26 Boston College (1986-87) Most Losses: 27 Lowell (1985-86) New Hampshire (1987-88) Fewest Losses: 1 Maine (1992-93)

Fewest Wins: 1 Merrimack (2004-05) Boston College (1986-87) Most Home Wins: 15 Most Road Wins: 12 Boston College (1984-85, 1985-86)

Maine (1992-93)

Boston University (2006-07) Most Ties: 8

Maine (2012-13) Most OT Games: 10 Maine (2012-13)

STREAKS

Winning: 16 Maine (11/7/92 to 2/13/93) Unbeaten: 30 Maine (27-0-3; 1/25/92 to 2/13/93) Winless: 25 Merrimack (0-24-1; 11/12/04 to 11/26/05) Losing: 20 Merrimack (12/4/04 to 11/26/05)

Home Winning: 17 Boston College (12/5/89 to 2/7/91) Home Unbeaten: 30 New Hampshire (21-0-9; 11/7/98 to 1/19/01) Home Winless: 13 Merrimack (0-13-0; 11/13/04 to 11/18/05) Merrimack (11/13/04 to 11/18/05) Home Losing: 13

Road Winning: 12 Maine (11/7/92 to 2/27/93) Road Unbeaten: 17 Maine (16-0-1; 2/7/92 to 2/27/93) Road Winless: 23 Merrimack (0-20-3; 1/31/04 to 1/21/06) Road Losing: 16 New Hampshire (2/10/85 to 2/6/86)

TEAM SCORING

Most Goals Scored season: 203 game: 15 both teams: 21

period: 7

Boston College (1/17/92 vs. NU) New Hampshire (2/14/97 vs. PC) both teams: 10 Boston U. 5, No. Michigan 5 (1/18/86) Boston U. 5, Wisconsin 5 (1/13/88)

Boston College (1986-87)

Boston College (1/30/85 vs. UL) Boston College 15, Lowell 6 (1/30/85)

Most Goals Per Game: 6.35 Boston College (1986-87) Fewest Goals Scored: 28 Merrimack (2006-07) Fewest Goals Per Game: 1.04 Merrimack (2006-07) Fewest Goals Allowed: 42 Maine (2003-04) Lowest GAA: 1.75 Maine (2003-04) Most Goals Allowed: 188 New Hampshire (1985-86) Highest GAA: 6.09 Merrimack (1989-90)

Fastest Two Goals one team: 0:04

Lowell (1/3/87 at Minnesota) Boston University (11/30/87 vs. Denver)

Fastest Three Goals -

one team: 0:24 Lowell (1/26/85 vs. Maine) both teams: 0:15 Maine vs. Merrimack (2/15/91)

Fastest Four Goals -

one team: 1:16 New Hampshire vs. Merrimack (11/8/97) both teams: 1:01 Maine vs. Merrimack (2/15/91)

SPECIAL TEAMS

Best Power Play: 33.9% (50 of 118) Maine (1990-91) Lowest Power Play: 7.6% (10 of 131) Merrimack (2006-07) Best Penalty Kill: 93.5% (100 of 107) New Hampshire (2000-01) Lowest Penalty Kill: 66.7% (98 of 147) Lowell (1985-86)

Most Power Play Goals -

season: 50 Maine (1990-91)

Boston University (11/8/88 vs. PC) game: 6

UMass Lowell (1/15/95 vs. MC) New Hampshire (1/12/96 vs.UML) New Hampshire (1/29/05 vs. UML) Merrimack vs. Providence (11/4/94)

both teams: 10 period: 4

New Hampshire (1/29/05 vs. UML)

Most Shorthanded Goals —

season: 13 Boston University (1995-96) game: 3 Boston University (11/4/95 vs. NU) Boston College (1/6/95 vs. UMass)

Maine (1/23/04 at BU)

Most Penalty Minutes

season: 694 Northeastern (1984-85) game: 144 Maine (1/24/04 at BU)

both teams: 268 Maine at Boston University (1/24/04)

period: 138 Maine (1/24/04 at BU)

both teams: 256 Maine at Boston University (1/24/04)

Fewest Penalty Minutes -

season: 156 New Hampshire (2013-14)

game, both: 0 Boston College vs. Massachusetts (1/7/02)



Jim Montgomery captained the 1992-93 Maine team that went 22-1-1 in league play and 42-1-2 overall.

INDIVIDUAL RECORDS SUMMARY

INDIVIDUAL SCORING

Most Points —

career: 177 Jon Morris, Lowell (1984-88) Craig Janney, BC (1986-87) season: 74 game: 7 Four times - Last by Mike Kelfer, BU

and Dave Tomlinson, BU (11/8/88 vs. PC)

Lyle Wildgoose, PC (2/5/88 vs. Maine) period: 5 Brian Gionta, BC (1/27/01 vs. Maine)

Most Goals -

career: 83 Brian Gionta, BC (1997-2001) Scott Harlow, BC (1985-86) season: 32

game: 5 Jay Mazur, Maine (2/7/87 vs. Lowell) Joe Flanagan, UNH (1/3/89 at Lowell)

Brian Gionta, BC (1/27/01 vs. Maine) Brian Flynn, Maine (2/19/10 vs. UMass Lowell)

period: 5 Brian Gionta, BC (1/27/01 vs. Maine)

Most Assists -

career: 103 Jon Morris, Lowell (1984-88) season: 51 Craig Janney, BC (1986-87)

game: 5 Seven times

Last by Johnny Gaudreau, BC (1/18/14 vs. ME)

period: 4 Bob Lachance, BU (3/4/95 vs. BC)

Most Power Play Goals -

Jeff Daw, UML (1992-96) career: 31

Brian Gionta, BC (1997-2001) David Emma, BC (1989-90)

season: 15 game: 4 Jay Mazur, Maine (2/7/87 vs. UML)

Most Shorthanded Goals -

career: 8 Mark Mowers, UNH (1994-98)

season: 5 Three times

Last by Jay Pandolfo, BU (1995-96)

game: 3 Jay Pandolfo, BU (11/4/95 vs. NU)

Most Hat Tricks -

Brian Gionta, BC (1997-2001) career: 7

season: 3 Three times

Last by Jay Pandolfo, BU (1995-96)

DEFENSEMAN SCORING

Most Points —

career: 107 Rob Cowie, NU (1987-91) season: 39 Dominic Campedelli, BC (1984-85) Brian Leetch, BC (1986-87)

Jack Capuano, Maine (1/30/88 vs. UNH) game: 6

Most Goals -

career: 34 Rob Cowie, NU (1987-91) season: 13 Rob Cowie, NU (1990-91)

game: 3 Several times

Last by Thomas Pöck, UMass (1/5/03 vs. PC)

Most Assists —

career: 79 Mike Mottau, BC (1996-00) Dominic Campedelli, BC (1984-85) season: 35

game: 4 Several times

Last by Trevor van Riemsdyk, UNH (1/26/13 vs. MC)

Freshman Scoring

Most Points -

season: 63 Paul Kariya, Maine (1992-93) game: 7 Lyle Wildgoose, PC (2/5/88 vs. Maine) Lyle Wildgoose, PC (2/5/88 vs. Maine) period: 5

Most Goals —

season: 22 Brian Gionta, BC (1997-98)

Joe Flanagan, UNH (1/3/89 at Lowell) game: 5 period: 3 Lyle Wildgoose, PC (2/5/88 vs. Maine)

Most Assists -

season: 48 Paul Kariya, Maine (1992-93) game: 5 Paul Kariya, Maine (12/5/92 vs. NU)

period: 3 Several times

INDIVIDUAL MISCELLANEOUS

Fastest two goals: 0:10 Fastest three goals: 3:10 Longest point streak: 23 games

Longest goalie win streak: 11 Longest shutout streak: 232:42

Brian Gionta, BC (11/21/00 vs MC) Mike Kelfer, BU (11/8/88 vs. PC) Paul Kariya, Maine (1992-93) Kevin Regan, UNH (2006-07) Steven Summerhays, ND (2013-14)

THE LAST TIME

One team scored...

#Goals **Final Score**

BC 7 vs. Maine 2 (1/18/14) 8/9 UNH 9 at UMass 0 (11/9/13) 10/11 at Merrimack 11, UMass 2 (2/5/11) 12 at Maine 12, UMass 2 (2/14/98) 13/14 at Maine 14, Merrimack 1 (11/13/92) at BC 15, Lowell 6 (1/30/85) 15

5 goals in one period: Maine (2/26/10 vs. Merrimack)

Two teams combined to score...

Final Score #Goals

14 Fat BC 7, Northeastern 7 (2/18/11) 15 at Maine 9, Boston U. 6 (3/1/02) at Merrimack 11, BC 5 (2/15/97) 16 Boston U. 12, Providence 6 (3/5/93) 17/18

A player scored

Feat **Plaver**

4/5 goals Brian Flynn, Maine (2/19/10 vs. UMass Lowell) Johnny Gaudreau, BC (1/18/14 vs. Maine) 5 assists 6 points Johnny Gaudreau, BC (3/9/13 vs. Vermont) 3 PPG Gustav Nyquist, Maine (2/4/11 vs. UNH) 2 SHG Josh Soares, Maine (12/9/06 vs. NU)

Goalies

Clay Witt, NU (12/17/13 at UVM; 44) 40 saves in a shutout Clay Witt, NU (12/6/13 vs. PC; 52) 50+ saves

SCORING RECORDS (CAREER) (Regular season Hockey East league games ONLY)

POINTS

Rk.	Name	Seasons	GP	G	Α	Pts
						1 13
1.	Jon Morris, UL	1984-88	121	74	103	177
2.	David Emma, BC	1987-91	91	67	94	161
3.	John Cullen, BU	1984-87	98	64	89	153
4.	Dan Shea, BC	1984-88	122	56	94	150
	,					
5.	Dave Capuano, ME	1986-89	80	65	83	148
6.	Jim Montgomery, ME	1989-93	87	49	97	146
7.	Brian Gionta, BC	1997-01	96	83	61	144
	Jason Krog, UNH	1995-99	96	53	91	144
9.	Mike Kelfer, BU	1985-89	107	67	72	139
10.	Kevin Heffernan, NU	1984-88	121	56	82	138
11.	Mark Mowers, UNH	1994-98	93	53	82	135
12.	,	1994-98	94	74	59	133
	Chris Drury, BU					
13.	Gord Cruickshank, PC	1984-88	117	81	50	131
14.	Kevin Stevens, BC	1984-87	97	56	69	125
15.	Scott Harlow, BC	1984-86	96	56	67	123
	Darren Haydar, UNH	1998-02	96	56	67	123
17.	Ken Hodge, BC	1984-87	76	42	79	121
18.	Rob Gaudreau, PC	1988-92	88	57	63	120
	Cory Larose, ME	1996-00	92	39	81	120
20.	David Sacco, BU	1988-93	91	43	75	118
۷٠.			95	42	76	118
	Steve Kariya, ME	1995-99				
	Brian Flynn, Maine	2008-12	108	50	68	118
	David O'Brien, NU	1985-88	117	51	67	118
24.	Mike Boback, PC	1988-92	80	47	68	115
	Christian Sbrocca, UML	1992-96	95	37	78	115
26.	Eric Boguniecki, UNH	1993-97	90	48	66	114
	Tim Sweeney, BC	1985-89	97	57	57	114
28.	Clark Donatelli, BU	1984-87	98	49	62	111
29.	Harry Mews, NU	1987-90	92	41	69	110
<i>LJ</i> .	David Tomlinson, BU	1987-91	92	45	65	110
31.	Peter MacArthur, BU	2004-08	104	47	62	109
32.	Rejean Stringer, MC	1995-99	93	38	70	108
33.	Joe Flanagan, UNH	1988-92	88	56	51	107
	Rob Cowie, NU (D)	1988-91	93	34	73	107
35.	Jean-Yves Roy, ME	1989-92	63	53	53	106
	Scott Pellerin, ME	1988-92	81	57	49	106
	Jordon Shields, NU	1993-96	94	40	66	106
38.	Marty Reasoner, BC	1995-98	71	45	59	104
	Jeff Farkas, BC	1996-00	94	46	58	104
	Brian Gibbons, BC	2007-11	107	33	71	104
	Wade MacLeod, NU	2007-11	107	46	58	104
	,					
40	Mike McHugh, ME	1984-88	109	47	57	104
43.	Ben Eaves, BC	2000-04	71	32	71	103
	Chad Quenneville, PC	1991-95	91	53	50	103
	Tony Voce, BC	2000-04	94	53	50	103
46.	Mike Souza, UNH	1996-00	96	40	62	102
47.	James Richmond, UNH	1984-87	91	38	63	101
48.	Rod Isbister, NU	1983-86	65	44	56	100
	Shawn Wansborough, ME		85	51	49	100
	Craig Charron, UML	1986-90	103	46	54	100
			117	40	58	100
	Tim Hanley, UNH	1984-88	11/	42	ეგ	100

POINTS PER GAME (minimum of 50 games)

Rk.	Name	Seasons	GP	G	Α	Pts	PPG
1.	Dave Capuano, ME	1986-89	80	65	83	148	1.85
2.	Scott Harlow, BC	1984-86	68	61	63	124	1.82
3.	David Emma, BC	1987-91	91	67	94	161	1.77
4.	Craig Janney, BC	1985-87	56	33	64	97	1.73
5.	Jim Montgomery, ME	1989-93	87	49	97	146	1.68
	Jean-Yves Roy, ME	1989-92	63	53	53	106	1.68
7.	Ken Hodge, BC	1984-87	76	42	79	121	1.59
8.	Steve Heinze, BC	1988-91	63	54	45	99	1.57
9.	John Cullen, BU	1984-87	98	64	89	153	1.56
10.	Rod Isbister, NU	1984-86	65	44	56	100	1.54

GOALS

Rk.	Name	Seasons	GP	G	A	<u>Pts</u>
1.	Brian Gionta, BC	1997-01	96	83	61	144
2.	Gord Cruickshank, PC	1984-88	117	81	50	131
3.	Chris Drury, BU	1994-98	94	74	59	133
	Jon Morris, UL	1984-88	121	74	103	177
5.	David Emma, BC	1987-91	91	67	94	161
	Mike Kelfer, BU	1985-89	107	67	71	138
7.	Dave Capuano, ME	1986-89	80	65	83	148
8.	John Cullen, BU	1984-87	98	64	89	153
9.	Scott Harlow, BC	1984-86	68	61	63	124
10.	Scott Pellerin, ME	1988-92	81	57	49	106
	Rob Gaudreau, PC	1988-92	88	57	63	120
	Tim Sweeney, BC	1985-89	97	57	57	114

GOALS PER GAME (minimum of 50 games)

Rk.	Name	Seasons	GP	G	Α	Pts	GPG
1.	Scott Harlow, BC	1984-86	68	61	63	124	0.90
2.	Brian Gionta, BC	1997-01	96	83	61	144	0.86
	Steve Heinze, BC	1988-91	63	54	45	99	0.86
4.	Jean-Yves Roy, ME	1989-92	63	53	53	106	0.84
5.	Dave Capuano, ME	1986-89	80	65	83	148	0.81
6.	Chris Drury, BU	1994-98	94	74	59	133	0.79
7.	David Emma, BC	1987-91	91	67	94	161	0.74
8.	Scott Pellerin, ME	1988-92	81	57	49	106	0.70
9.	Gord Cruickshank, PC	1984-88	117	81	50	131	0.69
	Eric Nickulas, UNH	1994-97	70	48	26	74	0.69

Assists

	U.U.U					
Rk.	Name	Seasons	GP	G	Α	Pts Pts
1.	Jon Morris, UL	1984-88	121	74	103	177
2.	Jim Montgomery, ME	1989-93	87	49	97	146
3.	David Emma, BC	1987-91	91	67	94	161
	Dan Shea, BC	1984-88	122	56	94	150
5.	Jason Krog, UNH	1995-99	96	53	91	144
6.	John Cullen, BU	1984-87	98	64	89	153
7.	Dave Capuano, ME	1986-89	80	65	83	148
8.	Mark Mowers, UNH	1994-98	93	53	82	135
	Kevin Heffernan, NU	1984-88	121	56	82	138
10.	Cory Larose, ME	1996-00	92	39	81	120

Assists Per Game (minimum of 50 games)

Rk.	Name	Seasons	GP	G	Α	Pts	APG
1.	Craig Janney, BC	1985-87	56	33	64	97	1.14
2.	Jim Montgomery, ME	1989-93	87	49	97	146	1.11
3.	Dave Capuano, ME	1986-89	80	65	83	148	1.04
	Ken Hodge, BC	1984-87	76	42	79	121	1.04
5.	David Emma, BC	1987-91	91	67	94	161	1.03
6.	Ben Eaves, BC	2000-04	71	32	71	103	1.00
7.	Doug Brown, BC	1984-86	64	33	62	95	0.97
8.	Jason Krog, UNH	1995-99	96	53	91	144	0.95
	Tom Nolan, UNH	1994-98	58	34	55	89	0.95
10.	Scott Harlow, BC	1984-86	68	61	63	124	0.93

SCORING RECORDS (SEASON) (Regular season Hockey East league games ONLY)

POINTS

Rk.	Name	Season	GP	G	Α	Pts
1.	Craig Janney, BC	1986-87	30	23	51	74
2.	Scott Harlow, BC	1985-86	34	32	35	67
3.	Jay Heinbuck, NU	1985-86	34	27	38	65
4.	Paul Kariya, ME!	1992-93	24	15	48	63
5.	Dan Shea, BC	1986-87	31	20	40	60
	Tim Army, PC	1984-85	34	21	39	60
7.	Dave Capuano, ME	1987-88	26	25	34	59
	John Cullen, BU	1985-86	34	20	39	59
9.	Kevin Stevens, BC	1986-87	32	30	28	58
10.	Scott Harlow, BC	1984-85	34	29	28	57
	(last to reach 50 points	- Jason Kro	g, UNH;	53 in 19	998-99)	

Points Per Game (minimum of 15 games)

Rk.	Name	Season	GP	G	Α	Pts	PPG
1.	Paul Kariya, ME!	1992-93	24	15	48	63	2.63
2.	Craig Janney, BC	1986-87	30	23	51	74	2.47
3.	David Emma, BC	1990-91	21	20	31	51	2.43
4.	Dave Capuano, ME	1987-88	26	25	34	59	2.27
5.	Jason Krog, UNH	1998-99	24	20	33	53	2.21
6.	David Emma, BC	1989-90	21	20	23	43	2.05
	Jean-Yves Roy, ME	1990-91	21	19	24	43	2.05
8.	Jim Montgomery, ME	1992-93	24	17	32	49	2.04
9.	Jim Montgomery, ME	1990-91	21	12	30	42	2.00
10.	Scott Harlow, BC	1985-86	34	32	35	67	1.97

GOALS

Rk.	Name	Season	GP	G	Α	Pts
1.	Scott Harlow, BC	1985-86	34	32	35	67
2.	Kevin Stevens, BC	1986-87	32	30	28	58
3.	Tim Sweeney, BC	1986-87	31	29	16	45
	Gord Cruickshank, PC	1985-86	33	29	15	44
	Scott Harlow, BC	1984-85	34	29	28	57
6.	Gord Cruickshank, PC	1986-87	30	28	16	44
7.	Chris Drury, BU	1996-97	24	27	14	41
	Jay Heinbuck, NU	1985-86	34	27	38	65
	Bob Sweeney, BC	1984-85	34	27	24	51
10.	Cal Ingraham, ME	1992-93	24	26	19	45
	(last to reach 25 goals	 Brian Gion 	ta. BC:	25 in 200	00-01)	

GOALS PER GAME (minimum of 15 games)

Rk.	Name	Season	GP	G	Α	Pts	GPG
1.	Chris Drury, BU	1996-97	24	27	14	41	1.13
2.	Scott Pellerin, ME	1991-92	21	23	10	33	1.10
3.	Cal Ingraham, ME	1992-93	24	26	19	45	1.08
4.	Bill Guerin, BC	1990-91	21	22	11	33	1.05
	Steve Heinze, BC	1989-90	19	20	17	37	1.05
6.	Brian Gionta, BC	2000-01	24	25	10	35	1.04
7.	Jeff Flaherty, UL	1987-88	22	22	11	33	1.00
	Derek Bekar, UNH	1997-98	21	21	13	34	1.00
9.	Dave Capuano, ME	1987-88	26	25	34	59	0.96
	Dave Capuano, ME	1988-89	25	24	19	43	0.96
	Colin Hemingway, UNH	2001-02	24	23	13	36	0.96
	Chris Drury, BU	1995-96	23	22	20	42	0.96

Assists

Rk.	Name	Season	GP	G	Α	Pts
1.	Craig Janney, BC	1986-87	30	23	51	74
2.	Paul Kariya, ME!	1992-93	24	15	48	63
3.	Dan Shea, BC	1986-87	31	20	40	60
4.	Tim Army, PC	1984-85	34	21	39	60
	John Cullen, BU	1985-86	34	20	39	59
6.	Jay Heinbuck, NU	1985-86	34	27	38	65
7.	Ken Hodge, BC	1984-85	30	13	36	49
	Doug Brown, BC	1985-86	30	12	36	48
9.	Dom Campedelli, BC (D)	1984-85	33	4	35	39
	Scott Harlow, BC	1985-86	34	32	35	67
	(last to reach 30 assists	s – Jason Kr	og, UNH	l; 33 in 1	1998-99)	

Assists Per Game (minimum of 15 games)

Rk.	Name	Season	GP	G	Α	Pts	APG
1.	Paul Kariya, ME!	1992-93	24	15	48	63	2.00
2.	Craig Janney, BC	1986-87	30	23	51	74	1.70
3.	Keith Carney, ME (D)	1990-91	21	1	31	32	1.48
	David Emma, BC	1990-91	21	20	31	51	1.48
5.	Jim Montgomery, ME	1990-91	21	12	30	42	1.43
6.	Jason Krog, UNH	1998-99	24	20	33	53	1.38
7.	Jim Montgomery, ME	1992-93	24	17	32	49	1.33
8.	Dave Capuano, ME	1987-88	26	25	34	59	1.31
9.	Dan Shea, BC	1986-87	31	20	40	60	1.29
	Tom Nolan, UNH	1997-98	24	11	31	42	1.29
	Rick Bennett, PC	1988-89	17	9	22	31	1.29

! - rookie



BU sniper Chris Drury scored 27 goals in 24 games (a record 1.13 goals per game) in 1996-97.

DEFENSEMEN SCORING RECORDS (CAREER) (Regular season Hockey East league games ONLY)

Points										
Name	Seasons	GP	G	Α	Pts					
Rob Cowie, NU	1987-91	93	34	73	107					
Mike Mottau, BC	1996-00	96	14	79	93					
Jack Capuano, ME	1985-88	90	25	67	92					
Greg Brown, BC	1986-90	77	21	67	88					
Shawn Whitham, PC	1984-88	119	29	56	85					
David Cullen, ME	1995-99	93	22	60	82					
Jim Hughes, PC	1985-89	102	19	55	74					
Dan McGillis, NU	1992-96	95	19	54	73					
Jon Coleman, BU	1993-97	90	16	55	71					
Claude Lodin, NU	1984-88	106	11	59	70					
	Rob Cowie, NU Mike Mottau, BC Jack Capuano, ME Greg Brown, BC Shawn Whitham, PC David Cullen, ME Jim Hughes, PC Dan McGillis, NU Jon Coleman, BU	Name Seasons Rob Cowie, NU 1987-91 Mike Mottau, BC 1996-00 Jack Capuano, ME 1985-88 Greg Brown, BC 1986-90 Shawn Whitham, PC 1984-88 David Cullen, ME 1995-99 Jim Hughes, PC 1985-89 Dan McGillis, NU 1992-96 Jon Coleman, BU 1993-97	Name Seasons GP Rob Cowie, NU 1987-91 93 Mike Mottau, BC 1996-00 96 Jack Capuano, ME 1985-88 90 Greg Brown, BC 1986-90 77 Shawn Whitham, PC 1984-88 119 David Cullen, ME 1995-99 93 Jim Hughes, PC 1985-89 102 Dan McGillis, NU 1992-96 95 Jon Coleman, BU 1993-97 90	Name Seasons GP G Rob Cowie, NU 1987-91 93 34 Mike Mottau, BC 1996-00 96 14 Jack Capuano, ME 1985-88 90 25 Greg Brown, BC 1986-90 77 21 Shawn Whitham, PC 1984-88 119 29 David Cullen, ME 1995-99 93 22 Jim Hughes, PC 1985-89 102 19 Dan McGillis, NU 1992-96 95 19 Jon Coleman, BU 1993-97 90 16	Name Seasons GP G A Rob Cowie, NU 1987-91 93 34 73 Mike Mottau, BC 1996-00 96 14 79 Jack Capuano, ME 1985-88 90 25 67 Greg Brown, BC 1986-90 77 21 67 Shawn Whitham, PC 1984-88 119 29 56 David Cullen, ME 1995-99 93 22 60 Jim Hughes, PC 1985-89 102 19 55 Dan McGillis, NU 1992-96 95 19 54 Jon Coleman, BU 1993-97 90 16 55					

POINTS PER GAME (minimum of 50 games)

Rk.	Name	Seasons	GP	G	Α	Pts	PPG
1.	Rob Cowie, NU	1987-91	93	34	73	107	1.15
2.	Greg Brown, BC	1986-90	77	21	67	88	1.14
3.	Jack Capuano, ME	1985-88	90	25	67	92	1.02
	Keith Carney, ME	1988-91	62	6	57	63	1.02
5.	Mike Mottau, BC	1996-00	96	14	79	93	0.97
6.	David Cullen, ME	1995-99	93	22	60	82	0.88
7.	Eric Weinrich, ME	1985-87	62	11	40	51	0.82
8.	Jon Coleman, BU	1993-97	90	16	55	71	0.79
9.	Jayme Filipowicz, UNH	1996-00	69	9	45	54	0.78
10.	Dan McGillis, NU	1992-96	95	19	54	73	0.77

GOALS

· · · · · · · · · · · · · · · · · · ·					
Name	Seasons	GP	G	Α	Pts
Rob Cowie, NU	1987-91	93	34	73	107
Shawn Whitham, PC	1984-88	119	29	56	85
Jack Capuano, ME	1985-88	90	25	67	92
David Cullen, ME	1995-99	93	22	60	82
Greg Brown, BC	1986-90	77	21	67	88
Garrett Noonan, BU	2010-14	96	21	27	48
Thomas Pöck, UMA	2002-04	46	19	16	35
Brian Yandle, UNH	2002-06	91	19	40	59
Dan McGillis, NU	1992-96	95	19	54	73
Jim Hughes, PC	1985-89	102	19	55	74
Matt Gilroy, BU	2005-09	105	19	39	58
	Rob Cowie, NU Shawn Whitham, PC Jack Capuano, ME David Cullen, ME Greg Brown, BC Garrett Noonan, BU Thomas Pöck, UMA Brian Yandle, UNH Dan McGillis, NU Jim Hughes, PC	Rob Cowie, NU 1987-91 Shawn Whitham, PC 1984-88 Jack Capuano, ME 1985-88 David Cullen, ME 1995-99 Greg Brown, BC 1986-90 Garrett Noonan, BU 2010-14 Thomas Pöck, UMA 2002-04 Brian Yandle, UNH 2002-06 Dan McGillis, NU 1992-96 Jim Hughes, PC 1985-89	Rob Cowie, NU 1987-91 93 Shawn Whitham, PC 1984-88 119 Jack Capuano, ME 1985-88 90 David Cullen, ME 1995-99 93 Greg Brown, BC 1986-90 77 Garrett Noonan, BU 2010-14 96 Thomas Pöck, UMA 2002-04 46 Brian Yandle, UNH 2002-06 91 Dan McGillis, NU 1992-96 95 Jim Hughes, PC 1985-89 102	Rob Cowie, NU 1987-91 93 34 Shawn Whitham, PC 1984-88 119 29 Jack Capuano, ME 1985-88 90 25 David Cullen, ME 1995-99 93 22 Greg Brown, BC 1986-90 77 21 Garrett Noonan, BU 2010-14 96 21 Thomas Pöck, UMA 2002-04 46 19 Brian Yandle, UNH 2002-06 91 19 Dan McGillis, NU 1992-96 95 19 Jim Hughes, PC 1985-89 102 19	Rob Cowie, NU 1987-91 93 34 73 Shawn Whitham, PC 1984-88 119 29 56 Jack Capuano, ME 1985-88 90 25 67 David Cullen, ME 1995-99 93 22 60 Greg Brown, BC 1986-90 77 21 67 Garrett Noonan, BU 2010-14 96 21 27 Thomas Pöck, UMA 2002-04 46 19 16 Brian Yandle, UNH 2002-06 91 19 40 Dan McGillis, NU 1992-96 95 19 54 Jim Hughes, PC 1985-89 102 19 55

GOALS PER GAME (minimum of 50 games)


Rk.	Name	Seasons	GP	G	Α	Pts	GPG
1.	Rob Cowie, NU	1987-91	93	34	73	107	0.37
2.	Jack Capuano, ME	1985-88	90	25	67	92	0.28
3.	Greg Brown, BC	1986-90	77	21	67	88	0.27
	Chris Therien, PC	1990-93	66	18	31	28	0.27
5.	Shawn Whitham, PC	1984-88	119	29	56	85	0.24
6.	David Cullen, ME	1995-99	93	22	60	82	0.24
7.	Garrett Noonan, BU	2010-14	96	21	27	48	0.22
8.	Brian Yandle, UNH	2002-06	91	19	40	59	0.21
	Mike Nicholishen, UML	1994-98	90	19	42	61	0.21
10.	Dan McGillis, NU	1992-96	95	19	54	73	0.20

Assists

Rk.	Name	Seasons	GP	G	Α	Pts
1.	Mike Mottau, BC	1996-00	96	14	79	93
2.	Rob Cowie, NU	1987-91	93	34	73	107
3.	Greg Brown, BC	1986-90	77	21	67	88
	Jack Capuano, ME	1985-88	90	25	67	92
5.	David Cullen, ME	1995-99	93	22	60	82
6.	Claude Lodin, NU	1984-88	106	11	59	70
7.	Keith Carney, ME	1988-91	62	6	57	63
	Shawn Whitham, PC	1984-88	119	29	56	85
9.	Jon Coleman, BU	1993-97	90	16	55	71
	Jim Hughes, PC	1985-89	102	19	55	74

Assists Per Game (minimum of 50 games)

Rk.	Name	Seasons	GP	G	Α	Pts	APG
1.	Keith Carney, ME	1988-91	62	6	57	63	0.92
2.	Greg Brown, BC	1986-90	77	21	67	88	0.87
3.	Mike Mottau, BC	1996-00	96	14	79	93	0.82
4.	Rob Cowie, NU	1987-91	93	34	73	107	0.78
5.	Jack Capuano, ME	1985-88	90	25	67	92	0.74
6.	David Cullen, ME	1995-99	93	22	60	82	0.65
	Jayme Filipowicz, UNH	1996-00	69	9	45	54	0.65
	Eric Weinrich, ME	1985-87	62	11	40	51	0.65
9.	Jon Coleman, BU	1993-97	90	16	55	71	0.61
10.	Ed Campbell, UML	1993-96	68	11	41	52	0.60



Rob Cowie averaged 1.15 points per league game (a Hockey East record for defensemen) during his prestigious career at Northeastern. BC's Greg Brown (No. 4 in this photo) is a close second on the all-time list.

DEFENSEMEN SCORING RECORDS (SEASON)(Regular season Hockey East league games ONLY)

Pol	INTS					
Rk.	Name	Season	GP	G	Α	Pts
1.	Brian Leetch, BC!	1986-87	30	8	31	39
	Dom Campedelli, BC	1984-85	33	4	35	39
3.	Jack Capuano, ME	1986-87	32	8	29	37
4.	Eric Weinrich, ME	1986-87	31	9	27	36
	Jim Averill, NU	1984-85	33	6	30	36
6.	Jeff Tory, ME	1994-95	24	6	29	35
	Rob Cowie, NU	1988-89	26	7	28	35
8.	Jack Capuano, ME	1987-88	25	9	24	33
	Peter Herms, UNH	1984-85	34	6	27	33
10.	Keith Carney, ME	1990-91	21	1	31	32
	Greg Brown, BC	1988-89	26	9	23	32
	Greg Brown, BC!	1986-87	30	9	23	32
	(last to reach 30 points	- Jim Fahev, Nl	J. and P	eter N	letcalf.	ME.

Points Per Gam	IE (minimun	n of 1	5 gan	nes)		
Rk. Name	Season	GP	G	Α	Pts	PPG
1. Keith Carney, ME	1990-91	21	1	31	32	1.52
Rob Cowie, NU	1989-90	20	8	22	30	1.50
Jeff Tory, ME	1994-95	24	6	29	35	1.46
Rob Cowie, NU	1990-91	21	13	16	29	1.38
Rob Cowie, NU	1988-89	26	7	28	35	1.35
6. Jack Capuano, ME	1987-88	25	9	24	33	1.32
7. Brian Leetch, BC!	1986-87	30	8	31	39	1.30
8. Jim Fahey, NU	2001-02	24	10	20	30	1.25
Peter Metcalf, ME	2001-02	24	5	25	30	1.25
10. Greg Brown, BC	1988-89	26	9	23	32	1.23

GO.	ALS					
Rk.	Name	Season	GP	G	Α	Pts
1.	Rob Cowie, NU	1990-91	21	13	16	29
2.	Ben Hutton, ME	2013-14	20	12	7	19
	Chris Therien, PC	1991-92	21	12	13	25
	Paul Marshall, BC	1987-88	26	12	18	30
5.	Jim Fahey, NU	2001-02	24	10	20	30
6.	Thomas Pöck, UMA	2002-03	24	10	6	16
(Several defensemen have scored nine goals in one season. Last: Maury Edwards, UML (2008-09)						

registered 30 points each in 2001-02)

G	DALS PER GAME	E (minimum	of 15	gam	es)		
Rk.	. Name	Season	GP	G	Α	Pts	GPG
1.	Rob Cowie, NU	1990-91	21	13	16	29	0.62
2.	Ben Hutton, ME	2013-14	20	12	7	19	0.60
3.	Chris Therien, PC	1991-92	21	12	13	25	0.57
4.	Paul Marshall, BC	1987-88	26	12	18	30	0.46
5.	Jim Fahey, NU	2001-02	24	10	20	30	0.42
	Thomas Pöck, UMA	2002-03	24	10	6	16	0.42
7.	Rob Cowie, NU	1989-90	20	8	22	30	0.40
8.	A. Cappelletti, UML	1998-99	24	9	9	18	0.38
	Thomas Pöck, UMA	2003-04	24	9	10	19	0.38
	Stephen Wood, PC	2003-04	24	9	11	20	0.38

SISTS					
Name	Season	GP	G	Α	Pts Pts
Dom Campedelli, BC	1984-85	33	4	35	39
Keith Carney, ME	1990-91	21	1	31	32
Brian Leetch, BC!	1986-87	30	8	31	39
Jim Averill, NU	1984-85	33	6	30	36
Jeff Tory, ME	1994-95	24	6	29	35
Jack Capuano, ME	1986-87	32	8	29	37
Rob Cowie, NU	1988-89	26	7	28	35
Eric Weinrich, ME	1986-87	31	9	27	36
Peter Herms, UNH	1984-85	34	6	27	33
Peter Metcalf, ME	2001-02	24	5	25	30
	Name Dom Campedelli, BC Keith Carney, ME Brian Leetch, BC! Jim Averill, NU Jeff Tory, ME Jack Capuano, ME Rob Cowie, NU Eric Weinrich, ME Peter Herms, UNH	Name Season Dom Campedelli, BC 1984-85 Keith Carney, ME 1990-91 Brian Leetch, BC! 1986-87 Jim Averill, NU 1984-85 Jeff Tory, ME 1994-95 Jack Capuano, ME 1986-87 Rob Cowie, NU 1988-89 Eric Weinrich, ME 1986-87 Peter Herms, UNH 1984-85	Name Season GP Dom Campedelli, BC 1984-85 33 Keith Carney, ME 1990-91 21 Brian Leetch, BC! 1986-87 30 Jim Averill, NU 1984-85 33 Jeff Tory, ME 1994-95 24 Jack Capuano, ME 1986-87 32 Rob Cowie, NU 1988-89 26 Eric Weinrich, ME 1986-87 31 Peter Herms, UNH 1984-85 34	Name Season GP G Dom Campedelli, BC 1984-85 33 4 Keith Carney, ME 1990-91 21 1 Brian Leetch, BC! 1986-87 30 8 Jim Averill, NU 1984-85 33 6 Jeff Tory, ME 1994-95 24 6 Jack Capuano, ME 1986-87 32 8 Rob Cowie, NU 1988-89 26 7 Eric Weinrich, ME 1986-87 31 9 Peter Herms, UNH 1984-85 34 6	Name Season GP G A Dom Campedelli, BC 1984-85 33 4 35 Keith Carney, ME 1990-91 21 1 31 Brian Leetch, BC! 1986-87 30 8 31 Jim Averill, NU 1984-85 33 6 30 Jeff Tory, ME 1994-95 24 6 29 Jack Capuano, ME 1986-87 32 8 29 Rob Cowie, NU 1988-89 26 7 28 Eric Weinrich, ME 1986-87 31 9 27 Peter Herms, UNH 1984-85 34 6 27

Assists Per Game (minimum of 15 games)							
Rk. Name	Season	GP	G	Α	Pts	APG	
 Keith Carney, ME 	1990-91	21	1	31	32	1.48	
Jeff Tory, ME	1994-95	24	6	29	35	1.21	
3. Rob Cowie, NU	1989-90	20	8	22	30	1.10	
4. Rob Cowie, NU	1988-89	26	7	28	35	1.08	
5. Dom Campedelli, BC	1984-85	33	4	35	39	1.06	
6. Peter Metcalf, ME	2001-02	24	5	25	30	1.04	
7. Brian Leetch, BC!	1986-87	30	8	31	39	1.03	
8. Brett Clark, ME!	1995-96	22	4	22	26	1.00	
Greg Brown, BC	1989-90	21	3	21	24	1.00	
10. Jack Capuano, ME	1987-88	25	9	24	33	0.96	
Mike Mottau, BC	1998-99	24	3	23	26	0.96	



Maine's Ben Hutton notched 12 goals in league play in 2013-14, tied for second-best all-time among defensemen.

GOALTENDING RECORDS (CAREER) (Regular season Hockey East league games ONLY - minimum 40 games played)

GOA	ils A gainst A ve	RAGE (Minimum 3	0 Games P	layed)
Rk.	Name, School	Seasons	GA	GA

Rk.	Name, School	Seasons	GA	GAA
1.	Jimmy Howard, ME	03-05	94	1.92
2.	John Curry, BU	05-07	141	2.02
3.	Matti Kaltiainen, BC	02-05	130	2.05
4.	Kevin Regan, UNH	05-08	155	2.09
	Cory Schneider, BC	05-07	133	2.09
6.	Ty Conklin, UNH	99-01	121	2.12
7.	Joe Fallon, UVM	06-08	152	2.21
8.	Jon Gillies, PC	12-14	102	2.22
9.	Casey DeSmith, UNH	11-14	136	2.23
	Jeff Pietrasiak, UNH	03-06	63	2.23

Wins

Rk.	Name, School	Seasons	Win%	W-L-T
1.	Kieran Millan, BU	09-12	.659	53-25-10
2.	Scott Clemmensen, BC	98-01	.694	52-21-7
3.	Kevin Regan, UNH	05-08	.727	50-16-9
4.	John Muse, BC	08-11	.590	48-31-15
5.	Bruce Racine, NU	85-55	.490	47-49-8
6.	Scott King, ME	87-90	.730	43-15-3
7.	Parker Milner, BC	10-12	.729	41-14-4
	Matti Kaltiainen, BC	02-05	.695	41-16-7
	Joe Cannata, MC	09-12	.528	41-36-12
10.	Cory Schneider, BC	05-07	.690	40-16-7
	John Curry, BU	05-07	.674	40-16-13

SAVE PERCENTAGE (Minimum 30 Games Played)

•	Title I Literities (Milliminal So dames Layea)								
Rk.	Name, School	Seasons	GA	Svs	Save%				
1.	Kevin Regan, UNH	05-08	155	2132	.932				
2.	Clay Witt, NU	10-14	65	862	.930				
3.	Casey DeSmith, UNH	11-14	136	1721	.927				
	Jimmy Howard, ME	03-05	94	1202	.927				
	Jonathan Quick, UMass	06-07	90	1144	.927				
6.	John Curry, BU	05-07	141	1770	.926				
	Jon Gillies, PC	12-14	102	1279	.926				
8.	Cory Schneider, BC	05-07	133	1643	.925				
9.	Brad Thiessen, NU	07-09	186	2276	.924				
10.	Jeff Pietrasiak, UNH	03-06	63	761	.924				

WIN PERCENTAGE (Minimum of 30 Games Played)

Rk.	Name, School	Seasons	W-L-T	Win%
1.	Garth Snow, ME	91-93	30-4-3	.851
2.	Mike Dunham, ME	91-93	25-4-1	.850
3.	Shaun Real, BC	85-87	19-5-0	.792
4.	Derek Herlofsky, BU	92-95	28-9-4	.732
5.	Scott King, ME	87-90	43-15-3	.730
6.	Parker Milner, BC	11-13	41-14-4	.729
7.	Tom Noble, BU	95-98	30-10-4	.727
8.	Kevin Regan, UNH	05-08	50-16-9	.727
9.	Scott Gordon, BC	85-86	37-15-2	.704
10.	Matti Kaltiainen, BC	02-05	41-16-7	.695

SAVES

Rk.	Name, School	Seasons	Save%	Saves
1.	Bruce Racine, NU	85-88	.872	2999
2.	Chris Rawlings, NU	09-13	.912	2703
3.	Alex Beaudry, PC	09-12	.900	2594
4.	Paul Dainton, UMass	08-11	.911	2535
5.	Greg Taylor, BC	94-97	.874	2448
6.	Rob Madore, UVM	09-12	.900	2440
7.	Kieran Millan, BU	09-12	.918	2427
8.	John Muse, BC	08-11	.915	2372
9.	Joe Cannata, MC	09-12	.913	2312
10.	Brad Thiessen, NU	07-09	.924	2276

GAMES PLAYED

Rk.	Name, School	Seasons	W-L-T	GP
1.	Bruce Racine, NU	85-88	47-49-8	105
2.	Alex Beaudry, PC	09-12	23-54-18	96
3.	John Muse, BC	08-11	48-31-15	94
	Chris Rawlings, NU	09-13	30-46-14	94
5.	Paul Dainton. UMass	08-11	35-45-11	93
	Rob Madore, UVM	09-12	27-46-18	93
7.	Kieran Millan, BU	09-12	53-25-10	90
	Joe Cannata, MC	09-12	41-36-12	90
9.	Greg Taylor, BC	94-97	34-42-12	89
10	Tylor Sime PC	05 <u>-</u> 08	3/1-36-10	25

SHUTOUTS

Rk.	Name, School	Seasons	SO
1.	Scott Clemmensen, BC	98-01	9
	John Curry, BU	05-07	9
	Jimmy Howard, ME	03-05	9
	Cory Schneider, BC	05-07	9
	Brad Thiessen, NU	07-09	9
6.	Joe Fallon, UVM	06-08	8
7.	Casey DeSmith, UNH	11-14	7
8.	Jon Gillies, PC	12-14	6
	Sean Matile, UNH	97-99	6
	Kieran Millan, BU	09-12	6
	John Muse, BC	08-11	6
	Chris Rawlings, NU	10-13	6
	Kevin Regan, UNH	05-08	6
	Tyler Sims, PC	05-08	6

MINUTES

Rk.	Name, School	Seasons	W-L-T	Minutes
1.	Bruce Racine, NU	85-88	47-49-8	6352
2.	John Muse, BC	08-11	48-31-15	5621
3.	Rob Madore, UVM	09-12	27-46-18	5504
4.	Paul Dainton, UMass	08-11	35-45-11	5439
5.	Alex Beaudry, PC	09-12	23-54-18	5362
6.	Chris Rawlings, NU	08-13	30-46-14	5361
7.	Kieran Millan, BU	09-12	53-25-10	5257
8.	Joe Cannata, MC	09-12	41-36-12	5220
9.	Greg Taylor, BC	94-97	34-42-12	5137
10.	Tyler Sims, PC	05-08	34-36-10	4811

GOALTENDING RECORDS (SEASON) (Regular season Hockey East league games ONLY - minimum 10 games played)

GOALS AGAINST AVERAGE (Minimum 10 Games Played)

Name, School	Season	GA	GAA
Jimmy Howard, ME	03-04	14	1.16
Thatcher Demko, BC	13-14	15	1.35
Connor Hellebuyck, UML	12-13	17	1.38
Matt Kaltiainen, BC	03-04	35	1.61
Ty Conklin, UNH	98-99	18	1.64
Michel Larocque, BU	97-98	25	1.74
Mike Ayers, UNH	01-02	21	1.79
Kieran Millan, BU	08-09	35	1.80
Matti Kaltiainen, BC	04-05	25	1.81
Cory Schneider, BC	04-05	19	1.83
	Jimmy Howard, ME Thatcher Demko, BC Connor Hellebuyck, UML Matt Kaltiainen, BC Ty Conklin, UNH Michel Larocque, BU Mike Ayers, UNH Kieran Millan, BU Matti Kaltiainen, BC	Jimmy Howard, ME Thatcher Demko, BC 13-14 Connor Hellebuyck, UML Matt Kaltiainen, BC 13-04 Ty Conklin, UNH 98-99 Michel Larocque, BU Mike Ayers, UNH Kieran Millan, BU Matti Kaltiainen, BC 03-04 12-13 03-04 12-13 03-04 12-13 03-04 03-0	Jimmy Howard, ME 03-04 14 Thatcher Demko, BC 13-14 15 Connor Hellebuyck, UML 12-13 17 Matt Kaltiainen, BC 03-04 35 Ty Conklin, UNH 98-99 18 Michel Larocque, BU 97-98 25 Mike Ayers, UNH 01-02 21 Kieran Millan, BU 08-09 35 Matti Kaltiainen, BC 04-05 25

SAVE PERCENTAGE (Minimum 10 Games Played)

Rk.	Name, School	Season	GA	Svs	Save%
1.	Jimmy Howard, ME	03-04	14	283	.953
2.	Thatcher Demko, BC	13-14	15	271	.948
	Connor Hellebuyck, UML	12-13	17	313	.948
4.	Kevin Regan, UNH	07-08	42	658	.940
5.	Mike Ayers, UNH	01-02	21	315	.938
	Clay Witt, NU	13-14	44	662	.938
7.	Connor Hellebuyck, UML	13-14	32	464	.935
8.	John Curry, BU	06-07	48	675	.934
9.	Casey DeSmith, UNH	12-13	52	721	.933
	John Muse, BC	10-11	40	560	.933
	Kevin Regan, UNH	06-07	47	659	.933

SAVES

Rk.	Name, School	Season	Save%	Saves
1.	Chris Terreri, PC	84-85	.903	1078
2.	Bruce Racine, NU	85-86	.855	868
3.	Al Loring, ME	85-86	.876	830
4.	Scott Gordon, BC	84-85	.890	810
5.	Dana Demole, UL	85-86	.870	807
6.	Kieran Millan, BU	10-11	.932	799
7.	Matt Di Girolamo, UNH	10-11	.931	797
8.	Bruce Racine, NU	86-87	.908	795
9.	Brad Thiessen, NU	08-09	.932	784
10.	Rob Madore, UVM	10-11	.908	782

SHUTOUTS

Rk.	Name, School	Season	SO
1.	Cory Schneider, BC	05-06	6
2.	John Curry, BU	06-07	5
	Casey DeSmith, UNH	12-13	5
4.	Jon Gillies, PC	12-13	4
	Jimmy Howard, ME	03-04	4
	Jimmy Howard, ME	04-05	4
	John Muse, BC	10-11	4
	Steven Summerhays, ND	13-14	4
	Brad Thiessen NII	06-07	4

Wins

Name, School	Season	W-L-T
Scott Gordon, BC	84-85	20-7-1
John Muse, BC	10-11	18-4-1
Kevin Regan, UNH	07-08	18-4-1
Brad Thiessen, NU	08-09	18-6-3
Cory Schneider, BC	06-07	18-8-1
Scott King, ME	87-88	17-2-1
Matti Kaltiainen. BC	03-04	17-2-3
Alfie Michaud, ME	98-99	17-5-2
Kevin Regan, UNH	06-07	17-5-2
John Curry, BU	05-06	17-5-3
Matt Di Girolamo, UNH	10-11	17-6-4
Scott Gordon, BC	85-86	17-8-1
Bruce Racine, NU	85-86	17-14-1
	Scott Gordon, BC John Muse, BC Kevin Regan, UNH Brad Thiessen, NU Cory Schneider, BC Scott King, ME Matti Kaltiainen. BC Alfie Michaud, ME Kevin Regan, UNH John Curry, BU Matt Di Girolamo, UNH Scott Gordon, BC	Scott Gordon, BC John Muse, BC 10-11 Kevin Regan, UNH Brad Thiessen, NU Cory Schneider, BC Scott King, ME Matti Kaltiainen. BC Alfie Michaud, ME Sevin Regan, UNH John Curry, BU Matt Di Girolamo, UNH Scott Gordon, BC Scott Korones 10-11 Scott Gordon, BC

WIN PERCENTAGE (Minimum 10 Games Played)

Rk.	Name, School	Season	W-L-T	Win%			
1.	Garth Snow, ME	92-93	11-0-1	.958			
2.	Mike Dunham, ME	92-93	11-1-0	.917			
	Connor Hellebuyck, UML	12-13	11-1-0	.917			
4.	Brian Larochelle, UNH	96-97	9-1-0	.900			
5.	Michel Larocque, BU	97-08	12-1-1	.893			
6.	Scott King, ME	87-88	17-2-1	.875			
	Scott Cashman	92-93	7-1-0	.875			
8.	Kieran Millan, BU	08-09	15-1-3	.868			
9.	Shaun Real, BC	86-87	13-2-0	.867			
10.	Mike Ayers, UNH	01-02	9-1-1	.864			
	Ty Conklin, UNH	98-99	9-1-1	.864			
	Thatcher Demko, BC	13-14	9-1-1	.864			

MINUTES

1111110120				
Rk.	Name, School	Season	Minutes	
1.	Chris Terreri, PC	84-85	1995	
2.	Bruce Racine, NU	85-86	1934	
3.	Bruce Racine, NU	86-87	1714	
4.	Dana Demole, UL	85-86	1665	
5.	Scott Gordon, BC	84-85	1661	
6.	John Muse, BC	07-08	1657	
7.	John Muse, BC	08-09	1655	
8.	Brad Thiessen, NU	08-09	1638	
9.	Matt Di Girolamo, UNH	10-11	1636	
10.	Joe Cannata, MC	11-12	1634	



Northeastern's Bruce Racine owns career league records for minutes (6,382) and saves (2,999)

FRESHMAN SCORING RECORDS (Regular season Hockey East league games ONLY)

Points						
Rk.	Name	Season	GP	G	Α	Pts
1.	Paul Kariya, ME	1992-93	24	15	48	63
2.	Ken Hodge, BC	1984-85	30	13	36	49
3.	Jon Morris, UL	1984-85	34	21	26	47
4.	Dave Capuano, ME	1986-87	29	16	30	46
5.	Mario Thyer, ME	1987-88	26	13	28	41
6.	Kevin Heffernan, NU	1984-85	34	17	23	40
7.	Brian Leetch, BC (D)	1986-87	30	8	31	39
8.	Brian Gionta, BC	1997-98	24	22	16	38
	Darren Haydar, UNH	1998-99	24	20	18	38
10.	Stephane DaCosta, MC	2009-10	26	9	27	36

Pol	INTS PER GAME	(minimum o	f 15 g	ames)		
Rk.	Name	Season	GP	G	Α	Pts	PPG
1.	Paul Kariya, ME	1992-93	24	15	48	63	2.63
2.	Ken Hodge, BC	1984-85	30	13	36	49	1.63
3.	Dave Capuano, ME	1986-87	29	16	30	46	1.59
4.	Mario Thyer, ME	1987-88	26	13	28	41	1.58
	Brian Gionta, BC	1997-98	24	22	16	38	1.58
	Darren Haydar, UNH	1998-99	24	20	18	38	1.58
7.	Peter Ferraro, ME	1992-93	23	9	24	33	1.43
8.	Chris Ferraro, ME	1992-93	24	21	13	34	1.42
9.	Greg Bullock, UML	1993-94	22	11	20	31	1.41
10.	Jon Morris, UL	1984-85	34	21	26	47	1.38
	Stephane DaCosta	2009-10	26	9	27	36	1.38

Go	Goals					
Rk.	Name	Season	GP	G	Α	Pts
1.	Brian Gionta, BC	1997-98	24	22	16	38
2.	Chris Ferraro, ME	1992-93	24	21	13	34
	Jon Morris, UL	1984-85	34	21	26	47
4.	Darren Haydar, UNH	1998-99	24	20	18	38
5.	Steve Heinze, BC	1988-89	25	19	15	34
	Randy LaBrasseur, UL	1986-87	31	19	16	35
7.	Brian Sullivan, NU	1987-88	26	17	10	27
	Joe Flanagan, UNH	1988-89	27	17	9	26
	Kevin Heffernan, NU	1984-85	34	17	23	40
10.	Rob Gaudreau, PC	1988-89	25	16	18	34
	Dave Capuano, ME	1986-87	29	16	30	46
	David Aiken, UNH	1986-87	32	16	8	24

Go	als Per Game (minimum of	¹ 15 ga	mes)			
Rk.	Name	Season	GP	G	Α	Pts	GPG
1.	Brian Gionta, BC	1997-98	24	22	16	38	0.92
2.	Chris Ferraro, ME	1992-93	24	21	13	34	0.88
3.	Darren Haydar, UNH	1998-99	24	20	18	38	0.83
4.	Steve Heinze, BC	1988-89	25	19	15	34	0.76
5.	Jean-Yves Roy, ME	1989-90	21	14	13	27	0.67
6.	Brian Sullivan, NU	1987-88	26	17	10	27	0.65
	Mario Puskarich, UVM	2013-14	20	13	6	19	0.65
8.	Rob Gaudreau, PC	1988-89	25	16	18	34	0.64
	Mike Boback, PC	1988-89	22	14	15	29	0.64
10.	Joe Flanagan, UNH	1988-89	27	17	9	26	0.63
	Paul Kariya, ME	1992-93	24	15	48	63	0.63

AS	SISTS					
Rk.	Name	Season	GP	G	Α	Pts Pts
1.	Paul Kariya, ME	1992-93	24	15	48	63
2.	Ken Hodge, BC	1984-85	30	13	36	49
3.	Brian Leetch, BC (D)	1986-87	30	8	31	39
4.	Dave Capuano, ME	1986-87	29	16	30	46
5.	Mario Thyer, ME	1987-88	26	13	28	41
6.	Stephane DaCosta, MC	2009-10	26	9	27	36
7.	Jon Morris, UL	1984-85	34	21	26	47
8.	Peter Ferraro, ME	1992-93	23	9	24	33
9.	Joe Whitney, BC	2007-08	27	5	23	28
	Greg Brown, BC (D)	1986-87	30	9	23	32
	Kevin Heffernan, NU	1984-85	34	17	23	40

SISTS P ER G AME	(minimum	of 15 g	game	s)		
Name	Season	GP	G	Α	Pts	APG
Paul Kariya, ME	1992-93	24	15	48	63	2.00
Ken Hodge, BC	1984-85	30	13	36	49	1.20
Mario Thyer, ME	1987-88	26	13	28	41	1.08
Peter Ferraro, ME	1992-93	23	9	24	33	1.04
Stephane DaCosta, Mo	C 2009-10	26	9	27	36	1.04
Brian Leetch, BC (D)	1986-87	30	8	31	39	1.03
Dave Capuano, ME	1986-87	29	16	30	46	1.03
Brett Clark, ME (D)	1995-96	22	4	22	26	1.00
Greg Bullock, UML	1993-94	22	11	20	31	0.91
Mike Pomichter, BU	1991-92	21	4	18	22	0.86
Joe Whitney, BC (a)	2007-08	27	5	23	28	0.85
Tony Amonte, BU	1989-90	20	9	16	25	0.80
	Paul Kariya, ME Ken Hodge, BC Mario Thyer, ME Peter Ferraro, ME Stephane DaCosta, MC Brian Leetch, BC (D) Dave Capuano, ME Brett Clark, ME (D) Greg Bullock, UML Mike Pomichter, BU Joe Whitney, BC (a)	Name Season Paul Kariya, ME 1992-93 Ken Hodge, BC 1984-85 Mario Thyer, ME 1987-88 Peter Ferraro, ME 1992-93 Stephane DaCosta, MC 2009-10 1986-87 Brian Leetch, BC (D) 1986-87 Dave Capuano, ME 1995-96 Greg Bullock, UML 1993-94 Mike Pomichter, BU 1991-92 Joe Whitney, BC (a) 2007-08	Name Season GP Paul Kariya, ME 1992-93 24 Ken Hodge, BC 1984-85 30 Mario Thyer, ME 1987-88 26 Peter Ferraro, ME 1992-93 23 Stephane DaCosta, MC 2009-10 26 Brian Leetch, BC (D) 1986-87 30 Dave Capuano, ME 1986-87 29 Brett Clark, ME (D) 1995-96 22 Greg Bullock, UML 1993-94 22 Mike Pomichter, BU 1991-92 21 Joe Whitney, BC (a) 2007-08 27	Name Season GP G Paul Kariya, ME 1992-93 24 15 Ken Hodge, BC 1984-85 30 13 Mario Thyer, ME 1987-88 26 13 Peter Ferraro, ME 1992-93 23 9 Stephane DaCosta, MC 2009-10 26 9 Brian Leetch, BC (D) 1986-87 30 8 Dave Capuano, ME 1986-87 29 16 Brett Clark, ME (D) 1995-96 22 4 Greg Bullock, UML 1993-94 22 11 Mike Pomichter, BU 1991-92 21 4 Joe Whitney, BC (a) 2007-08 27 5	Paul Kariya, ME 1992-93 24 15 48 Ken Hodge, BC 1984-85 30 13 36 Mario Thyer, ME 1987-88 26 13 28 Peter Ferraro, ME 1992-93 23 9 24 Stephane DaCosta, MC 2009-10 26 9 27 Brian Leetch, BC (D) 1986-87 30 8 31 Dave Capuano, ME 1986-87 29 16 30 Brett Clark, ME (D) 1995-96 22 4 22 Greg Bullock, UML 1993-94 22 11 20 Mike Pomichter, BU 1991-92 21 4 18 Joe Whitney, BC (a) 2007-08 27 5 23	Name Season GP G A Pts Paul Kariya, ME 1992-93 24 15 48 63 Ken Hodge, BC 1984-85 30 13 36 49 Mario Thyer, ME 1987-88 26 13 28 41 Peter Ferraro, ME 1992-93 23 9 24 33 Stephane DaCosta, MC 2009-10 26 9 27 36 Brian Leetch, BC (D) 1986-87 30 8 31 39 Dave Capuano, ME 1986-87 29 16 30 46 Brett Clark, ME (D) 1995-96 22 4 22 26 Greg Bullock, UML 1993-94 22 11 20 31 Mike Pomichter, BU 1991-92 21 4 18 22 Joe Whitney, BC (a) 2007-08 27 5 23 28



Jon Morris of Lowell rang up 47 points in his rookie year, and still reigns as Hockey East's all-time leading scorer

ACTIVE LEADERS (CAREER) (Regular season Hockey East league games ONLY)

Points						Po	INTS PER GAME (mi	nimum <i>(</i>	of 30 dai	mac)		
Rk. Name, School	CL F	os. GP	PPG	G	A P	Rk.	Name, School	CI.	Pos.	GP	Pts.	PPG
1. Ross Mauermann, PC	Sr.	F 74	0.72		26 53	1.	Kevin Roy, NU	Jr.	F	42	42	1.00
2. Devin Shore, ME	Jr.	F 47	0.96		34 45	2.	Devin Shore, ME	Jr.	F	47	45	0.96
3. Grayson Downing, UNH	Sr.	F 64	0.67		22 43	3.	Danny O'Regan, BU	Jr.	F	47	38	0.81
Evan Rodrigues, BU	Sr.	F 68	0.63		28 43	4.	Ben Hutton, ME	Jr.	D	43	32	0.74
5. Kevin Roy, NU	Jr.	F 42	1.00		23 42	5.	Ross Mauermann, PC	Sr.	F	74	53	0.74
6. Cason Hohmann, BU	Sr.	F 68	0.57		26 39	6.	Nick Saracino, PC	Jr.	F	40	27	0.72
7. Danny O'Regan, BU	Jr.	F 47	0.81		23 38	7.	Grayson Downing, UNH	Sr.	F	64	43	0.67
8. Kyle Reynolds, UVM	Jr.	F 50	0.66		18 33	7.	Michael Matheson, BC	Jr.	Ď	43	29	0.67
9. Ben Hutton, ME	Jr.	D 43	0.74		16 32	9.	Kyle Reynolds, UVM	Jr.	F	50	33	0.66
10. Shane Luke, PC	Sr.	F 55	0.56		17 31	10.	Evan Rodrigues, BU	Sr.	F	68	43	0.63
Stefan Demopoulos, PC		F 57	0.54		19 31	10.	Evali Nouligues, Do	JI.	'	00	43	0.03
oteran bemopoulos, i e	01.	1 37	0.54	12	15 51							
Goals						Go	ALS PER GAME (min	imum o	f 30 gan	nes)		
Rk. Name, School	CI.	Pos.	GP	GPG	G	Rk.	Name, School	CI.	Pos.	GP	G	GPG
1. Ross Mauermann, PC	Sr.	F	74	0.36	27	1.	Kevin Roy, NU	Jr.	F	42	19	0.45
Grayson Downing, UNH	Sr.	F	64	0.33	21	2.	Ben Hutton, ME	Jr.	D	43	16	0.37
3. Kevin Roy, NU	Jr.	F	42	0.45	19	3.	Ross Mauermann, PC	Sr.	F	74	27	0.36
4. Ben Hutton, ME	Jr.	Ď	43	0.37	16	4.	Grayson Downing, UNH	Sr.	F	64	21	0.33
5. Danny O'Regan, BU	Jr.	F	47	0.32	15	5.	Danny O'Regan, BU	Jr.	F	47	15	0.32
Kyle Reynolds, UVM	Jr.	F	50	0.30	15	6.	Kyle Reynolds, UVM	Jr.	F	50	15	0.30
Matt Willows, UNH	Sr.	F	56	0.30	15	7.	Ryan Lomberg, ME	Jr. Jr.	F	43	12	0.30
Evan Rodrigues, BU	Sr.	F	68	0.27	15	7.	Nick Saracino, PC	Jr. Jr.	F	40	11	0.28
9. Shane Luke, PC	Sr.	F	55	0.25	14	9.	Matt Willows, UNH	Sr.	F	56	15	0.28
		F							F			
Adam Reid, NU	Sr.	Г	73	0.19	14	10.	Shane Luke, PC Noel Acciari, PC	Sr. Jr.	F F	55 44	14 11	0.25 0.25
							Noel Acciari, FC	Jr.	Г	44	11	0.25
Assists						Ass	SISTS PER GAME (m	ninimum	of 30 g	(same		
Rk. Name, School	CI.	Pos.	GP	APG	Α	Rk.	Name, School	CI.	Pos.	GP	Α	APG
1. Devin Shore, ME	Jr.	F	47	0.72	34	1.	Devin Shore, ME	Jr.	F	47	34	0.72
2. Evan Rodrigues, BU	Sr.	F	68	0.41	28	2.	Kevin Roy, NU	Jr.	F	42	23	0.55
3. Cason Hohmann, BU	Sr.	F	68	0.41	26	3.	Michael Matheson, BC	Jr.	Ď	43	23	0.53
Ross Mauermann, PC	Sr.	F	74	0.35	26	4.	Danny O'Regan, BU	Jr.	F	47	23	0.49
5. Kevin Roy, NU	Jr.	F	42	0.55	23	5.	Teddy Doherty, BC	Jr.	Ď	42	19	0.45
Michael Matheson, BC	Jr.	Ď	43	0.53	23	6.	Matt Grzelcyk, BU	Jr.	D	34	15	0.43
Danny O'Regan, BU	Jr.	F	47	0.49	23	7.	Evan Rodrigues, BU	Sr.	F	68	28	0.44
8. Grayson Downing, UNH	Sr.	F	64	0.49	22	7.	Jake Fallon, UVM	Sr.	F	47	19	0.41
	Sr.	F	66	0.34	22	9.	•		F	40	16	0.41
Terrence Wallin, UML	Sr. Sr.	D	66	0.33	21	9. 10.	Nick Saracino, PC	Jr. Sr.	F	68	26	0.40
10. Zack Kamrass, UML Michael Paliotta, UVM	Sr.	D	70	0.32	21	10.	Cason Hohmann, BU	SI.	Г	00	20	0.36
Michael Fallotta, Ovivi	٥١.	D	70	0.30	21							
-												_
GOALS AGAINST AVI												
						Wu	Ne					
				0.5	044	WII		CI		·D	\W.I	-
Rk. Name, School	CI.	I.	<u>Min</u>	GA 1.5	GAA 1.25	Rk.	Name, School	CI.		iP	W-L	
 Thatcher Demko, BC 	CI. So.	N 666:	56	15	1.35	Rk. 1.	Name, School Casey DeSmith, UNH	Sr.	6	52	31-23	-7
 Thatcher Demko, BC Jon Gillies, PC 	CI. So. Jr.	666: 2758:	56 10	15 102	1.35 2.22	Rk. 1. 2.	Name, School Casey DeSmith, UNH Jon Gillies, PC	Sr. Jr.	(52 16	31-23 24-14	-7 -7
 Thatcher Demko, BC Jon Gillies, PC Casey DeSmith, UNH 	So. Jr. Sr.	666: 2758: 3660:	56 10 12	15 102 136	1.35 2.22 2.23	Rk. 1. 2. 3.	Name, School Casey DeSmith, UNH Jon Gillies, PC Clay Witt, NU	Sr. Jr. Sr.	(52 16 30	31-23 24-14 13-9	-7 -7 -2
 Thatcher Demko, BC Jon Gillies, PC Casey DeSmith, UNH Mike Santaguida, UVM 	So. Jr. Sr. So.	666: 2758: 3660: 635:	56 10 12 11	15 102 136 26	1.35 2.22 2.23 2.46	Rk. 1. 2. 3. 4.	Name, School Casey DeSmith, UNH Jon Gillies, PC Clay Witt, NU Brody Hoffman, UVM	Sr. Jr. Sr. Jr.	(52 16 30 37	31-23 24-14 13-9 12-18	1-7 1-7 1-2 1-6
 Thatcher Demko, BC Jon Gillies, PC Casey DeSmith, UNH Mike Santaguida, UVM Clay Witt, NU 	So. Jr. Sr. So. Sr.	666: 2758: 3660: 635: 1545:	56 10 12 11 50	15 102 136 26 65	1.35 2.22 2.23 2.46 2.52	Rk. 1. 2. 3. 4. 5.	Name, School Casey DeSmith, UNH Jon Gillies, PC Clay Witt, NU Brody Hoffman, UVM Sean Maguire, BU	Sr. Jr. Sr. Jr. Jr.		52 16 30 37 24	31-23 24-14 13-9 12-18 11-12	-7 -7 -2 -6 -0
 Thatcher Demko, BC Jon Gillies, PC Casey DeSmith, UNH Mike Santaguida, UVM Clay Witt, NU Brody Hoffman, UVM 	So. Jr. Sr. So. Sr. Jr.	666: 2758: 3660: 635: 1545: 2116:	56 10 12 11 50 36	15 102 136 26 65 93	1.35 2.22 2.23 2.46 2.52 2.64	Rk. 1. 2. 3. 4. 5.	Name, School Casey DeSmith, UNH Jon Gillies, PC Clay Witt, NU Brody Hoffman, UVM Sean Maguire, BU Steve Mastalerz, UMA	Sr. Jr. Sr. Jr. Jr. Sr.		52 16 30 37 24 12	31-23 24-14 13-9 12-18 11-12	-7 -7 -2 -6 -0 -3
 Thatcher Demko, BC Jon Gillies, PC Casey DeSmith, UNH Mike Santaguida, UVM Clay Witt, NU Brody Hoffman, UVM Sean Maguire, BU 	So. Jr. So. Sr. So. Sr. Jr. Jr.	666: 2758: 3660: 635: 1545: 2116: 1357:	56 10 12 11 50 36 53	15 102 136 26 65 93 61	1.35 2.22 2.23 2.46 2.52 2.64 2.70	Rk. 1. 2. 3. 4. 5.	Name, School Casey DeSmith, UNH Jon Gillies, PC Clay Witt, NU Brody Hoffman, UVM Sean Maguire, BU Steve Mastalerz, UMA Kevin Boyle, UML	Sr. Jr. Sr. Jr. Jr. Sr. Jr.		52 46 30 37 24 42 27	31-23 24-14 13-9 12-18 11-12 11-25 10-11	-7 -7 -2 -6 -0 -3
 Thatcher Demko, BC Jon Gillies, PC Casey DeSmith, UNH Mike Santaguida, UVM Clay Witt, NU Brody Hoffman, UVM Sean Maguire, BU Brian Billett, BC 	So. Jr. Sr. So. Sr. Jr. Jr. Sr.	666: 2758: 3660: 635: 1545: 2116: 1357: 918:	56 10 12 11 50 36 53 38	15 102 136 26 65 93 61 42	1.35 2.22 2.23 2.46 2.52 2.64 2.70 2.74	Rk. 1. 2. 3. 4. 5.	Name, School Casey DeSmith, UNH Jon Gillies, PC Clay Witt, NU Brody Hoffman, UVM Sean Maguire, BU Steve Mastalerz, UMA Kevin Boyle, UML Thatcher Demko, BC	Sr. Jr. Sr. Jr. Jr. Sr. Jr. So.		52 46 30 37 24 42 27	31-23 24-14 13-9 12-18 11-12 11-25 10-11 9-1	-7 -7 -2 -6 -0 -3 -4
 Thatcher Demko, BC Jon Gillies, PC Casey DeSmith, UNH Mike Santaguida, UVM Clay Witt, NU Brody Hoffman, UVM Sean Maguire, BU Brian Billett, BC Rasmus Tirronen, MC 	So. Jr. So. Sr. Jr. Jr. Jr. Sr. Sr. Sr.	666: 2758: 3660: 635: 1545: 2116: 1357: 918: 1264:	56 10 12 11 50 36 53 38 39	15 102 136 26 65 93 61 42 58	1.35 2.22 2.23 2.46 2.52 2.64 2.70 2.74 2.75	Rk. 1. 2. 3. 4. 5. 7. 8.	Name, School Casey DeSmith, UNH Jon Gillies, PC Clay Witt, NU Brody Hoffman, UVM Sean Maguire, BU Steve Mastalerz, UMA Kevin Boyle, UML Thatcher Demko, BC Brian Billett, BC	Sr. Jr. Sr. Jr. Jr. Sr. Jr. So. Sr.		52 46 30 37 24 42 27	31-23 24-14 13-9 12-18 11-12 11-25 10-11 9-1	-7 -7 -2 -6 -0 -3 -4 -1
 Thatcher Demko, BC Jon Gillies, PC Casey DeSmith, UNH Mike Santaguida, UVM Clay Witt, NU Brody Hoffman, UVM Sean Maguire, BU Brian Billett, BC 	So. Jr. Sr. So. Sr. Jr. Jr. Sr.	666: 2758: 3660: 635: 1545: 2116: 1357: 918:	56 10 12 11 50 36 53 38 39	15 102 136 26 65 93 61 42	1.35 2.22 2.23 2.46 2.52 2.64 2.70 2.74	Rk. 1. 2. 3. 4. 5. 7. 8.	Name, School Casey DeSmith, UNH Jon Gillies, PC Clay Witt, NU Brody Hoffman, UVM Sean Maguire, BU Steve Mastalerz, UMA Kevin Boyle, UML Thatcher Demko, BC	Sr. Jr. Sr. Jr. Jr. Sr. Jr. So.		52 46 30 37 24 42 27	31-23 24-14 13-9 12-18 11-12 11-25 10-11 9-1	-7 -7 -2 -6 -0 -3 -4 -1
 Thatcher Demko, BC Jon Gillies, PC Casey DeSmith, UNH Mike Santaguida, UVM Clay Witt, NU Brody Hoffman, UVM Sean Maguire, BU Brian Billett, BC Rasmus Tirronen, MC Matt O'Connor, BU 	So. Jr. So. Sr. Jr. Jr. Jr. Sr. Sr. Sr.	666: 2758: 3660: 635: 1545: 2116: 1357: 918: 1264:	56 10 12 11 50 36 53 38 39	15 102 136 26 65 93 61 42 58	1.35 2.22 2.23 2.46 2.52 2.64 2.70 2.74 2.75	Rk. 1. 2. 3. 4. 5.	Name, School Casey DeSmith, UNH Jon Gillies, PC Clay Witt, NU Brody Hoffman, UVM Sean Maguire, BU Steve Mastalerz, UMA Kevin Boyle, UML Thatcher Demko, BC Brian Billett, BC Matt O'Connor, BU	Sr. Jr. Sr. Jr. Jr. Sr. Jr. So. Sr.		52 46 30 37 24 42 27	31-23 24-14 13-9 12-18 11-12 11-25 10-11 9-1	-7 -7 -2 -6 -0 -3 -4 -1
 Thatcher Demko, BC Jon Gillies, PC Casey DeSmith, UNH Mike Santaguida, UVM Clay Witt, NU Brody Hoffman, UVM Sean Maguire, BU Brian Billett, BC Rasmus Tirronen, MC Matt O'Connor, BU SAVE PERCENTAGE	So. Jr. Sr. So. Sr. Jr. Jr. Jr. Sr. Sr. Jr.	666: 2758: 3660: 635: 1545: 2116: 1357: 918: 1264: 1465:	56 10 12 11 50 36 53 38 39 07	15 102 136 26 65 93 61 42 58 69	1.35 2.22 2.23 2.46 2.52 2.64 2.70 2.74 2.75 2.83	Rk. 1. 2. 3. 4. 5. 7. 8.	Name, School Casey DeSmith, UNH Jon Gillies, PC Clay Witt, NU Brody Hoffman, UVM Sean Maguire, BU Steve Mastalerz, UMA Kevin Boyle, UML Thatcher Demko, BC Brian Billett, BC Matt O'Connor, BU	Sr. Jr. Sr. Jr. Sr. Jr. Sr. Jr. Sr. Jr. Jr. So. Sr. Jr.		52 46 30 37 24 42 27 11 16	31-23 24-14 13-9 12-18 11-12 11-25 10-11 9-1 9-5	-7 -7 -2 -6 -0 -3 -4 -1 -2
 Thatcher Demko, BC Jon Gillies, PC Casey DeSmith, UNH Mike Santaguida, UVM Clay Witt, NU Brody Hoffman, UVM Sean Maguire, BU Brian Billett, BC Rasmus Tirronen, MC Matt O'Connor, BU SAVE PERCENTAGE Rk. Name, School	So. Jr. Sr. So. Sr. Jr. Jr. Sr. Jr. Jr. Sr. Sr. CI.	666: 2758: 3660: 635: 1545: 2116: 1357: 918: 1264: 1465:	56 10 12 11 50 36 53 38 39 07	15 102 136 26 65 93 61 42 58 69	1.35 2.22 2.23 2.46 2.52 2.64 2.70 2.74 2.75 2.83	Rk. 1. 2. 3. 4. 5. 7. 8.	Name, School Casey DeSmith, UNH Jon Gillies, PC Clay Witt, NU Brody Hoffman, UVM Sean Maguire, BU Steve Mastalerz, UMA Kevin Boyle, UML Thatcher Demko, BC Brian Billett, BC Matt O'Connor, BU UTOUTS Name, School	Sr. Jr. Sr. Jr. Sr. Jr. Sr. Jr. Sr. Jr. So. Sr. Jr.		52 46 30 37 24 42 27 11 16 26	31-23 24-14 13-9 12-18 11-12 11-25 10-11 9-1 9-5	-7 -7 -2 -6 -0 -3 -4 -1 -2 -5
 Thatcher Demko, BC Jon Gillies, PC Casey DeSmith, UNH Mike Santaguida, UVM Clay Witt, NU Brody Hoffman, UVM Sean Maguire, BU Brian Billett, BC Rasmus Tirronen, MC Matt O'Connor, BU SAVE PERCENTAGE Rk. Name, School Thatcher Demko, BC 	CI. So. Jr. Sr. So. Sr. Jr. Jr. Jr. Sr. Sr. Sr. Sr. Sr. Sr. Jr. So.	666: 2758: 3660: 635: 1545: 2116: 1357: 918: 1264: 1465:	56 10 12 11 50 36 53 38 39 07	15 102 136 26 65 93 61 42 58 69 GA 5	1.35 2.22 2.23 2.46 2.52 2.64 2.70 2.74 2.75 2.83	Rk. 1. 2. 3. 4. 5. 7. 8.	Name, School Casey DeSmith, UNH Jon Gillies, PC Clay Witt, NU Brody Hoffman, UVM Sean Maguire, BU Steve Mastalerz, UMA Kevin Boyle, UML Thatcher Demko, BC Brian Billett, BC Matt O'Connor, BU UTOUTS Name, School Casey DeSmith, UNH	Sr. Jr. Sr. Jr. Sr. Jr. Sr. Jr. So. Sr. Jr. So. Sr. Jr.		52 46 30 37 24 42 27 11 16 26	31-23 24-14 13-9 12-18 11-12 11-25 10-11 9-1 9-5	-7 -7 -2 -6 -0 -3 -4 -1 -2 -5
 Thatcher Demko, BC Jon Gillies, PC Casey DeSmith, UNH Mike Santaguida, UVM Clay Witt, NU Brody Hoffman, UVM Sean Maguire, BU Brian Billett, BC Rasmus Tirronen, MC Matt O'Connor, BU SAVE PERCENTAGE Rk. Name, School Thatcher Demko, BC Clay Witt, NU 	So. Jr. So. Sr. Jr. Jr. Sr. Sr. Jr. Sr. Sr. Sr. Sr. Sr. Jr.	666: 2758: 3660: 635: 1545: 2116: 1357: 918: 1264: 1465: Sav	56 10 12 11 50 36 53 38 39 07	15 102 136 26 65 93 61 42 58 69 GA 5 15 65	1.35 2.22 2.23 2.46 2.52 2.64 2.70 2.74 2.75 2.83 Save% .948	Rk. 1. 2. 3. 4. 5. 7. 8. SHI Rk. 1. 2.	Name, School Casey DeSmith, UNH Jon Gillies, PC Clay Witt, NU Brody Hoffman, UVM Sean Maguire, BU Steve Mastalerz, UMA Kevin Boyle, UML Thatcher Demko, BC Brian Billett, BC Matt O'Connor, BU UTOUTS Name, School Casey DeSmith, UNH Jon Gillies, PC	Sr. Jr. Sr. Jr. Sr. Jr. Sr. Jr. So. Sr. Jr. So. Sr. Jr.		52 46 30 37 24 42 27 11 16 26 GP 62 46	31-23 24-14 13-9 12-18 11-12 11-25 10-11 9-1 9-5	-7 -7 -2 -6 -0 -3 -4 -1 -2 -5 <u>0</u> 7 6
 Thatcher Demko, BC Jon Gillies, PC Casey DeSmith, UNH Mike Santaguida, UVM Clay Witt, NU Brody Hoffman, UVM Sean Maguire, BU Brian Billett, BC Rasmus Tirronen, MC Matt O'Connor, BU SAVE PERCENTAGE Rk. Name, School Thatcher Demko, BC Clay Witt, NU Casey DeSmith, UNH 	So. Jr. Sr. So. Sr. Jr. Jr. Sr. Sr. Sr. Sr. Sr. Sr. Sr. Sr. Sr. S	666: 2758: 3660: 635: 1545: 2116: 1357: 918: 1264: 1465: Sav	56 10 12 11 50 36 53 38 39 07	15 102 136 26 65 93 61 42 58 69 GA 5 15 65 136	1.35 2.22 2.23 2.46 2.52 2.64 2.70 2.74 2.75 2.83 Save% .948 .930 .927	Rk. 1. 2. 3. 4. 5. 7. 8. SHI Rk. 1. 2. 3.	Name, School Casey DeSmith, UNH Jon Gillies, PC Clay Witt, NU Brody Hoffman, UVM Sean Maguire, BU Steve Mastalerz, UMA Kevin Boyle, UML Thatcher Demko, BC Brian Billett, BC Matt O'Connor, BU UTOUTS Name, School Casey DeSmith, UNH Jon Gillies, PC Clay Witt, NU	Sr. Jr. Sr. Jr. Sr. Jr. Sr. Jr. So. Sr. Jr. So. Sr. Jr. Sr. Sr. Sr.		52 46 30 37 24 42 27 11 16 26 GP 62 46 30	31-23 24-14 13-9 12-18 11-12 11-25 10-11 9-1 9-5	-7 -7 -2 -6 -0 -3 -4 -1 -2 -5 <u>0</u> 7 6
 Thatcher Demko, BC Jon Gillies, PC Casey DeSmith, UNH Mike Santaguida, UVM Clay Witt, NU Brody Hoffman, UVM Sean Maguire, BU Brian Billett, BC Rasmus Tirronen, MC Matt O'Connor, BU SAVE PERCENTAGE Rk. Name, School Thatcher Demko, BC Clay Witt, NU Casey DeSmith, UNH Jon Gillies, PC 	So. Jr. So. Sr. Jr. Jr. Sr. Sr. Jr. Sr. Sr. Jr. Jr. Jr. Jr. Jr. Jr. Jr. Jr. Jr.	666: 2758: 3660: 635: 1545: 2116: 1357: 918: 1264: 1465: Sav 2 8 17	56 10 12 11 50 36 53 38 39 07 71 62 31 79	15 102 136 26 65 93 61 42 58 69 GA 5 15 65 136 102	1.35 2.22 2.23 2.46 2.52 2.64 2.70 2.74 2.75 2.83 Save% .948 .930 .927	Rk. 1. 2. 3. 4. 5. 7. 8. SHI Rk. 1. 2. 3.	Name, School Casey DeSmith, UNH Jon Gillies, PC Clay Witt, NU Brody Hoffman, UVM Sean Maguire, BU Steve Mastalerz, UMA Kevin Boyle, UML Thatcher Demko, BC Brian Billett, BC Matt O'Connor, BU UTOUTS Name, School Casey DeSmith, UNH Jon Gillies, PC Clay Witt, NU Steve Mastalerz, UMA	Sr. Jr. Sr. Jr. Sr. Jr. Sr. Jr. So. Sr. Jr. So. Sr. Jr. Sr. Sr. Sr. Sr. Sr.		52 46 30 37 24 42 27 11 16 26 GP 62 46 30 42	31-23 24-14 13-9 12-18 11-12 11-25 10-11 9-1 9-5	-7 -7 -2 -6 -0 -3 -4 -1 -2 -5 <u>0</u> 7 6
 Thatcher Demko, BC Jon Gillies, PC Casey DeSmith, UNH Mike Santaguida, UVM Clay Witt, NU Brody Hoffman, UVM Sean Maguire, BU Brian Billett, BC Rasmus Tirronen, MC Matt O'Connor, BU SAVE PERCENTAGE Rk. Name, School Thatcher Demko, BC Clay Witt, NU Casey DeSmith, UNH Jon Gillies, PC Sean Maguire, BU 	CI. So. Jr. Sr. So. Sr. Jr. Jr. Sr. Sr. Jr. Jr. Sr. Jr. Jr. Jr. Jr. Jr. Jr. Jr.	918: 1264: 1465: Sav 2	56 10 12 11 50 36 53 38 39 07 'es 71 62 31 79 58	15 102 136 26 65 93 61 42 58 69 GA 5 15 65 136 102 61	1.35 2.22 2.23 2.46 2.52 2.64 2.70 2.74 2.75 2.83 Save% .948 .930 .927 .926	Rk. 1. 2. 3. 4. 5. 7. 8. SHI Rk. 1. 2. 3.	Name, School Casey DeSmith, UNH Jon Gillies, PC Clay Witt, NU Brody Hoffman, UVM Sean Maguire, BU Steve Mastalerz, UMA Kevin Boyle, UML Thatcher Demko, BC Brian Billett, BC Matt O'Connor, BU UTOUTS Name, School Casey DeSmith, UNH Jon Gillies, PC Clay Witt, NU Steve Mastalerz, UMA Thatcher Demko, BC	Sr. Jr. Sr. Jr. Sr. Jr. So. Sr. Jr. So. Sr. Jr. Sr. Sr. Sr. Sr. Sr. Sr. Sr. So.		52 46 30 37 24 42 27 11 16 26 GP 62 46 30 42 11	31-23 24-14 13-9 12-18 11-12 11-25 10-11 9-1 9-5	-7 -7 -2 -6 -0 -3 -4 -1 -2 -5 <u>0</u> 7 6
 Thatcher Demko, BC Jon Gillies, PC Casey DeSmith, UNH Mike Santaguida, UVM Clay Witt, NU Brody Hoffman, UVM Sean Maguire, BU Brian Billett, BC Rasmus Tirronen, MC Matt O'Connor, BU SAVE PERCENTAGE Rk. Name, School Thatcher Demko, BC Clay Witt, NU Casey DeSmith, UNH Jon Gillies, PC Sean Maguire, BU Kevin Boyle, UML 	CI. So. Jr. Sr. So. Sr. Jr. Jr. Sr. Sr. Jr. Jr. Jr. Jr. Jr. Jr. Jr. Jr. Jr. J	666: 2758: 3660: 635: 1545: 2116: 1357: 918: 1264: 1465: Sav 2 8 17 12 7	56 10 12 11 50 36 53 38 39 07 ess 71 62 31 79 58 31	15 102 136 26 65 93 61 42 58 69 GA 9 GA 9 15 65 136 102 61 63	1.35 2.22 2.23 2.46 2.52 2.64 2.70 2.74 2.75 2.83 Save% .948 .930 .927 .926 .926	Rk. 1. 2. 3. 4. 5. 7. 8. SHI Rk. 1. 2. 3.	Name, School Casey DeSmith, UNH Jon Gillies, PC Clay Witt, NU Brody Hoffman, UVM Sean Maguire, BU Steve Mastalerz, UMA Kevin Boyle, UML Thatcher Demko, BC Brian Billett, BC Matt O'Connor, BU UTOUTS Name, School Casey DeSmith, UNH Jon Gillies, PC Clay Witt, NU Steve Mastalerz, UMA Thatcher Demko, BC Sean Maguire, BU	Sr. Jr. Sr. Jr. Sr. Jr. So. Sr. Jr. So. Sr. Jr. Jr. Sr. Jr. Jr. Sr. Jr.		52 46 30 37 24 42 27 11 16 62 62 46 30 42 11 24	31-23 24-14 13-9 12-18 11-12 11-25 10-11 9-1 9-5	-7 -7 -2 -6 -0 -3 -4 -1 -2 -5 -6 3 3 2 2
 Thatcher Demko, BC Jon Gillies, PC Casey DeSmith, UNH Mike Santaguida, UVM Clay Witt, NU Brody Hoffman, UVM Sean Maguire, BU Brian Billett, BC Rasmus Tirronen, MC Matt O'Connor, BU SAVE PERCENTAGE Rk. Name, School Thatcher Demko, BC Clay Witt, NU Casey DeSmith, UNH Jon Gillies, PC Sean Maguire, BU Kevin Boyle, UML Matt O'Connor, BU 	CI. So. Jr. Sr. So. Sr. Jr. Jr. Sr. Sr. Jr. Jr. Jr. Jr. Jr. Jr. Jr. Jr. Jr.	666: 2758: 3660: 635: 1545: 2116: 1357: 918: 1264: 1465: Sav 2 8 17 7 7	56 10 12 11 50 36 53 38 39 07 es 71 62 31 79 58 31 47	15 102 136 26 65 93 61 42 58 69 GA 9 GA 9 15 65 136 102 61 63 69	1.35 2.22 2.23 2.46 2.52 2.64 2.70 2.74 2.75 2.83 Save% .948 .930 .927 .926 .926 .921 .915	Rk. 1. 2. 3. 4. 5. 7. 8. SHI Rk. 1. 2. 3.	Name, School Casey DeSmith, UNH Jon Gillies, PC Clay Witt, NU Brody Hoffman, UVM Sean Maguire, BU Steve Mastalerz, UMA Kevin Boyle, UML Thatcher Demko, BC Brian Billett, BC Matt O'Connor, BU UTOUTS Name, School Casey DeSmith, UNH Jon Gillies, PC Clay Witt, NU Steve Mastalerz, UMA Thatcher Demko, BC Sean Maguire, BU Brody Hoffman, UVM	Sr. Jr. Sr. Jr. Sr. Jr. So. Sr. Jr. So. Sr. Jr. Jr. Jr. Jr. Jr. Jr. Jr. Jr. Jr. J		52 46 30 37 24 42 27 11 16 62 62 46 30 42 11 24 37	31-23 24-14 13-9 12-18 11-12 11-25 10-11 9-1 9-5	-7 -7 -2 -6 -0 -3 -4 -1 -2 -5 50 7 6 3 3 2 2 2 2
 Thatcher Demko, BC Jon Gillies, PC Casey DeSmith, UNH Mike Santaguida, UVM Clay Witt, NU Brody Hoffman, UVM Sean Maguire, BU Brian Billett, BC Rasmus Tirronen, MC Matt O'Connor, BU SAVE PERCENTAGE Rk. Name, School Thatcher Demko, BC Clay Witt, NU Casey DeSmith, UNH Jon Gillies, PC Sean Maguire, BU Kevin Boyle, UML Matt O'Connor, BU Brody Hoffman, UVM 	CI. So. Jr. Sr. So. Sr. Jr. Sr. Sr. Jr. Jr. Jr. Jr. Jr. Jr. Jr. Jr. Jr. J	\$\begin{align*} 666: 2758: 3660: 635: 1545: 2116: 1357: 918: 1264: 1465: \$\begin{align*} \$\begin{align*} 5 av \\ 7 \\ 7 \\ 9 \\ 9 \end{align*}	56 10 12 11 50 36 53 38 39 07 es 	15 102 136 26 65 93 61 42 58 69 65 15 65 136 102 61 63 69 93	1.35 2.22 2.23 2.46 2.52 2.64 2.70 2.74 2.75 2.83 Save% .948 .930 .927 .926 .926 .921 .915	Rk. 1. 2. 3. 4. 5. 7. 8. SHI Rk. 1. 2. 3.	Name, School Casey DeSmith, UNH Jon Gillies, PC Clay Witt, NU Brody Hoffman, UVM Sean Maguire, BU Steve Mastalerz, UMA Kevin Boyle, UML Thatcher Demko, BC Brian Billett, BC Matt O'Connor, BU UTOUTS Name, School Casey DeSmith, UNH Jon Gillies, PC Clay Witt, NU Steve Mastalerz, UMA Thatcher Demko, BC Sean Maguire, BU Brody Hoffman, UVM Mike Santaguida, UVM	Sr. Jr. Sr. Jr. Sr. Jr. Sr. Jr. So. Sr. Jr. Sr. Jr. Jr. So. Sr. Jr. Sr. Sr. Sr. So. Jr. Sr. So. Sr. So.		52 46 30 37 24 42 27 11 16 62 62 46 30 42 11 24 37 11	31-23 24-14 13-9 12-18 11-12 11-25 10-11 9-1 9-5	-7 -7 -2 -6 -0 -3 -4 -1 -2 -5 -6 3 3 2 2 2 2 1
 Thatcher Demko, BC Jon Gillies, PC Casey DeSmith, UNH Mike Santaguida, UVM Clay Witt, NU Brody Hoffman, UVM Sean Maguire, BU Brian Billett, BC Rasmus Tirronen, MC Matt O'Connor, BU SAVE PERCENTAGE Rk. Name, School Thatcher Demko, BC Clay Witt, NU Casey DeSmith, UNH Jon Gillies, PC Sean Maguire, BU Kevin Boyle, UML Matt O'Connor, BU 	CI. So. Jr. Sr. So. Sr. Jr. Jr. Sr. Sr. Jr. Jr. Jr. Jr. Jr. Jr. Jr. Jr. Jr.	666: 2758: 3660: 635: 1545: 2116: 1357: 918: 1264: 1465: Sav 7 7 9 4	56 10 12 11 50 36 53 38 39 07 es 71 62 31 79 58 31 47	15 102 136 26 65 93 61 42 58 69 GA 9 GA 9 15 65 136 102 61 63 69	1.35 2.22 2.23 2.46 2.52 2.64 2.70 2.74 2.75 2.83 Save% .948 .930 .927 .926 .926 .921 .915	Rk. 1. 2. 3. 4. 5. 7. 8. SHI Rk. 1. 2. 3.	Name, School Casey DeSmith, UNH Jon Gillies, PC Clay Witt, NU Brody Hoffman, UVM Sean Maguire, BU Steve Mastalerz, UMA Kevin Boyle, UML Thatcher Demko, BC Brian Billett, BC Matt O'Connor, BU UTOUTS Name, School Casey DeSmith, UNH Jon Gillies, PC Clay Witt, NU Steve Mastalerz, UMA Thatcher Demko, BC Sean Maguire, BU Brody Hoffman, UVM	Sr. Jr. Sr. Jr. Sr. Jr. So. Sr. Jr. So. Sr. Jr. Jr. Jr. Jr. Jr. Jr. Jr. Jr. Jr. J		52 46 30 37 24 42 27 11 16 62 62 46 30 42 11 24 37	31-23 24-14 13-9 12-18 11-12 11-25 10-11 9-1 9-5	-7 -7 -2 -6 -0 -3 -4 -1 -2 -5 50 7 6 3 3 2 2 2 2

2014-15 HOCKEY EAST MEN'S COMPOSITE SCHEDULE

ALL TIMES 7 P.M. AND EST UNLESS OTHERWISE NOTED | *LEAGUE GAME

Saturday, October 4

New Brunswick at Boston College (Ex) St. Thomas at Boston University (Ex) – 4 p.m. Dalhousie at Massachusetts (Ex) St. Francis Xavier at New Hampshire (Ex) - 4 p.m.

Sunday, October 5

New Brunswick at Maine (Ex) - 4:00 p.m. Acadia at Northeastern (Ex) - 3:00 p.m. Waterloo at Notre Dame (Ex) - 5:05 p.m. Royal Military College vs. Vermont (Ex) – 4:00 p.m. St. Thomas at UMass Lowell (Ex) - 4:00 p.m. Dalhousie at UConn (Ex) – 2:00 p.m. St. Francis Xavier at Merrimack (Ex) – 3:00 p.m.

Friday, October 10

Boston College at UMass Lowell*
Boston University at Massachusetts*
UConn at Penn State
Merrimack at Holy Cross
Providence at Ohio State – 7:05 p.m.
Maine at Alaska-Anchorage
Ice Breaker Tournament
Minnesota-Duluth at Minnesota – 2:05 p.m.
Rensselaer at Notre Dame - 7:35 p.m.

Saturday, October 11

Vermont at Northeastern *
Holy Cross at Merrimack
UConn at Penn State – 3:00 p.m.
New Hampshire at Union – 7:30 p.m.
Providence at Ohio State – 7:05 p.m.
Maine vs. Alaska-Fairbanks (at Anchorage)

Sunday, October 12

Icebreaker Tournament Notre Dame vs. Minnesota/UMD – 3:35 p.m. RPI vs. Minnesota/UMD – 12:05

Thursday, October 16

U.S. National Under-18 Team at Providence (Exh)

Friday, October 17

Boston College at RIT Union at Maine – 7:30 p.m. Quinnipiac at UMass Lowell – 7:15 p.m. Lake Superior State at Notre Dame – 7:35 p.m. Massachusetts at Michigan State New Hampshire at Michigan Northeastern at Colgate Clarkson at Vermont – 7:05 p.m.

Saturday, October 18

UConn at Merrimack *
Union at Maine
Lake Superior State at Notre Dame – 6:05 p.m.
U.S. National Under-18 Team at Boston University (Exh)

Massachusetts at Michigan State UMass Lowell at Quinnipiac New Hampshire at Michigan Northeastern at Colgate Vermont at Clarkson

Tuesday, October 21

UConn at Quinnipiac (Webster Bank, Bridgeport)

Friday, October 24

Massachusetts at Northeastern *
Colorado College at Boston College – 7:30 p.m.
Michigan State at Boston University
Alaska-Anchorage at Maine
Michigan at UMass Lowell
Niagara at Notre Dame - 7:35 p.m.
Merrimack at Mercyhurst

Providence at North Dakota – 8:37 p.m.

Saturday, October 25

Massachusetts at Boston College * UConn at Vermont * - 7:05 p.m. Michigan at Boston University Alaska-Anchorage at Maine Michigan State at UMass Lowell Colorado College at New Hampshire Niagara at Notre Dame - 7:05 p.m. Merrimack at Mercyhurst Providence at North Dakota – 8:07 p.m.

Friday, October 31

Massachusetts at Maine *
UMass Lowell at New Hampshire * - 7:30 p.m.
Vermont at Notre Dame * - 8:05 p.m.
Boston University at Providence *
Boston College at Denver
Liberty Hockey Invitational (Trenton, New Jersey)
UConn vs. Merrimack (Trenton, N.J.) – 4:30 p.m.

Saturday, November 1

Providence at Boston University * - 7:05 p.m. Massachusetts at Maine * - 7:05 p.m. New Hampshire at UMass Lowell *- 7:05 p.m. Vermont at Notre Dame * - 7:05 p.m. Boston College at Denver Northeastern at Quinnipiac

Sunday, November 2

Northeastern at Quinnipiac - 5:00 p.m. Liberty Hockey Invitational (Prudential Center) Princeton/Yale vs. Merrimack – TBD UConn vs. Princeton/ Yale - TBD

Wednesday, November 5

Boston College at UConn (XL Center) *

Friday, November 7

Boston University at Boston College * - 8 p.m. Northeastern at UMass Lowell * - 7:15 p.m. Merrimack at Providence* Maine at Vermont * - 7:05 p.m. Michigan State at New Hampshire – 7:30 p.m. Notre Dame at Minnesota American International at Massachusetts

Saturday, November 8

UConn at Boston University *
UMass Lowell at Northeastern *
Providence at Merrimack *
Maine at Vermont * - 7:05 p.m.
Michigan State at New Hampshire

Sunday, November 9

Notre Dame at Minnesota

Tuesday, November 11

Harvard at Boston College

Friday, November 14

Boston University at Maine * - 7:30 p.m. Notre Dame at Merrimack * Northeastern at New Hampshire * - 7:30 p.m. Vermont at Providence * Sacred Heart at UConn (The Taft School) – 7:05 p.m. Penn State at UMass Lowell – 7:15 p.m. Boston College at Michigan State

Saturday, November 15

Notre Dame at Merrimack * New Hampshire at Northeastern * Vermont at Providence * Penn State at UMass Lowell Tuesday, November 18

Rensselaer at UConn

Thursday, November 20

UMass Lowell at Notre Dame * - 7:35 pm

Friday, November 21

Maine at Boston University * - 7:30 p.m. Boston College at Massachusetts* Vermont at UConn * Northeastern at Merrimack * Providence at New Hampshire * - 7:30 p.m. UMass Lowell at Notre Dame * - 7:35 pm

Saturday, November 22

Maine at Boston College *
Boston University at UConn *
Vermont at Massachusetts * - 7:05 p.m.
Providence at New Hampshire *
Merrimack at Northeastern *

Tuesday, November 25

Massachusetts at Vermont * - 7:05 p.m. Harvard at Boston University Rensselaer at New Hampshire - 7:30 p.m. Army at Providence

Friday, November 28

Vermont at Maine
Minnesota at Boston College – 6 p.m.
Colgate at Boston University
Clarkson at Merrimack – 4:00 p.m.
Massachusetts at Quinnipiac
Shillelagh Tournament at Notre Dame
Ohio State at Western Michigan – 4:05 p.m.
Union at Notre Dame - 7:35 p.m.

Saturday, November 29

Boston College at Providence *
Colgate at Boston University – 4 p.m.
Vermont at Maine
Quinnipiac at Massachusetts
Harvard at UMass Lowell – 4:00 p.m.
Clarkson at Merrimack – 4:00 p.m.
Minnesota at Northeastern
UConn at Brown – 4:00 p.m.
Shillelagh Tournament at Notre Dame
Ohio State/Western Michigan vs. Union – 4:05 p.m.
Notre Dame vs. OSU/Western Michigan – 7:35 p.m.

Sunday, November 30

Boston University at Dartmouth – 4:00 p.m.

Wednesday, December 3

Providence at Northeastern * UConn at UMass Lowell *

Friday, December 5

Boston University at Merrimack * Notre Dame at Massachusetts * Boston College at New Hampshire * - 8 p.m.

Saturday, December 6

New Hampshire at Boston College *
Notre Dame at Massachusetts *
Maine at UMass Lowell * - 8:00 p.m.
Merrimack at Boston University *
Northeastern at Providence * - 4:00 p.m.

Tuesday, December 9

Colgate at Providence

Friday, December 12

Maine vs. New Hampshire (Verizon Wireless Arena)

Merrimack • Univ. of New Hampshire • Northeastern • Notre Dame • Providence • Univ. of Vermont

St. Lawrence at Vermont - 7:05 p.m.

Saturday, December 13

Michigan at Boston College New Hampshire vs. Maine (Cumberland County Civic Center) Boston University at Rensselaer Vermont at St. Lawrence

Tuesday, December 16

Northeastern at Massachusetts

Friday, December 19

U.S. National Junior Team at Boston University (Walter Brown Arena) – 7:30 p.m.

Saturday, December 27

Frozen Holiday Classic (Webster Bank Arena) UMass Lowell vs. Sacred Heart – 4:00 p.m. UConn vs. Union – 7:30 p.m.

Sunday, December 28

Catamount Cup at Vermont
Providence vs. Massachusetts - 4:00 p.m.
Vermont vs. Air Force - 7:05 p.m.
Frozen Holiday Classic (Webster Bank Arena)
UMass Lowell vs. Union/UConn – Time TBD
UConn vs. Sacred Heart/UMass Lowell - Time TBD
Florida College Classic (Germain Arena)
Notre Dame vs. Miami – 4:00 p.m.

Monday, December 29

Catamount Cup at Vermont
Massachusetts vs. Air Force - 4:00 p.m.
Vermont vs. Providence - 7:05 p.m.
Florida College Classic (Germain Arena)
Third Place Game - 4:05 p.m.
Championship Game - 7:35 p.m.

Tuesday, December 30

New Hampshire at Nebraska Omaha

Wednesday, December 31

New Hampshire at Nebraska Omaha

Friday, January 2

Canisius at Maine
UConn at Massachusetts *
St. Lawrence at Northeastern
Mariucci Classic (at Minnesota)
UMass Lowell vs. RIT – 5:00 p.m.
Merrimack vs. Minnesota – 8:00 p.m.
Ledyard Classic (at Dartmouth)
Boston College vs. Brown – 4 p.m.

Saturday, January 3

Canisius at Maine
Union at Boston University
St. Lawrence at Northeastern
Colorado College at Providence
Vermont at Yale
Mariucci Classic (Mariucci Arena)
UMass Lowell vs. Merrimack/Minnesota – TBD
Merrimack vs. UMass Lowell/RIT – TBD
Ledyard Classic (at Dartmouth)
Boston College vs. Dartmouth

Sunday, January 4

Colorado College at Providence – 4:00 p.m.

Tuesday, January 6

Colorado College at UConn (Webster Bank Arena) Yale at Northeastern

Friday, January 9

Maine at Massachusetts Boston College at Northeastern * Dartmouth at New Hampshire - 7:30 p.m. Boston University at Wisconsin UConn at Army Notre Dame at Western Michigan Providence at Brown

Saturday, January 10

Northeastern at Boston College * - 4 p.m. UMass Lowell at UConn * - 4 p.m. Maine at Massachusetts Western Michigan at Notre Dame – 6:05 p.m. Brown at Providence Boston University at Wisconsin

Sunday, January 11

Vermont at Dartmouth - 4:00 p.m.

Friday, January 16

Boston College at Boston University * UMass Lowell at Maine * New Hampshire at Massachusetts * UConn at Notre Dame * - 7:35 p.m. Northeastern at Vermont * - 7:05 p.m. Quinnipiac at Merrimack

Saturday, January 17

Massachusetts at New Hampshire * - 6:30 p.m. Northeastern at Vermont - 7:05 p.m. Merrimack at Quinnipiac – 4:00 p.m.

Sunday, January 18

UMass Lowell at Boston University * - 2 p.m. Notre Dame at UConn * (Webster Bank Arena) - 2:05 p.m. Boston College at Maine * - 3 p.m.

Wednesday, January 21

Merrimack at Boston College *

Friday, January 23

New Hampshire at Maine *
Providence at UMass Lowell *
Massachusetts at Merrimack *
Notre Dame at Northeastern *
Boston University at Vermont *

Saturday, January 24

UConn at Boston College *
Merrimack at Massachusetts *
Maine at New Hampshire *
Notre Dame at Northeastern *
UMass Lowell at Providence *
Boston University at Vermont *

Tuesday, January 27

Merrimack at UConn *

Friday, January 30

Providence at Boston College * - 7:30 p.m. Massachusetts at Boston University * UConn at Maine * UMass Lowell at Merrimack * New Hampshire at Notre Dame * - 7:35 p.m.

Saturday, January 31

Merrimack at UMass Lowell *
New Hampshire at Notre Dame * - 6:35 p.m.
Penn State vs. Vermont (Wells Fargo Center) – 1:00 p.m.

Sunday, February 1

Maine at UConn * – 2:00 p.m.

Monday, February 2 Beanpot (TD Garden)

Boston University vs. Harvard – 5:00 p.m. Boston College vs. Northeastern - 8:00 p.m.

Wednesday, February 4

Providence at UConn

Friday, February 6

Notre Dame at Maine * - 7:05 p.m. Northeastern at Massachusetts * Boston College at Merrimack * Boston University at UMass Lowell * - 7:15 p.m. New Hampshire at Vermont * - 7:05 p.m.

Saturday, February 7

Notre Dame at Maine * - 7:05 p.m. UMass Lowell at Massachusetts * UConn at Providence * New Hampshire at Vermont * - 7:05 p.m.

Monday, February 9 Beanpot (TD Garden)

Consolation Game – 4:30 p.m. Championship Game – 7:30 p.m.

Friday, February 13

Vermont at Boston College * - 7:30 p.m. New Hampshire at Boston University * UMass Lowell at Massachusetts Maine at Merrimack * UConn at Northeastern * Providence at Notre Dame * - 7:35 p.m.

Saturday, February 14

Vermont at Boston College *
Northeastern at UConn * - 3:15 p.m.
Massachusetts at UMass Lowell *
Maine at Merrimack *
Boston University at New Hampshire *
Providence at Notre Dame * - 8:05 p.m.

Friday, February 20

UMass Lowell at Boston College * - 7:30 p.m. Notre Dame at Boston University * New Hampshire at UConn * Northeastern at Maine * - 7:30 p.m. Massachusetts at Providence * Merrimack at Vermont *

Saturday, February 21

Notre Dame at Boston University * Northeastern at Maine * Providence at Massachusetts * UConn at New Hampshire * Merrimack at Vermont *

Friday, February 27

Massachusetts at UConn *
Vermont at UMass Lowell * - 7:15 p.m.
Merrimack at New Hampshire *
Northeastern at Boston University *
Boston College at Notre Dame * - 7:35 p.m.
Maine at Providence *

Saturday, February 28

Boston University at Northeastern *
Vermont at UMass Lowell *
Merrimack at New Hampshire *
Boston College at Notre Dame * - 6:05 p.m.
Maine at Providence *

March 6-8

Hockey East First Round (Best of three at campus sites)

March 13-15

Hockey East Quarterfinals (Best of three series at campus sites)

March 20-21

Hockey East Semifinals & Final at TD Garden

HOCKEY EAST BY THE NUMBERS

- Hockey East teams have won 12 National Championships, eight during the league's 30-year history. In those 30 years, Hockey East has sent 96 teams to the NCAA Tournament and 39 Teams to the Frozen Four.
- In the last nine years, the league has sent 33 teams to the NCAA Tournament, 11 to the Frozen Four, and six to the championship game, where four won the title. In total, 91 HEA teams have reached the NCAA Tournament, with 38 advancing to the Frozen Four.
- 9 players from Hockey East have been named Most Outstanding Player at the Frozen Four. 59 conference skaters have been named to the NCAA All-Frozen Four Team.
- Hockey East boasts eight Hobey Baker Award winners, 70 Top-10 Finalists and 12 "Hat Trick" finalists (including nine over just the last six seasons.)
- 39 Hockey East alumni have represented Team USA on the U.S. Olympic Mens lce Hockey Team in eight Olympic Winter Games. 11 of those 39 have captured a silver medal.
- 20 alumni of Hockey East schools are now college head coaches, and 34 others are assistants at the men's Division-I level.
- 578 Hockey East players have been selected in the NHL Entry Draft, including 37 in the first round.
- 48 Hockey East alums played regularly in the NHL during the 2013-2014 season, including five starting goalies.
- 34 league alumni have been members of Stanley Cup winning teams, and two have won the Conn Smythe Trophy as playoff MVP. Most recently, Jonathan Quick (Massachusetts '07) won his second Stanley Cup in 2014 with the Los Angeles Kings.